Reavis Invitational Champions SWSC Champions 16th in IHSA State



2018 SEASON SUMMARY

2018 Sandburg Cross Country Team—

I would like to thank you all for such an amazing journey in 2018. Graduating a national champion and several great leaders is a challenge to a program. But we embraced the challenge of taking over the lead of a program with high standards and expectations. Yes, the final image of the 2017 cross country season was a Sandburg runner breaking the finish line as a National Champion...a finish line being held by a Sandburg National Champion. That's high expectations. And we took them on with our hearts and souls.

While we didn't achieve our lofty goals this season, we were always in this pursuit for a reason: we were in the process of *becoming*. I do not merely say this because we fell a little short this season. This is a direct quote from our state championship season summary: "As much as we achieved this year this season has been about *becoming*, not about *achieving*. The achievement is what you've decided to become as a person. The process of the season was the process of becoming." Sounds familiar? It's because I say it every year, no matter the outcome. And the people who have "become" and continue to "become" is impressive. You are caring, decent, passionate, hard working, determined people. You are powerful.

Of course, our state meet performance left us with a bad feeling. But this is part of the risk of trying. When you are courageous, you will get hurt at various times. That's the nature of courage. That's part of why we do this—it is the uncertainty that makes it appealing and worth pursuing. And this is where your love comes in. Only when pain exceeds purpose is it not worth pursing anymore. But when you love something or someone, your purpose always exceeds the pain. And this is my hope for us: to continue to invest...even though we will get hurt again. To continue to believe...if though there will be doubts. To continue to bring our love to our teammates and the Sandburg Cross Country Program...because our purpose is far greater than any pain. These are values to bring to our lives that go far beyond running and racing; these are values far beyond winning trophies. So as we put to rest the 2018 season, we do so with the knowledge that we will rise again.

Thank you for an amazing journey.

Coach O'Malley

2018 Season Highlights:

Varsity:

Reavis Invitational Champions SWSC Champions 16th Place in State

Sophomore:

Andrew Invite Champions

Reavis Inv. Sophomore Champions

SWSC Champions

RUNNER OF THE WEEK AWARDS

REAVIS: Ahmed Alhayek, Indy Hauter, Jonathon Slack

PEORIA NOTRE DAME: Jackson Fornek, Sam Rodriguez, Ben Walter

ST. CHARLES INV/PEORIA: Sean Marquardt, Ben Giblin, Ismail Tineh, Connor Devlin, Matt

Sak, Jeffrey Spaargaren

SWSC: Will Giblin, Ian McGrath, Alex Miller, TJ Cosler, Brock Rice, Cameron Weigel,

Jonathon Vales, Ahmed Alhayek

IHSA Regional: Griffin Lehnhardt, Tommey Sieczkowski

SEASON AWARDS

Most Improved: Ahmed Alhayek, Jeffrey Spaargaren

MVP: Ben Giblin, Will Giblin

F/S MVP: Ismail Tineh, Griffin Lehnhardt

Newcomer of the Year: Sean Marquardt

"Out Team" Award: Matt Sak

"Big Kid" Award: TJ Cosler

F/S ALL-CONFERENCE: Ismail Tineh (SWSC Champion), Griffin Lehnhardt, Ahmed

Alhayek, Tommy Sieczkowski, Sean Marguardt

VARSITY ALL-CONFERENCE: Ben Giblin, Will Giblin, Nico Calderon, Sam Rodriguez,

ALL-REGIONAL: Ismail Tineh ALL-SECTIONAL: Dylan Jacobs (1st)

Sub 15:30 Club—Sandburg All Time Detweiller Park Performances


3u0 13.30 Club-	-samuoung A	ii Time Detweiner
 Lukas Verzbicas 	13:53.6	2010 state meet
2. Tom Graves	13:56.6	1977 state meet
3. Dylan Jacobs	13:57.5	2017 PCI
4. Sean Torpy	14:24	2015 state meet
5. Bob Hicks	14:30	1976 state meet
6. Zach Dahleen	14:33	2008 state meet
7. Max Lehnhardt	14:37	2015 state meet
8. Chris Torpy	14:41	2015 state meet
9. Kevin Adamowski	14:43.4	2006 state meet
10.Tom Brennan	14:45	2015 PCI
11. Justin Smith	14:46	2005 state meet
12. Martin Skucas	14:47	2015 PCI
13. Andy Homoly	14:48	1987 state meet
14. Pat McMahon	14:50	2012 PND
15. Dan Hahn	14:50	1982 state meet
16.Ben Giblin	14:50 14:50	2018 PCI
17. Mike Marbach	14:51	2016 PCI 2007 PND
18.Tim Close	14:51	
19. Brandon Lukas		1973 state meet
20.Tom Sideras	14:53	2015 state meet
•	14:54.0	2006 state meet
21. Jeremy Borling	14:55	1997 state meet
22. Greg Burzinski	14:55.5	2014 state meet
23. Brian Glaza	14:57	2003 state meet
24. Robbie Sieczkowski	14:59.1	2017 state meet
25. Mitch Rees	15:00	2010 state meet
26. Steve Kaye	15:02	1981 state meet
27. Will Giblin	15:04	2018 PCI
28. Brad LaRocque	15:05	2005 state meet
29. Tim Kelly	15:05	2001 PND
30. Chris Hogan	15:05	2012 state meet
31.Dan Hahn	15:06	1981 state meet
32. Mike Choffin	15:06	1977 state meet
33. Sam Rodriguez	15:06	2018 PCI
34. Nico Calderon	15:08	2018 PCI
35. George Close	15:10	1981 state meet
36. Dave Laird	15:12	2000 state meet
37. Bob Patchak	15:12	1997 state meet
38. Nico Calderon	15:13	2017 state meet
39. Mike Keane	15:13	1977 state meet
40. Pat Letz	15:14	2012 PCI
41.Derek Hevel	15:15	2010 PND
42.Will Becker	15:16	2013 state meet
43.Jeff Parker	15:16	1980 state meet
44. Ismail Tineh	15:18	2018 state meet
45. Elliot Hevel	15:19	2008 PND
46. Kyle Meyer	15:19	2009 PND
47. Sam Rodriguez	15:23	2017 PCI
48. Mike Tortorelli	15:24	2009 PND
49. Robbie Siezckowski	15:24.5	2016 state meet
50. Matt Swiatkowski	15:25	2001 PND
51.Xander Furmanek	15:26	2017 PCI
52.Jimmy Panozzo	15:27	2011 state meet
53. Mike Von Borstel	15:28	2011 state meet
54.Ben Walter	15:29	2018 PCI
		•

F/S Best Performances—Detweiller Park

Sub 16:30 Club

- Lukas Verzbicas (So.)—14:07 (2009 state)
- Tom Graves (So.)—14:18 (1975 state meet)
- Dylan Jacobs (So.)—14:36 (2015 PND)
- Martin Skucas (So.)-15:04 (2014 state meet)
- Sean Torpy (So.)—15:06 (2013 PCI)
- Tom Brennan (So.)—15:12 (2013 State)
- 7. Kevin Adamowski(So.)—15:12 (2004 PND)
- Ismail Tineh (So.)—15:18 (2018 PCI)
- Pat McMahon (So.)—15:22 (2010 PCI)
- 10. Sam Rodriguez (So.)—15:23 (2017 PCI)
- Pat McMahon (So.)—15:24 (2010 state)
- 12. Chris Torpy (So.)—15:26 (2013 state)
- Kyle Meyer (So.)—15:30 (2007 PND)
- 14. Kevin Adamowski (Fr)—15:34 (2003 state)
- 15. Dan Laskero (So.)—15:35 (2013 PCI)
- 16. Nico Calderon (So.)—15:36 (2016 state)
- 17. Ben Giblin (So.)—15:36 (2017 state)
- 18. Max Lehnhardt (So.)-15:37 (2013 PCI)
- 19. Brad LaRocque (Fr.)-15:37 (2003 state)
- 20. Will Giblin (So.)—15:38 (2017 state)
- 21. Giffin Lehnhardt (So)-15:39 (2018 PCI)
- 22. Mark Gentile (So.)—15:41 (2000 PND)
- 23. Tom Brennan (Fr.)—15:41 (2012 state)
- 24. Jeremy Borling(So.)—15:43 (1995 state)
- 25. Bob Patchak(So.)—15:43 (1996 state meet)
- 26. Brad LaRocque(So.)—15:52.0 (2004 state)
- 27. Kevin Adamowski (So.)—15:52.0 (2004) 28. Mike Tortorelli (So.)—15:52 92008 PND)
- 29. Brad LaRocque (So.)—15:53.0 (2004 PND)
- 30. Sam Rodriguez (Fr.)—15:53 (2016 state)
- 31. Kevin O'Flaherty (So.)—15:54 (2009 PND)
- 32. Pat McMahon (Fr.)—15:56 (2009 state)
- 33. Nick LaPorta (So.)—15:56 (1998 state)
- 34. Mike Tortorelli (So.)—15:57 (2008 state)
- 35. Mike Marbach (So.)—15:58 (2005 state)
- 36. Justin Smith (So.)—16:00 (2004 PND)
- 37. Matt Swiatkowski (So.)—16:01 (1999 state)
- 38. Rudy Kovachevich(So.)—16:03 (1995 state)
- 39. Dylan Jacobs (Fr)-16:04 (2014 PND)

- 40. Mitch Rees (So.)—16:04 (2009 state meet)
- 41. Kevin Adamowski (Fr)—16:04 (2003 PND)
- Zach Dahleen (So)—16:04 (2006 PND)
- 43. Justin Smith (So.)—16:04.7 (2004 state)
- Sean Torpy (Fr.)—16:05 (2012 PND)
- Martin Skucas (Fr.)—16:06 (2013 PND)
- Mike O'Malley (So.)—16:08 (1996 state)
- Dan Hahn(So.)—16:08 (1980 state meet)
- Brandon Lukas (So.)—16:09 (2013 PND)
- 49. Mike O'Malley (So.)—16:09 (1996 PND)
- Bob Patchak (So.)—16:10 (1996 PND) 50.
- Myles Scott-Sirn (Fr.)—16:10 (2004 PND)
- Tim Kelly(So.)—16:10 (2000 PND)
- Dan Hankosky (So.)—16:11 (2000 state) 53.
- Jimmy Panozzo (So.)—16:11 (2009 PND)
- Matt Swiatkowski—16:13 (1999 PND)
- Mark Gentile (So.)—16:13 (2000 state)
- Mike Young (So.)—16:14 (2004 PND) 57.
- David Laird (Fr.)—16:14 (1997 PND)
- Greg Burzinski (So.)—16:15 (2012 PND)
- Brad LaRocque (Fr.)—16:16 (2003 PND)
- Kyle McNicholas (So.)—16:20 (2006 PND)
- Dan Hankosky (So.)—16:20 (2000 PND)
- 63. Nick LaPorta (Fr.)—16:21 (1997 PND)
- 64. Adam Gleisner (So)—16:22 (2011 PND)
- Chuck Archer (So.)—16:22 (2004 PND)
- 66. Myles Scott-Stim (Fr.)—16:23.0 (2004state) 67. Kevin Czerwiec(So.)—16:24 (1994 state)
- 68. Derek Hevel (So.)—16:24 (2009.state alt.
- 69. Paul Sieczkowski (So.)—16:25 (2013 PND)
- 70. Anthony Girton (Fr.)—16:25 (2003 state)
- 71. David Gleisner (So.)—16:26 (2013 time trial PCI)
- 72. Aaron Graves (So.)—16:26 (2010 PND)
- 73. Ethan Dee (So.)—16:29 (2010 PND)
- 74. Pat Letz (So.)—16:29 (2010 PND)
- 75. Jason Pochopien (So.)—16:29 (1996 PND)



Top 15 Fastest F/S Runners (Detweiller Park):

- 1. Lukas Verzbicas (So.)—14:07 (2009 state meet)
 - 2. Tom Graves (So.)—14:18 (1975 state meet)
 - 3. Dylan Jacobs—14:36 (2015 PND)
- 4. Martin Skucas (So.)—15:04 (2014 state meet)
 - 5. Sean Torpy (So.)—15:06 (2013 PCI)
- 6. Tom Brennan (So.)—15:12 (2013 state meet)
- 7. Kevin Adamowski (So.)—15:12 (2004 PND)
- 8. Ismail Tineh (So.)—15:18 (2018 State meet)
 - 9. Pat McMahon (So.)—15:22 (2010 PND)
 - 10. Sam Rodriguez (So.)—15:23 (2017 PCI)
 - 11. Chris Torpy (So.)—15:26 (2013 state meet)
 - 12. Kyle Meyer (So.)—15:30 (2007 PND)
 - 13. Dan Laskero (So.)—15:35 (2013 PCI)
- 14. Nico Calderon (So.)—15:36 (2016 state meet) 15. Ben Giblin—15:36 (2017 state meet)

Sandburg State Meet History

1958:					
Reed Williams	16 th	·	1981—4 th (248 point	s)	
			Steve Kaye	24 th	15:02
1967			Dan Hahn	31 st	15:06
Bill Reeves			George Close	38 th	15:10
			Mike Murphy	120^{th}	15:45
1970			Jeff Curtis	137^{th}	15:49
David Gavin	42 nd		Matt Close	177 th	16:08
			John Sengel	195 th	16:23
1971			Composite five runn	er time	: 76:52
David Gavin	60 th		-		
		•	1982		
1975			Dan Hahn	13 th	14:50
Tom Graves	3^{rd}	14:18			
Bob Hicks	13 th	14:38	1986		
			Andy Homoly	22^{nd}	14:54
1976—12th Place (35	~	(s)			
Tom Graves	1^{st}	14:08.8	1987		
Bob Hicks	12 th	14:30	Andy Homoly	13 th	14:48
Mike Choffin	134 th	NT			
Mike Keane	139 th	NT	1990		
Tom Smith	151 st	NT	Mike Sommer	70 th	15:52
Dale Michalak	158 th	NT			
Jim Sunta	209 th	NT	1991		
,			Mike Sommer	DNR	
1977—8th Place (286		· ·			
Tom Graves	1 st	13:56.6*	1992		•
Mike Choffin	47 th	15:06	Brian Breen	56 th	15:42
Mike Keane	58 th	15:13	•		
Tom Smith		15:42	1994—11 th place (30	4 point	s)
Jim Hahn	139 th	15:46	Aaron Borling	22^{nd}	15:33
Roy Hahn	156 th	NT	Jason Kut	78 th	16:12
Jim Sunta	183 rd	NT	Jeff Boele	92^{nd}	16:17
Composite five runn	er time	e: 75:43	Kevin Czerwiec	102 nd	16:24
1980—21 st (487 poin	•		Jesse Torres	141 st	16:42
Jeff Parker	62 nd	15:16	Steve Rains	165 th	16:55
George Close	133 rd	15:44	Jim O'Malley	187 th	17:10
Steve Kaye	141 st	15:51	Composite five runn	ıer time	: 82:27
Jeff Curtis	145 th	15:56			
Bob Hahn	157 th	16:03			
Dan Hahn	170 th	16:08			
Gary Griesbach	173 rd	16:09			
Composite five runn	er time	e: 78:50			

1995—11th place (3	38 point	ts)	2000—23 rd place (4	12 point	s)
Jason Kut	64 th	15:33	Dave Laird	42 nd	15:12
Jeremy Borling	76 th	15:43	Ken Kehl	125 th	15:57
Jeff Boele `	79 th	15:45	Dan Hankosky	153 rd	16:11
Rudy Kovachevich	122 nd	16:03	Mark Gentile	159 th	16:13
Mike LaMorte	128 th	16:06	Jim Wojcik	176 th	16:27
Kevin Czerwiec	138 th	16:12	Tim Kelly	188 th	16:37
Jesse Torres	157 th	16:18	Dan Weakley	198th	16:46
Composite five run	ner time	e: 79:10	Composite five run	ner time	
1996—13 th place (3	43 point	ts)	2001—16 th place (39	92 point	s)
Jeremy Borling	49 th	15:27	Jim Wojcik	56 th	15:31
Kevin Czerwiec	62 nd	15:36	Tim Kelly	60 th	15:32
Bob Patchak	71 st	15:43	Matt Swiatkowski	73 rd	15:41
Mike O'Malley	132 nd	16:08	Kevin O'Malley	178 th	16:21
Eric Boele	143 rd	16:12	Dan Hankosky	182 nd	16:22
Rudy Kovachevich	158 th	16:20	Pat Crowe	246 th	17:12
Mike McCarty	173 rd	16:32	Colin Nolan	260 th	17:53
Composite five-run	ner tim		Composite five run		
1997	•		2002		
Jeremy Borling	18^{th}	14:55	Tim Kelly	35 th	15:16
Bob Patchak	37 th	15:12			10.10
			2003—16 th place (4)	13 point	·s)
1998-15th place (4	27 point	ts)	Brian Glaza	23 rd	14:57
Bob Patchak	79 th	15:38	Kevin Adamowski	90^{th}	15:34
Jason Pochopien	96 th	15:45	Brad LaRocque	100 th	15:37
Nick LaPorta	124 th	15:56	Rob Murphy	152 nd	15:57
Dave Laird	135 th	16:00	Colin Nolan	182 nd	16:08
Mike O'Malley	146 th	16:07	Anthony Girton	210^{th}	16:25
Derek Breube	188 th	16:28	Jake Gerdes	_	16:39
Ken Kehl	227^{th}	17:36	Composite five run		
Composite five run	ner tim	e: 79:26	-		
1999—15 th place (4	12 poin	ts)	2004—19 th place (4	82 point	s)
Dave Laird	56 th	15:31	Brad LaRocque	84 th	15:52.3
Nick LaPorta	75^{th}	15:40	Kevin Adamowski	85 th	15:52.3
Matt Swiatkowski	112 th	16:01	Justin Smith	119 th	16:04.7
Ken Kehl	147 th	16:17	Myles Scott-Stirn	162 nd	16:23.0
Derek Berube	167 th	16:24	Anthony Girton	184 th	16:31.5
Harry O'Halloran	172 nd	16:26	Chuck Archer	187 th	16:32.8
Alan Woodruff	200 th	16:54	Mike Young	226 th	16:53.9
Composite five run			Composite five run		

2005—8th place (26	· .	s)	2009—19th place (4)	14 point	ts)
Justin Smith	19 th	14:46	Lukas Verzbicas	1 st	14:07
Brad LaRocque	41 st	15:05	Mike Tortorelli	84 th	15:41
Kevin Adamowski	49 th	15:08	Pat McMahon	128th	15:56
Tom Sideras	111 th	15:39	Mitch Rees	149 th	16:04
Mike Marbach	155 th	15:58	Alex Kordas	159 th	16:12
Mike Young	193 rd	16:13	Thomas Kohs	209 th	17:21
Chuck Archer	223^{rd}	16:30	Kyle Meyer	DNF	
Composite five run	ner tim	e: 76: 36	Composite five run		e: 78:00
2006-4th place (18	4 points	()	2010—10 th place (30	04 point	ts)
Kevin Adamowski	19 th	14:43.4	Lukas Verzbicas	1 st	13:53
Γom Sideras	31^{st}	14:54.0	Mitch Rees	48 th	15:00
ustin Smith	55 th	15:08.4	Pat McMahon	105 th	15:24
Brad LaRocque	56 th	15:08.4	Mike Tortorelli	114 th	15:27
Mike Marbach	106 th	15:29.1	Derek Hevel	132 nd	15:36
Chuck Archer	193 rd	16:06.3	Alex Kordas	166 th	15:56
Aike Young	207^{th}	16:14.0	Jimmy Panozzo	174 th	15:59
Composite five run	ner time	e: 75:22	Composite five run		
2007—12 th place (3	32 point	ts)	2011—7 th place (26)	3 points	3)
Mike Marbach	33 rd	15:02	Pat McMahon	32 nd	15:05
Zach Dahleen	68 th	15:29	Mitch Rees	76 th	15:26
Cyle Meyer	101st	15:49	Derek Hevel	79 th	15:27
Illiot Hevel	116 th	15:59	Jimmy Panozzo	83 rd	15:27
yle McNicholas	125^{th}	16:05	Mike Von Borstel	85 th	15:28
Dennis O'Flaherty	157 th	16:43	Pat Letz	104 th	15:35
Corey Puckett	158 th	16:45	Kevin O'Flaherty	169 th	16:05
Composite five run			Composite five run		
2008—21 st place (4	61 point	s)	2012—11 th place (3)	21 point	ts)
Zach Dahleen	$7^{ m th}$	14:33	Pat McMahon	38 th	14:58
Kyle Meyer	85 th	15:32	Chris Hogan	52 nd	15:06
Elliot Hevel	143 rd	15:56	Pat Letz	77 th	15:16
Mike Tortorelli	146 th	15:57	Will Becker	131 st	15:36
Dennis O'Flaherty	196 th	16:31	Nicholas Prajka	132 nd	15:36
Chris Koutavas	201st	16:40	Tom Brennan	149 th	15:42
Kyle McNicholas	205 th	16:59	Denis O'Callaghan	160 th	15:47
Composite five run			Composite five run		•
					

.

					•
2013—7th place (2		s)	2016—10th Pace (32)	2 point	s)
Tom Brennan	42 nd	15:12	Dylan Jacobs	3 rd	14:09
Will Becker	51 st	15:16	Martin Skucas	25 th	14:49
Greg Burzinski	63^{rd}	15:23	Robbie Sieczkowski	98 th	15:24
Sean Torpy	70 th	15:24	Nico Calderon	129 th	15:36
Chris Torpy	72 nd	15:26	Alex Szymanski	161 st	15:50
Harry Becker	101 st	15:35	Sam Rodriguez	172 nd	15:53
Dan Laskero	152 nd	10.00	David Alvarez	181st	16:01
Composite five ru	nner tim	e: 76:38	Composite five runn	er tim	e: 75:51
2014—2 nd Place (1	l38 point	ts)	2017—9th Place (263	noints	3)
Tom Brennan	31 st	14:53	Dylan Jacobs	6 th	14:36
Greg Burzinski	33^{rd}	14:55	Robbie Sieczkowski	38 th	14:59
Chris Torpy	38^{th}	14:59	Nico Calderon	62 nd	15:13
Sean Torpy	42^{nd}	15:01	Xander Furmanek	112 th	15:31
Martin Skucas	45 th	15:04	Ben Giblin	132 nd	15:36
Max Lehnhardt	53 rd	15:07	Will Giblin	135 th	15:38
Brandon Lukas	59 th	15:10	Eddie Slack	136 th	15:38
Composite five ru	nner tim	e: 74:52	Composite five runn		
2015—1 st Place (7	9 points)		2018—16 th Place (37	9 noint	ts)
Sean Torpy	3 rd	14:24	Will Giblin	69 th	15:11
Max Lehnhardt	13 th	14:38	Ben Giblin	79 th	15:14
Chris Torpy	16 th	14:42	Ismail Tineh	91 st	15:18
Brandon Lukas	32^{nd}	14:53	Sam Rodriguez	105 th	15:23
Tom Brennan	38 th	14:58	Ben Walter	145 th	15:41
Martin Skucas	69 th	15:14	Griffin Lehnhardt	161 st	15:49
Dan Laskero	93 rd	15:24	Nico Calderon	188 th	16:04
C 1. M	4:	e: 73:35	Composite five runn		


CSHS School Records:

All-Time Fastest Teams (five-runner composite):

2. 2015 (Lehnhardt-C Torpy-Brennan-Skucas-Laskero) PCI 73 3. 2015 (S Torpy-Jacobs-Lehnardt-Brennan-Skucas) PND 73 4. 2014 (Brennan-S Torpy-C Torpy-Lehnhardt-Lukas) PCI 74 5. 2014 (Brennan-Burzinski-C Torpy-S Torpy-Skucas) State 74 6. 2010 (Verzbicas-Rees-McMahon-Tortorelli-D. Hevel) State 75 7. 2006 (Adamowski-Sideras-Smith-LaRocque-Marbach) State 75 8. 2014 (S Torpy-C Torpy-Lehnhardt-Brennan-Skucas) PND 75 9. 2018 (B Giblin-W Giblin-Rodriguez-Calderon-Tineh) PCI 75 10. 2017 (Jacobs-Calderon-Rodriguez-Furmanek-R Sieczkowski) PCI 75 11. 1977 (Graves-Choffin-Keane-T. Smith-J. Hahn) State 75 12. 2016 (Jacobs-Skucas-R Sieczkowski-Calderon-Szymanski) State 75 13. 2017 (Jacobs-R Sieczkowski-Calderon-Furmanek-B Giblin) State 75 14. 2012 (McMahon-Hogan-Letz-W Becker-Prajka) State 76 15. 2007 (Dahleen-Marbach-Meyer-McNicholas-Hevel) PND 76 16. 2005 (Smith-LaRocque-Adamowski-Sideras-Marbach) State 76 17. 2013 (Brennan-W Becker-Burzinski-Laskero) PCI 76 18. 2013 (S Torpy-Brennan-W Becker-Burzinski-Laskero) PCI 76 19. 2018 (W Giblin-B Giblin-Tineh-Rodriguez-Walter) State 76 19. 2018 (Kaye-D. Hahn-Close-Murphy-Curtis) State 76 20. 2005 (Adamowski-LaRocque-Sideras-Smith-Archer) PND 76 21. 2013 (Burzinski-Brennan-S Torpy-H Becker-Adams) PND 76 22. 1981 (Kaye-D. Hahn-Close-Murphy-Curtis) State 76 23. 2011 (McMahon-Rees-D Hevel-Panozzo-Von Borstel) State 76 24. 2012 (McMahon-Letz-Hogan-O'Callaghan-Prajka) PND 77 25. 2008 (Dahleen-Hevel-McNicholas-Meyer-Tortorelli) PND 77 26. 2011 (McMahon-Letz-Hogan-O'Callaghan-Prajka) PND 77 27. 2006 (Sideras-Adamowski-Smith-Archer-Marbach) PND 77 28. 2001 (Kelly-Swiatkowski-K. O'Malley-Wojcik-Hankosky) PND 77 29. 2017 (Jacobs-Furmanek-Rodriguez-Calderon-R Sieczkowski) PND 77 30. 2009 (Verzbicas-Tortorelli-McMahon-Rees-Kordas) State 78 31. 2003 (Glaza-Adamowski-LaRocque-Murphy-Nolan) State 78 32. 2010 (D. Hevel-Rees-McMahon-Kordas-Tortorelli) PND 78 33. 2007 (Marbach-Dahleen-Meyer-Hevel-McNicholas) State 78 34. 1997 (Borling-Patchak-E. Boele-M. O'Malley-Pochopien) PND 78 35. 2008 (Dahleen-Meye	1	An-rime rasiest reams (mye-rumer (տութ	OSITE)
3. 2015 (S Torpy-Jacobs-Lehnardt-Brennan-Skucas) 4. 2014 (Brennan-S Torpy-C Torpy-Lehnhardt-Lukas) 5. 2014 (Brennan-Burzinski-C Torpy-S Torpy-Skucas) 6. 2010 (Verzbicas-Rees-McMahon-Tortorelli-D. Hevel) 7. 2006 (Adamowski-Sideras-Smith-LaRocque-Marbach) 8. 2014 (S Torpy-C Torpy-Lehnhardt-Brennan-Skucas) 9. 2018 (B Giblin-W Giblin-Rodriguez-Calderon-Tineh) 9. 2018 (B Giblin-W Giblin-Rodriguez-Furmanek-R Sieczkowski) 10. 2017 (Jacobs-Calderon-Rodriguez-Furmanek-R Sieczkowski) 11. 1977 (Graves-Choffin-Keane-T. Smith-J. Hahn) 12. 2016 (Jacobs-Skucas-R Sieczkowski-Calderon-Szymanski) 13. 2017 (Jacobs-R Sieczkowski-Calderon-Furmanek-B Giblin) 14. 2012 (McMahon-Hogan-Letz-W Becker-Prajka) 15. 2007 (Dahleen-Marbach-Meyer-McNicholas-Hevel) 16. 2005 (Smith-LaRocque-Adamowski-Sideras-Marbach) 17. 2013 (Brennan-W Becker-Burzinski-Laskero) 18. 2013 (S Torpy-Brennan-W Becker-Burzinski-Laskero) 19. 2018 (W Giblin-B Giblin-Tineh-Rodriguez-Walter) 19. 2018 (W Giblin-B Giblin-Tineh-Rodriguez-Walter) 10. 2005 (Adamowski-LaRocque-Sideras-Smith-Archer) 10. 2013 (Burzinski-Brennan-S Torpy-H Becker-Adams) 10. 2013 (Burzinski-Brennan-S Torpy-H Becker-Adams) 10. 2014 (McMahon-Rees-D Hevel-Panozzo-Von Borstel) 10. 2015 (McMahon-Letz-Hogan-O'Callaghan-Prajka) 10. 2016 (Sideras-Adamowski-Smith-Archer-Marbach) 10. 2017 (Jacobs-Furmanek-Rodriguez-Calderon-R Sieczkowski) 10. 2019 (Verzbicas-Tortorelli-McMahon-Rees-Kordas) 10. 2009 (Verzbicas-Tortorelli-McMahon-Rees-Kordas) 11. 2003 (Glaza-Adamowski-LaRocque-Murphy-Nolan) 12. 2010 (D. Hevel-Rees-McMahon-Kordas-Tortorelli) 12. 2011 (Marbach-Dahleen-Meyer-Hevel-McNicholas) 13. 2007 (Marbach-Dahleen-Meyer-Hevel-McNicholas) 14. 2001 (Marbach-Dahleen-Meyer-Hevel-McNicholas) 15. 2008 (Dahleen-Meyer-Hevel-McNicholas) 15. 2008 (Dahleen-Meyer-Hevel-McNicholas) 15. 2008 (Dahleen-Meyer-Hevel-McNicholas) 15. 2008 (Dahleen-Meyer-Hevel-McNicholas) 16. 2011 (McMahon-Letz-Hogan-Panozzo-Graves) 17. 2012 (McMahon-Letz-Hogan-Panozzo-Graves) 2013 (McMahon-Letz-Hogan-Panozzo-Graves) 2014 (McMahon-Letz-Hogan-Panoz	1.	2015 (S Torpy-Lehnhardt-C Torpy-Lukas-Brennan)	State	73:35
4. 2014 (Brennan-S Torpy-C Torpy-Lehnhardt-Lukas) PCI 74 5. 2014 (Brennan-Burzinski-C Torpy-S Torpy-Skucas) State 74 6. 2010 (Verzbicas-Rees-McMahon-Tortorelli-D. Hevel) State 75 7. 2006 (Adamowski-Sideras-Smith-LaRocque-Marbach) State 75 8. 2014 (S Torpy-C Torpy-Lehnhardt-Brennan-Skucas) PND 75 9. 2018 (B Giblin-W Giblin-Rodriguez-Calderon-Tineh) PCI 75 10. 2017 (Jacobs-Calderon-Rodriguez-Furmanek-R Sieczkowski) PCI 15 11. 1977 (Graves-Choffin-Keane-T. Smith-J. Hahn) State 75 12. 2016 (Jacobs-Skucas-R Sieczkowski-Calderon-Szymanski) State 75 13. 2017 (Jacobs-R Sieczkowski-Calderon-Furmanek-B Giblin) State 75 14. 2012 (McMahon-Hogan-Letz-W Becker-Prajka) State 76 15. 2007 (Dahleen-Marbach-Meyer-McNicholas-Hevel) PND 76 16. 2005 (Smith-LaRocque-Adamowski-Sideras-Marbach) State 76 17. 2013 (Brennan-W Becker-Burzinski-S Torpy-C Torpy) State 76 18. 2013 (S Torpy-Brennan-W Becker-Burzinski-Laskero) PCI 76 19. 2018 (W Giblin-B Giblin-Tineh-Rodriguez-Walter) State 76 19. 2018 (W Giblin-B Giblin-Tineh-Rodriguez-Walter) State 76 20. 2005 (Adamowski-LaRocque-Sideras-Smith-Archer) PND 76 21. 2013 (Burzinski-Brennan-S Torpy-H Becker-Adams) PND 76 22. 1981 (Kaye-D. Hahn-Close-Murphy-Curtis) State 76 23. 2011 (McMahon-Rees-D Hevel-Panozzo-Von Borstel) State 76 24. 2012 (McMahon-Letz-Hogan-O'Callaghan-Prajka) PND 77 25. 2008 (Dahleen-Hevel-McNicholas-Meyer-Tortorelli) PND 77 26. 2011 (McMahon-Rees-D Hevel-Panozzo-Von Borstel) State 76 2011 (McMahon-Rees-D Hevel-Panozzo-Von Borstel) State 76 2011 (McMahon-Rees-D Hevel-Panozzo-Von Borstel) State 76 2012 (McMahon-Letz-Hogan-O'Callaghan-Prajka) PND 77 2013 (Brennan-Rodriguez-Calderon-R Sieczkowski) PND 77 2014 (STORDAN State 78 2015 (Sideras-Adamowski-LaRocque-Murphy-Nolan) State 78 2016 (Sideras-Adamowski-Smith-Archer-Marbach) PND 78 2017 (Jacobs-Furmanek-Rodriguez-Calderon-R Sieczkowski) PND 78 2017 (Jacobs-Furmanek-Rodriguez-Calderon-R Sieczkowski) PND 78 2018 (Dalleen-Meyer-Hevel-McNicholas) State 78 2019 (Borling-Patchak-E. Boele-M. O'Malley-Pochopien) PND 78 2019 (Borling-P	2.	2015 (Lehnhardt-C Torpy-Brennan-Skucas-Laskero)	PCI	73:43
5. 2014 (Brennan-Burzinski-C Torpy-S Torpy-Skucas) 6. 2010 (Verzbicas-Rees-McMahon-Tortorelli-D. Hevel) 7. 2006 (Adamowski-Sideras-Smith-LaRocque-Marbach) 8. 2014 (S Torpy-C Torpy-Lehnhardt-Brennan-Skucas) 9. 2018 (B Giblin-W Giblin-Rodriguez-Calderon-Tineh) 10. 2017 (Jacobs-Calderon-Rodriguez-Furmanek-R Sieczkowski) 11. 1977 (Graves-Choffin-Keane-T. Smith-J. Hahn) 12. 2016 (Jacobs-Skucas-R Sieczkowski-Calderon-Szymanski) 13. 2017 (Jacobs-R Sieczkowski-Calderon-Furmanek-B Giblin) 14. 2012 (McMahon-Hogan-Letz-W Becker-Prajka) 15. 2007 (Dahleen-Marbach-Meyer-McNicholas-Hevel) 16. 2005 (Smith-LaRocque-Adamowski-Sideras-Marbach) 17. 2013 (Brennan-W Becker-Burzinski-S Torpy-C Torpy) 18. 2013 (S Torpy-Brennan-W Becker-Burzinski-Laskero) 19. 2018 (W Giblin-B Giblin-Tineh-Rodriguez-Walter) 19. 2018 (W Giblin-B Giblin-Tineh-Rodriguez-Walter) 10. 2005 (Adamowski-LaRocque-Sideras-Smith-Archer) 10. 2013 (Burzinski-Brennan-S Torpy-H Becker-Adams) 10. 2013 (McMahon-Rees-D Hevel-Panozzo-Von Borstel) 10. 2014 (McMahon-Rees-D Hevel-Panozzo-Von Borstel) 10. 2015 (McMahon-Letz-Hogan-O'Callaghan-Prajka) 10. 2016 (Sideras-Adamowski-Smith-Archer-Marbach) 10. 2017 (Jacobs-Furmanek-Rodriguez-Calderon-R Sieczkowski) 10. 2009 (Verzbicas-Tortorelli-McMahon-Rees-Kordas) 10. 2009 (Verzbicas-Tortorelli-McMahon-Rees-Kordas) 11. 2003 (Glaza-Adamowski-LaRocque-Murphy-Nolan) 12. 2010 (D. Hevel-Rees-McMahon-Kordas-Tortorelli) 12. 2010 (D. Hevel-Rees-McMahon-Kordas-Tortorelli) 13. 2007 (Marbach-Dahleen-Meyer-Hevel-McNicholas) 14. 2010 (Marbach-Dahleen-Meyer-Hevel-McNicholas) 15. 2008 (Dahleen-Meyer-Hevel-McNicholas) 15. 2008 (Dahleen-Meyer-Hevel-McNicholas) 15. 2008 (Dahleen-Meyer-Hevel-McNicholas) 15. 2008 (Dahleen-Meyer-Hevel-Tortorelli) 16. 2011 (McMahon-Letz-Hogan-Panozzo-Graves) 17. 2012 (McMahon-Letz-Hogan-Panozzo-Graves) 2013 (McMahon-Letz-Hogan-Panozzo-Graves) 2014 (McMahon-Letz-Hogan-Panozzo-Graves) 2015 (McMahon-Letz-Hogan-Panozzo-Graves)	3.	2015 (S Torpy-Jacobs-Lehnardt-Brennan-Skucas)	PND	73:45
6. 2010 (Verzbicas-Rees-McMahon-Tortorelli-D. Hevel) 7. 2006 (Adamowski-Sideras-Smith-LaRocque-Marbach) 8. 2014 (S Torpy-C Torpy-Lehnhardt-Brennan-Skucas) 9. 2018 (B Giblin-W Giblin-Rodriguez-Calderon-Tineh) 10. 2017 (Jacobs-Calderon-Rodriguez-Furmanek-R Sieczkowski) 11. 1977 (Graves-Choffin-Keane-T. Smith-J. Hahn) 12. 2016 (Jacobs-Skucas-R Sieczkowski-Calderon-Szymanski) 13. 2017 (Jacobs-R Sieczkowski-Calderon-Furmanek-B Giblin) 14. 2012 (McMahon-Hogan-Letz-W Becker-Prajka) 15. 2007 (Dahleen-Marbach-Meyer-McNicholas-Hevel) 16. 2005 (Smith-LaRocque-Adamowski-Sideras-Marbach) 17. 2013 (Brennan-W Becker-Burzinski-Laskero) 18. 2013 (S Torpy-Brennan-W Becker-Burzinski-Laskero) 19. 2018 (W Giblin-B Giblin-Tineh-Rodriguez-Walter) 19. 2018 (W Giblin-B Giblin-Tineh-Rodriguez-Walter) 10. 2005 (Adamowski-LaRocque-Sideras-Smith-Archer) 10. 2013 (Burzinski-Brennan-S Torpy-H Becker-Adams) 10. 2014 (McMahon-Rees-D Hevel-Panozzo-Von Borstel) 10. 2015 (McMahon-Letz-Hogan-O'Callaghan-Prajka) 10. 2016 (Sideras-Adamowski-Smith-Archer-Marbach) 10. 2011 (McMahon-Hevel-McNicholas-Meyer-Tortorelli) 10. 2011 (McMahon-Hevel-Rees-Von Borstel-Letz) 10. 2017 (Jacobs-Furmanek-Rodriguez-Calderon-R Sieczkowski) 10. 2009 (Verzbicas-Tortorelli-McMahon-Rees-Kordas) 11. 2003 (Glaza-Adamowski-LaRocque-Murphy-Nolan) 12. 2017 (Jacobs-Furmanek-Rodriguez-Calderon-R Sieczkowski) 12. 2017 (Jacobs-Furmanek-Rodriguez-Calderon-R Sieczkowski) 13. 2007 (Marbach-Dahleen-Meyer-Hevel-McNicholas) 14. 2010 (D. Hevel-Rees-McMahon-Kordas-Tortorelli) 15. 2008 (Dahleen-Meyer-Hevel-McNicholas) 15. 2008 (Dahleen-Meyer-Hevel-McNicholas) 15. 2008 (Dahleen-Meyer-Hevel-McNicholas) 16. 2011 (McMahon-Letz-Hogan-Panozzo-Graves) 17. 2006 (Sideras-Adamowski-LaRocque-Murphy-Nolan) 28. 2011 (McMahon-Letz-Hogan-Panozzo-Graves) 29. 2017 (McMahon-Letz-Hogan-Panozzo-Graves) 2010 (McMahon-Letz-Hogan-Panozzo-Graves)	4.		PCI	74:50
7. 2006 (Adamowski-Sideras-Smith-LaRocque-Marbach) State 75 8. 2014 (S Torpy-C Torpy-Lehnhardt-Brennan-Skucas) PND 75 9. 2018 (B Giblin-W Giblin-Rodriguez-Calderon-Tineh) PCI 75 10. 2017 (Jacobs-Calderon-Rodriguez-Furmanek-R Sieczkowski) PCI 75 11. 1977 (Graves-Choffin-Keane-T. Smith-J. Hahn) State 75 12. 2016 (Jacobs-Skucas-R Sieczkowski-Calderon-Furmanek-B Giblin) State 75 13. 2017 (Jacobs-R Sieczkowski-Calderon-Furmanek-B Giblin) State 75 14. 2012 (McMahon-Hogan-Letz-W Becker-Prajka) State 76 15. 2007 (Dahleen-Marbach-Meyer-McNicholas-Hevel) PND 76 16. 2005 (Smith-LaRocque-Adamowski-Sideras-Marbach) State 76 17. 2013 (Brennan-W Becker-Burzinski-S Torpy-C Torpy) State 76 18. 2013 (S Torpy-Brennan-W Becker-Burzinski-Laskero) PCI 76 19. 2018 (W Giblin-B Giblin-Tineh-Rodriguez-Walter) State 76 19. 2018 (W Giblin-B Giblin-Tineh-Rodriguez-Walter) State 76 19. 2013 (Burzinski-Brennan-S Torpy-H Becker-Adams) PND 76 20. 2005 (Adamowski-LaRocque-Sideras-Smith-Archer) PND 76 21. 2013 (Burzinski-Brennan-S Torpy-H Becker-Adams) PND 76 22. 1981 (Kaye-D. Hahn-Close-Murphy-Curtis) State 76 23. 2011 (McMahon-Rees-D Hevel-Panozzo-Von Borstel) State 76 24. 2012 (McMahon-Letz-Hogan-O'Callaghan-Prajka) PND 77 25. 2008 (Dahleen-Hevel-McNicholas-Meyer-Tortorelli) PND 77 26. 2011 (McMahon-Hevel-Rees-Von Borstel-Letz) PCI 77 27. 2006 (Sideras-Adamowski-S. O'Malley-Wojcik-Hankosky) PND 77 28. 2001 (Kelly-Swiatkowski-K. O'Malley-Wojcik-Hankosky) PND 77 29. 2017 (Jacobs-Furmanek-Rodriguez-Calderon-R Sieczkowski) State 78 31. 2003 (Glaza-Adamowski-LaRocque-Murphy-Nolan) State 78 32. 2010 (D. Hevel-Rees-McMahon-Kordas-Tortorelli) PND 78 33. 2007 (Marbach-Dahleen-Meyer-Hevel-McNicholas) State 78 34. 1997 (Borling-Patchak-E. Boele-M. O'Malley-Pochopien) PND 78 35. 2008 (Dahleen-Meyer-Hevel-Tortorelli-D. O'Flaherty) State 78 36. 2011 (McMahon-Letz-Hogan-Panozzo-Graves) PND 78	5.	2014 (Brennan-Burzinski-C Torpy-S Torpy-Skucas)	State	74:52
8. 2014 (S Torpy-C Torpy-Lehnhardt-Brennan-Skucas) PND 75 9. 2018 (B Giblin-W Giblin-Rodriguez-Calderon-Tineh) PCI 75 10. 2017 (Jacobs-Calderon-Rodriguez-Furmanek-R Sieczkowski) PCI 75 11. 1977 (Graves-Choffin-Keane-T. Smith-J. Hahn) State 75 12. 2016 (Jacobs-Skucas-R Sieczkowski-Calderon-Szymanski) State 75 13. 2017 (Jacobs-R Sieczkowski-Calderon-Furmanek-B Giblin) State 75 14. 2012 (McMahon-Hogan-Letz-W Becker-Prajka) State 76 15. 2007 (Dahleen-Marbach-Meyer-McNicholas-Hevel) PND 76 16. 2005 (Smith-LaRocque-Adamowski-Sideras-Marbach) State 76 17. 2013 (Brennan-W Becker-Burzinski-S Torpy-C Torpy) State 76 18. 2013 (S Torpy-Brennan-W Becker-Burzinski-Laskero) PCI 76 19. 2018 (W Giblin-B Giblin-Tineh-Rodriguez-Walter) State 76 19. 2018 (W Giblin-B Giblin-Tineh-Rodriguez-Walter) State 76 20. 2005 (Adamowski-LaRocque-Sideras-Smith-Archer) PND 76 21. 2013 (Burzinski-Brennan-S Torpy-H Becker-Adams) PND 76 22. 1981 (Kaye-D. Hahn-Close-Murphy-Curtis) State 76 23. 2011 (McMahon-Rees-D Hevel-Panozzo-Von Borstel) State 76 24. 2012 (McMahon-Letz-Hogan-O'Callaghan-Prajka) PND 77 25. 2008 (Dahleen-Hevel-McNicholas-Meyer-Tortorelli) PND 77 26. 2011 (McMahon-Hevel-Rees-Von Borstel-Letz) PCI 77 27. 2006 (Sideras-Adamowski-Smith-Archer-Marbach) PND 77 28. 2001 (Kelly-Swiatkowski-K. O'Malley-Wojcik-Hankosky) PND 77 29. 2017 (Jacobs-Furmanek-Rodriguez-Calderon-R Sieczkowski) PND 77 30. 2009 (Verzbicas-Tortorelli-McMahon-Rees-Kordas) State 78 31. 2003 (Glaza-Adamowski-LaRocque-Murphy-Nolan) State 78 32. 2010 (D. Hevel-Rees-McMahon-Kordas-Tortorelli) PND 78 33. 2007 (Marbach-Dahleen-Meyer-Hevel-McNicholas) State 78 34. 1997 (Borling-Patchak-E. Boele-M. O'Malley-Pochopien) PND 78 35. 2008 (Dahleen-Meyer-Hevel-Tortorelli-D. O'Flaherty) State 78 36. 2011 (McMahon-Letz-Hogan-Panozzo-Graves) PND 78	6.	2010 (Verzbicas-Rees-McMahon-Tortorelli-D. Hevel)	State	75:18
9. 2018 (B Giblin-W Giblin-Rodriguez-Calderon-Tineh) PCI 75 10. 2017 (Jacobs-Calderon-Rodriguez-Furmanek-R Sieczkowski) PCI 75 11. 1977 (Graves-Choffin-Keane-T. Smith-J. Hahn) State 75 12. 2016 (Jacobs-Skucas-R Sieczkowski-Calderon-Szymanski) State 75 13. 2017 (Jacobs-R Sieczkowski-Calderon-Furmanek-B Giblin) State 75 14. 2012 (McMahon-Hogan-Letz-W Becker-Prajka) State 76 15. 2007 (Dahleen-Marbach-Meyer-McNicholas-Hevel) PND 76 16. 2005 (Smith-LaRocque-Adamowski-Sideras-Marbach) State 76 17. 2013 (Brennan-W Becker-Burzinski-S Torpy-C Torpy) State 76 18. 2013 (S Torpy-Brennan-W Becker-Burzinski-Laskero) PCI 76 19. 2018 (W Giblin-B Giblin-Tineh-Rodriguez-Walter) State 76 19. 2018 (W Giblin-B Giblin-Tineh-Rodriguez-Walter) State 76 20. 2005 (Adamowski-LaRocque-Sideras-Smith-Archer) PND 76 21. 2013 (Burzinski-Brennan-S Torpy-H Becker-Adams) PND 76 22. 1981 (Kaye-D. Hahn-Close-Murphy-Curtis) State 76 23. 2011 (McMahon-Letz-Hogan-O'Callaghan-Prajka) PND 77 24. 2012 (McMahon-Letz-Hogan-O'Callaghan-Prajka) PND 77 25. 2008 (Dahleen-Hevel-McNicholas-Meyer-Tortorelli) PND 77 26. 2011 (McMahon-Hevel-Rees-Von Borstel-Letz) PCI 77 27. 2006 (Sideras-Adamowski-Smith-Archer-Marbach) PND 77 28. 2001 (Kelly-Swiatkowski-K. O'Malley-Wojcik-Hankosky) PND 77 29. 2017 (Jacobs-Furmanek-Rodriguez-Calderon-R Sieczkowski) PND 77 30. 2009 (Verzbicas-Tortorelli-McMahon-Rees-Kordas) State 78 31. 2003 (Glaza-Adamowski-LaRocque-Murphy-Nolan) State 78 32. 2010 (D. Hevel-Rees-McMahon-Kordas-Tortorelli) PND 78 33. 2007 (Marbach-Dahleen-Meyer-Hevel-McNicholas) State 78 34. 1997 (Borling-Patchak-E. Boele-M. O'Malley-Pochopien) PND 78 35. 2008 (Dahleen-Meyer-Hevel-Tortorelli-D. O'Flaherty) State 78 36. 2011 (McMahon-Letz-Hogan-Panozzo-Graves) PND 78	7.	2006 (Adamowski-Sideras-Smith-LaRocque-Marbach)	State	75:22
10. 2017 (Jacobs-Calderon-Rodriguez-Furmanek-R Sieczkowski) PCI 75 11. 1977 (Graves-Choffin-Keane-T. Smith-J. Hahn) State 75 12. 2016 (Jacobs-Skucas-R Sieczkowski-Calderon-Szymanski) State 75 13. 2017 (Jacobs-R Sieczkowski-Calderon-Furmanek-B Giblin) State 75 14. 2012 (McMahon-Hogan-Letz-W Becker-Prajka) State 76 15. 2007 (Dahleen-Marbach-Meyer-McNicholas-Hevel) PND 76 16. 2005 (Smith-LaRocque-Adamowski-Sideras-Marbach) State 76 17. 2013 (Brennan-W Becker-Burzinski-S Torpy-C Torpy) State 76 18. 2013 (S Torpy-Brennan-W Becker-Burzinski-Laskero) PCI 76 19. 2018 (W Giblin-B Giblin-Tineh-Rodriguez-Walter) State 76 19. 2018 (W Giblin-B Giblin-Tineh-Rodriguez-Walter) State 76 20. 2005 (Adamowski-LaRocque-Sideras-Smith-Archer) PND 76 21. 2013 (Burzinski-Brennan-S Torpy-H Becker-Adams) PND 76 22. 1981 (Kaye-D. Hahn-Close-Murphy-Curtis) State 76 23. 2011 (McMahon-Rees-D Hevel-Panozzo-Von Borstel) State 76 24. 2012 (McMahon-Letz-Hogan-O'Callaghan-Prajka) PND 77 25. 2008 (Dahleen-Hevel-McNicholas-Meyer-Tortorelli) PND 77 26. 2011 (McMahon-Hevel-Rees-Von Borstel-Letz) PCI 77 27. 2006 (Sideras-Adamowski-Smith-Archer-Marbach) PND 77 28. 2001 (Kelly-Swiatkowski-K. O'Malley-Wojcik-Hankosky) PND 77 29. 2017 (Jacobs-Furmanek-Rodriguez-Calderon-R Sieczkowski) PND 77 30. 2009 (Verzbicas-Tortorelli-McMahon-Rees-Kordas) State 78 31. 2003 (Glaza-Adamowski-LaRocque-Murphy-Nolan) State 78 32. 2010 (D. Hevel-Rees-McMahon-Kordas-Tortorelli) PND 78 33. 2007 (Marbach-Dahleen-Meyer-Hevel-McNicholas) State 78 34. 1997 (Borling-Patchak-E. Boele-M. O'Malley-Pochopien) PND 78 35. 2008 (Dahleen-Meyer-Hevel-Tortorelli-D. O'Flaherty) State 78 36. 2011 (McMahon-Letz-Hogan-Panozzo-Graves) PND 78	8.		PND	75:31
11. 1977 (Graves-Choffin-Keane-T. Smith-J. Hahn) State 75 12. 2016 (Jacobs-Skucas-R Sieczkowski-Calderon-Szymanski) State 75 13. 2017 (Jacobs-R Sieczkowski-Calderon-Furmanek-B Giblin) State 75 14. 2012 (McMahon-Hogan-Letz-W Becker-Prajka) State 76 15. 2007 (Dahleen-Marbach-Meyer-McNicholas-Hevel) PND 76 16. 2005 (Smith-LaRocque-Adamowski-Sideras-Marbach) State 76 17. 2013 (Brennan-W Becker-Burzinski-S Torpy-C Torpy) State 76 18. 2013 (S Torpy-Brennan-W Becker-Burzinski-Laskero) PCI 76 19. 2018 (W Giblin-B Giblin-Tineh-Rodriguez-Walter) State 76 20. 2005 (Adamowski-LaRocque-Sideras-Smith-Archer) PND 76 21. 2013 (Burzinski-Brennan-S Torpy-H Becker-Adams) PND 76 22. 1981 (Kaye-D. Hahn-Close-Murphy-Curtis) State 76 23. 2011 (McMahon-Rees-D Hevel-Panozzo-Von Borstel) State 76 24. 2012 (McMahon-Letz-Hogan-O'Callaghan-Prajka) PND 77 25. 2008 (Dahleen-Hevel-McNicholas-Meyer-Tortorelli) PND 77 26. 2011 (McMahon-Hevel-Rees-Von Borstel-Letz) PCI 77 27. 2006 (Sideras-Adamowski-Smith-Archer-Marbach) PND 77 28. 2001 (Kelly-Swiatkowski-K. O'Malley-Wojcik-Hankosky) PND 77 29. 2017 (Jacobs-Furmanek-Rodriguez-Calderon-R Sieczkowski) PND 77 30. 2009 (Verzbicas-Tortorelli-McMahon-Rees-Kordas) State 78 31. 2003 (Glaza-Adamowski-LaRocque-Murphy-Nolan) State 78 32. 2010 (D. Hevel-Rees-McMahon-Kordas-Tortorelli) PND 78 33. 2007 (Marbach-Dahleen-Meyer-Hevel-McNicholas) State 78 34. 1997 (Borling-Patchak-E. Boele-M. O'Malley-Pochopien) PND 78 35. 2008 (Dahleen-Meyer-Hevel-Tortorelli-D. O'Flaherty) State 78 36. 2011 (McMahon-Letz-Hogan-Panozzo-Graves)	9.	2018 (B Giblin-W Giblin-Rodriguez-Calderon-Tineh)	PCI	75:33
12. 2016 (Jacobs-Skucas-R Sieczkowski-Calderon-Szymanski) State 75 13. 2017 (Jacobs-R Sieczkowski-Calderon-Furmanek-B Giblin) State 75 14. 2012 (McMahon-Hogan-Letz-W Becker-Prajka) State 76 15. 2007 (Dahleen-Marbach-Meyer-McNicholas-Hevel) PND 76 16. 2005 (Smith-LaRocque-Adamowski-Sideras-Marbach) State 76 17. 2013 (Brennan-W Becker-Burzinski-S Torpy-C Torpy) State 76 18. 2013 (S Torpy-Brennan-W Becker-Burzinski-Laskero) PCI 76 19. 2018 (W Giblin-B Giblin-Tineh-Rodriguez-Walter) State 76 19. 2018 (W Giblin-B Giblin-Tineh-Rodriguez-Walter) State 76 20. 2005 (Adamowski-LaRocque-Sideras-Smith-Archer) PND 76 21. 2013 (Burzinski-Brennan-S Torpy-H Becker-Adams) PND 76 22. 1981 (Kaye-D. Hahn-Close-Murphy-Curtis) State 76 23. 2011 (McMahon-Rees-D Hevel-Panozzo-Von Borstel) State 76 24. 2012 (McMahon-Letz-Hogan-O'Callaghan-Prajka) PND 77 25. 2008 (Dahleen-Hevel-McNicholas-Meyer-Tortorelli) PND 77 26. 2011 (McMahon-Hevel-Rees-Von Borstel-Letz) PCI 77 27. 2006 (Sideras-Adamowski-Smith-Archer-Marbach) PND 77 28. 2001 (Kelly-Swiatkowski-K. O'Malley-Wojcik-Hankosky) PND 77 29. 2017 (Jacobs-Furmanek-Rodriguez-Calderon-R Sieczkowski) PND 77 30. 2009 (Verzbicas-Tortorelli-McMahon-Rees-Kordas) State 78 31. 2003 (Glaza-Adamowski-LaRocque-Murphy-Nolan) State 78 32. 2010 (D. Hevel-Rees-McMahon-Kordas-Tortorelli) PND 78 33. 2007 (Marbach-Dahleen-Meyer-Hevel-McNicholas) State 78 34. 1997 (Borling-Patchak-E. Boele-M. O'Malley-Pochopien) PND 78 35. 2008 (Dahleen-Meyer-Hevel-Tortorelli-D. O'Flaherty) State 78 36. 2011 (McMahon-Letz-Hogan-Panozzo-Graves) PND 78	10.	2017 (Jacobs-Calderon-Rodriguez-Furmanek-R Sieczkowski)	PCI	75:37
13. 2017 (Jacobs-R Sieczkowski-Calderon-Furmanek-B Giblin) State 75 14. 2012 (McMahon-Hogan-Letz-W Becker-Prajka) State 76 15. 2007 (Dahleen-Marbach-Meyer-McNicholas-Hevel) PND 76 16. 2005 (Smith-LaRocque-Adamowski-Sideras-Marbach) State 76 17. 2013 (Brennan-W Becker-Burzinski-S Torpy-C Torpy) State 76 18. 2013 (S Torpy-Brennan-W Becker-Burzinski-Laskero) PCI 76 19. 2018 (W Giblin-B Giblin-Tineh-Rodriguez-Walter) State 76 20. 2005 (Adamowski-LaRocque-Sideras-Smith-Archer) PND 76 21. 2013 (Burzinski-Brennan-S Torpy-H Becker-Adams) PND 76 22. 1981 (Kaye-D. Hahn-Close-Murphy-Curtis) State 76 23. 2011 (McMahon-Rees-D Hevel-Panozzo-Von Borstel) State 76 24. 2012 (McMahon-Letz-Hogan-O'Callaghan-Prajka) PND 77 25. 2008 (Dahleen-Hevel-McNicholas-Meyer-Tortorelli) PND 77 26. 2011 (McMahon-Hevel-Rees-Von Borstel-Letz) PCI 77 27. 2006 (Sideras-Adamowski-Smith-Archer-Marbach) PND 77 28. 2001 (Kelly-Swiatkowski-K. O'Malley-Wojcik-Hankosky) PND 77 29. 2017 (Jacobs-Furmanek-Rodriguez-Calderon-R Sieczkowski) PND 77 30. 2009 (Verzbicas-Tortorelli-McMahon-Rees-Kordas) State 78 31. 2003 (Glaza-Adamowski-LaRocque-Murphy-Nolan) State 78 32. 2010 (D. Hevel-Rees-McMahon-Kordas-Tortorelli) PND 78 33. 2007 (Marbach-Dahleen-Meyer-Hevel-McNicholas) State 78 34. 1997 (Borling-Patchak-E. Boele-M. O'Malley-Pochopien) PND 78 35. 2008 (Dahleen-Meyer-Hevel-Tortorelli-D. O'Flaherty) State 78 36. 2011 (McMahon-Letz-Hogan-Panozzo-Graves) PND 78				75:43
14. 2012 (McMahon-Hogan-Letz-W Becker-Prajka) 15. 2007 (Dahleen-Marbach-Meyer-McNicholas-Hevel) 16. 2005 (Smith-LaRocque-Adamowski-Sideras-Marbach) 17. 2013 (Brennan-W Becker-Burzinski-S Torpy-C Torpy) 18. 2013 (S Torpy-Brennan-W Becker-Burzinski-Laskero) 19. 2018 (W Giblin-B Giblin-Tineh-Rodriguez-Walter) 19. 2018 (W Giblin-B Giblin-Tineh-Rodriguez-Walter) 19. 2015 (Adamowski-LaRocque-Sideras-Smith-Archer) 19. 2016 (Burzinski-Brennan-S Torpy-H Becker-Adams) 19. 2017 (McMahon-Rees-D Hevel-Panozzo-Von Borstel) 19. 2011 (McMahon-Rees-D Hevel-Panozzo-Von Borstel) 19. 2012 (McMahon-Letz-Hogan-O'Callaghan-Prajka) 19. 2012 (McMahon-Hevel-McNicholas-Meyer-Tortorelli) 19. 2013 (Sideras-Adamowski-Smith-Archer-Marbach) 19. 2014 (McMahon-Hevel-Rees-Von Borstel-Letz) 19. 2015 (Sideras-Adamowski-Smith-Archer-Marbach) 19. 2017 (Jacobs-Furmanek-Rodriguez-Calderon-R Sieczkowski) 10. 2009 (Verzbicas-Tortorelli-McMahon-Rees-Kordas) 10. 2009 (Verzbicas-Tortorelli-McMahon-Rees-Kordas) 11. 2003 (Glaza-Adamowski-LaRocque-Murphy-Nolan) 12. 2010 (D. Hevel-Rees-McMahon-Kordas-Tortorelli) 19. 78 10. 2007 (Marbach-Dahleen-Meyer-Hevel-McNicholas) 10. 2008 (Dahleen-Meyer-Hevel-McNicholas) 11. 2008 (Dahleen-Meyer-Hevel-Tortorelli-D. O'Flaherty) 12. 2011 (McMahon-Letz-Hogan-Panozzo-Graves) 13. 2011 (McMahon-Letz-Hogan-Panozzo-Graves) 14. 2011 (McMahon-Letz-Hogan-Panozzo-Graves) 15. 2011 (McMahon-Letz-Hogan-Panozzo-Graves)				75:51
15. 2007 (Dahleen-Marbach-Meyer-McNicholas-Hevel) PND 76 16. 2005 (Smith-LaRocque-Adamowski-Sideras-Marbach) State 76 17. 2013 (Brennan-W Becker-Burzinski-S Torpy-C Torpy) State 76 18. 2013 (S Torpy-Brennan-W Becker-Burzinski-Laskero) PCI 76 19. 2018 (W Giblin-B Giblin-Tineh-Rodriguez-Walter) State 76 20. 2005 (Adamowski-LaRocque-Sideras-Smith-Archer) PND 76 21. 2013 (Burzinski-Brennan-S Torpy-H Becker-Adams) PND 76 22. 1981 (Kaye-D. Hahn-Close-Murphy-Curtis) State 76 23. 2011 (McMahon-Rees-D Hevel-Panozzo-Von Borstel) State 76 24. 2012 (McMahon-Letz-Hogan-O'Callaghan-Prajka) PND 77 25. 2008 (Dahleen-Hevel-McNicholas-Meyer-Tortorelli) PND 77 26. 2011 (McMahon-Hevel-Rees-Von Borstel-Letz) PCI 77 27. 2006 (Sideras-Adamowski-Smith-Archer-Marbach) PND 77 28. 2001 (Kelly-Swiatkowski-K. O'Malley-Wojcik-Hankosky) PND 77 29. 2017 (Jacobs-Furmanek-Rodriguez-Calderon-R Sieczkowski) PND 77 29. 2019 (Verzbicas-Tortorelli-McMahon-Rees-Kordas) State 78 31. 2003 (Glaza-Adamowski-LaRocque-Murphy-Nolan) State 78 32. 2010 (D. Hevel-Rees-McMahon-Kordas-Tortorelli) PND 78 33. 2007 (Marbach-Dahleen-Meyer-Hevel-McNicholas) State 78 34. 1997 (Borling-Patchak-E. Boele-M. O'Malley-Pochopien) PND 78 35. 2008 (Dahleen-Meyer-Hevel-Tortorelli-D. O'Flaherty) State 78 36. 2011 (McMahon-Letz-Hogan-Panozzo-Graves) PND 78) State	75:56
16. 2005 (Smith-LaRocque-Adamowski-Sideras-Marbach) 17. 2013 (Brennan-W Becker-Burzinski-S Torpy-C Torpy) 18. 2013 (S Torpy-Brennan-W Becker-Burzinski-Laskero) 19. 2018 (W Giblin-B Giblin-Tineh-Rodriguez-Walter) 19. 2018 (W Giblin-B Giblin-Tineh-Rodriguez-Walter) 10. 2005 (Adamowski-LaRocque-Sideras-Smith-Archer) 10. 2013 (Burzinski-Brennan-S Torpy-H Becker-Adams) 10. 2013 (Burzinski-Brennan-S Torpy-H Becker-Adams) 10. 2014 (McMahon-Rees-D Hevel-Panozzo-Von Borstel) 11. 2015 (McMahon-Rees-D Hevel-Panozzo-Von Borstel) 12. 2010 (McMahon-Letz-Hogan-O'Callaghan-Prajka) 13. 2008 (Dahleen-Hevel-McNicholas-Meyer-Tortorelli) 14. 2011 (McMahon-Hevel-Rees-Von Borstel-Letz) 15. 2008 (Dahleen-Hevel-McNicholas-Meyer-Tortorelli) 16. 2011 (McMahon-Hevel-Rees-Von Borstel-Letz) 17. 2006 (Sideras-Adamowski-Smith-Archer-Marbach) 17. 2006 (Sideras-Adamowski-K. O'Malley-Wojcik-Hankosky) 18. 2001 (Kelly-Swiatkowski-K. O'Malley-Wojcik-Hankosky) 19. 2017 (Jacobs-Furmanek-Rodriguez-Calderon-R Sieczkowski) 19. 2009 (Verzbicas-Tortorelli-McMahon-Rees-Kordas) 10. 2009 (Verzbicas-Tortorelli-McMahon-Rees-Kordas) 11. 2003 (Glaza-Adamowski-LaRocque-Murphy-Nolan) 12. 2010 (D. Hevel-Rees-McMahon-Kordas-Tortorelli) 12. 2010 (D. Hevel-Rees-McMahon-Kordas-Tortorelli) 13. 2007 (Marbach-Dahleen-Meyer-Hevel-McNicholas) 14. 1997 (Borling-Patchak-E. Boele-M. O'Malley-Pochopien) 15. 2008 (Dahleen-Meyer-Hevel-Tortorelli-D. O'Flaherty) 16. 2011 (McMahon-Letz-Hogan-Panozzo-Graves) 17. 2011 (McMahon-Letz-Hogan-Panozzo-Graves) 2012 (McMahon-Letz-Hogan-Panozzo-Graves)		· · · · · · · · · · · · · · · · · · ·	State	76:25
17. 2013 (Brennan-W Becker-Burzinski-S Torpy-C Torpy) 18. 2013 (S Torpy-Brennan-W Becker-Burzinski-Laskero) 19. 2018 (W Giblin-B Giblin-Tineh-Rodriguez-Walter) 20. 2005 (Adamowski-LaRocque-Sideras-Smith-Archer) 21. 2013 (Burzinski-Brennan-S Torpy-H Becker-Adams) 22. 1981 (Kaye-D. Hahn-Close-Murphy-Curtis) 23. 2011 (McMahon-Rees-D Hevel-Panozzo-Von Borstel) 24. 2012 (McMahon-Letz-Hogan-O'Callaghan-Prajka) 25. 2008 (Dahleen-Hevel-McNicholas-Meyer-Tortorelli) 26. 2011 (McMahon-Hevel-Rees-Von Borstel-Letz) 27. 2006 (Sideras-Adamowski-Smith-Archer-Marbach) 28. 2001 (Kelly-Swiatkowski-K. O'Malley-Wojcik-Hankosky) 29. 2017 (Jacobs-Furmanek-Rodriguez-Calderon-R Sieczkowski) 30. 2009 (Verzbicas-Tortorelli-McMahon-Rees-Kordas) 31. 2003 (Glaza-Adamowski-LaRocque-Murphy-Nolan) 32. 2010 (D. Hevel-Rees-McMahon-Kordas-Tortorelli) 33. 2007 (Marbach-Dahleen-Meyer-Hevel-McNicholas) 34. 1997 (Borling-Patchak-E. Boele-M. O'Malley-Pochopien) 35. 2008 (Dahleen-Meyer-Hevel-Tortorelli-D. O'Flaherty) 36. 2011 (McMahon-Letz-Hogan-Panozzo-Graves) PND 78			PND	76:26
18. 2013 (S Torpy-Brennan-W Becker-Burzinski-Laskero) PCI 76 19. 2018 (W Giblin-B Giblin-Tineh-Rodriguez-Walter) State 76 20. 2005 (Adamowski-LaRocque-Sideras-Smith-Archer) PND 76 21. 2013 (Burzinski-Brennan-S Torpy-H Becker-Adams) PND 76 22. 1981 (Kaye-D. Hahn-Close-Murphy-Curtis) State 76 23. 2011 (McMahon-Rees-D Hevel-Panozzo-Von Borstel) State 76 24. 2012 (McMahon-Letz-Hogan-O'Callaghan-Prajka) PND 77 25. 2008 (Dahleen-Hevel-McNicholas-Meyer-Tortorelli) PND 77 26. 2011 (McMahon-Hevel-Rees-Von Borstel-Letz) PCI 77 27. 2006 (Sideras-Adamowski-Smith-Archer-Marbach) PND 77 28. 2001 (Kelly-Swiatkowski-K. O'Malley-Wojcik-Hankosky) PND 77 29. 2017 (Jacobs-Furmanek-Rodriguez-Calderon-R Sieczkowski) PND 77 30. 2009 (Verzbicas-Tortorelli-McMahon-Rees-Kordas) State 78 31. 2003 (Glaza-Adamowski-LaRocque-Murphy-Nolan) State 78 32. 2010 (D. Hevel-Rees-McMahon-Kordas-Tortorelli) PND 78 33. 2007 (Marbach-Dahleen-Meyer-Hevel-McNicholas) State 78 34. 1997 (Borling-Patchak-E. Boele-M. O'Malley-Pochopien) PND 78 35. 2008 (Dahleen-Meyer-Hevel-Tortorelli-D. O'Flaherty) State 78 36. 2011 (McMahon-Letz-Hogan-Panozzo-Graves) PND 78			State	76:36
19. 2018 (W Giblin-B Giblin-Tineh-Rodriguez-Walter) 20. 2005 (Adamowski-LaRocque-Sideras-Smith-Archer) 21. 2013 (Burzinski-Brennan-S Torpy-H Becker-Adams) 22. 1981 (Kaye-D. Hahn-Close-Murphy-Curtis) 23. 2011 (McMahon-Rees-D Hevel-Panozzo-Von Borstel) 24. 2012 (McMahon-Letz-Hogan-O'Callaghan-Prajka) 25. 2008 (Dahleen-Hevel-McNicholas-Meyer-Tortorelli) 26. 2011 (McMahon-Hevel-Rees-Von Borstel-Letz) 27. 2006 (Sideras-Adamowski-Smith-Archer-Marbach) 28. 2001 (Kelly-Swiatkowski-K. O'Malley-Wojcik-Hankosky) 29. 2017 (Jacobs-Furmanek-Rodriguez-Calderon-R Sieczkowski) 2009 (Verzbicas-Tortorelli-McMahon-Rees-Kordas) 31. 2003 (Glaza-Adamowski-LaRocque-Murphy-Nolan) 32. 2010 (D. Hevel-Rees-McMahon-Kordas-Tortorelli) 33. 2007 (Marbach-Dahleen-Meyer-Hevel-McNicholas) 34. 1997 (Borling-Patchak-E. Boele-M. O'Malley-Pochopien) 35. 2008 (Dahleen-Meyer-Hevel-Tortorelli-D. O'Flaherty) 36. 2011 (McMahon-Letz-Hogan-Panozzo-Graves) 37. 2005 (MacMahon-Letz-Hogan-Panozzo-Graves) 38. 2007 (McMahon-Letz-Hogan-Panozzo-Graves) 39. 2011 (McMahon-Letz-Hogan-Panozzo-Graves) 30. 2011 (McMahon-Letz-Hogan-Panozzo-Graves)			State	76:38
20. 2005 (Adamowski-LaRocque-Sideras-Smith-Archer) PND 76 21. 2013 (Burzinski-Brennan-S Torpy-H Becker-Adams) PND 76 22. 1981 (Kaye-D. Hahn-Close-Murphy-Curtis) State 76 23. 2011 (McMahon-Rees-D Hevel-Panozzo-Von Borstel) State 76 24. 2012 (McMahon-Letz-Hogan-O'Callaghan-Prajka) PND 77 25. 2008 (Dahleen-Hevel-McNicholas-Meyer-Tortorelli) PND 77 26. 2011 (McMahon-Hevel-Rees-Von Borstel-Letz) PCI 77 27. 2006 (Sideras-Adamowski-Smith-Archer-Marbach) PND 77 28. 2001 (Kelly-Swiatkowski-K. O'Malley-Wojcik-Hankosky) PND 77 29. 2017 (Jacobs-Furmanek-Rodriguez-Calderon-R Sieczkowski) PND 77 30. 2009 (Verzbicas-Tortorelli-McMahon-Rees-Kordas) State 78 31. 2003 (Glaza-Adamowski-LaRocque-Murphy-Nolan) State 78 32. 2010 (D. Hevel-Rees-McMahon-Kordas-Tortorelli) PND 78 33. 2007 (Marbach-Dahleen-Meyer-Hevel-McNicholas) State 78 34. 1997 (Borling-Patchak-E. Boele-M. O'Malley-Pochopien) PND 78 35. 2008 (Dahleen-Meyer-Hevel-Tortorelli-D. O'Flaherty) State 78 36. 2011 (McMahon-Letz-Hogan-Panozzo-Graves) PND 78	18.	2013 (S Torpy-Brennan-W Becker-Burzinski-Laskero)	PCI	76:40
21. 2013 (Burzinski-Brennan-S Torpy-H Becker-Adams) PND 76 22. 1981 (Kaye-D. Hahn-Close-Murphy-Curtis) State 76 23. 2011 (McMahon-Rees-D Hevel-Panozzo-Von Borstel) State 76 24. 2012 (McMahon-Letz-Hogan-O'Callaghan-Prajka) PND 77 25. 2008 (Dahleen-Hevel-McNicholas-Meyer-Tortorelli) PND 77 26. 2011 (McMahon-Hevel-Rees-Von Borstel-Letz) PCI 77 27. 2006 (Sideras-Adamowski-Smith-Archer-Marbach) PND 77 28. 2001 (Kelly-Swiatkowski-K. O'Malley-Wojcik-Hankosky) PND 77 29. 2017 (Jacobs-Furmanek-Rodriguez-Calderon-R Sieczkowski) PND 77 30. 2009 (Verzbicas-Tortorelli-McMahon-Rees-Kordas) State 78 31. 2003 (Glaza-Adamowski-LaRocque-Murphy-Nolan) State 78 32. 2010 (D. Hevel-Rees-McMahon-Kordas-Tortorelli) PND 78 33. 2007 (Marbach-Dahleen-Meyer-Hevel-McNicholas) State 78 34. 1997 (Borling-Patchak-E. Boele-M. O'Malley-Pochopien) PND 78 35. 2008 (Dahleen-Meyer-Hevel-Tortorelli-D. O'Flaherty) State 78 36. 2011 (McMahon-Letz-Hogan-Panozzo-Graves) PND 78	19.	2018 (W Giblin-B Giblin-Tineh-Rodriguez-Walter)	State	76:47
22. 1981 (Kaye-D. Hahn-Close-Murphy-Curtis) 23. 2011 (McMahon-Rees-D Hevel-Panozzo-Von Borstel) 24. 2012 (McMahon-Letz-Hogan-O'Callaghan-Prajka) 25. 2008 (Dahleen-Hevel-McNicholas-Meyer-Tortorelli) 26. 2011 (McMahon-Hevel-Rees-Von Borstel-Letz) 27. 2006 (Sideras-Adamowski-Smith-Archer-Marbach) 28. 2001 (Kelly-Swiatkowski-K. O'Malley-Wojcik-Hankosky) 29. 2017 (Jacobs-Furmanek-Rodriguez-Calderon-R Sieczkowski) 30. 2009 (Verzbicas-Tortorelli-McMahon-Rees-Kordas) 31. 2003 (Glaza-Adamowski-LaRocque-Murphy-Nolan) 32. 2010 (D. Hevel-Rees-McMahon-Kordas-Tortorelli) 33. 2007 (Marbach-Dahleen-Meyer-Hevel-McNicholas) 34. 1997 (Borling-Patchak-E. Boele-M. O'Malley-Pochopien) 35. 2008 (Dahleen-Meyer-Hevel-Tortorelli-D. O'Flaherty) 36. 2011 (McMahon-Letz-Hogan-Panozzo-Graves) PND 78			PND	76:47
23. 2011 (McMahon-Rees-D Hevel-Panozzo-Von Borstel) 24. 2012 (McMahon-Letz-Hogan-O'Callaghan-Prajka) 25. 2008 (Dahleen-Hevel-McNicholas-Meyer-Tortorelli) 26. 2011 (McMahon-Hevel-Rees-Von Borstel-Letz) 27. 2006 (Sideras-Adamowski-Smith-Archer-Marbach) 28. 2001 (Kelly-Swiatkowski-K. O'Malley-Wojcik-Hankosky) 29. 2017 (Jacobs-Furmanek-Rodriguez-Calderon-R Sieczkowski) 30. 2009 (Verzbicas-Tortorelli-McMahon-Rees-Kordas) 31. 2003 (Glaza-Adamowski-LaRocque-Murphy-Nolan) 32. 2010 (D. Hevel-Rees-McMahon-Kordas-Tortorelli) 33. 2007 (Marbach-Dahleen-Meyer-Hevel-McNicholas) 34. 1997 (Borling-Patchak-E. Boele-M. O'Malley-Pochopien) 35. 2008 (Dahleen-Meyer-Hevel-Tortorelli-D. O'Flaherty) 36. 2011 (McMahon-Letz-Hogan-Panozzo-Graves) PND 78			PND	76:47
24. 2012 (McMahon-Letz-Hogan-O'Callaghan-Prajka) PND 77 25. 2008 (Dahleen-Hevel-McNicholas-Meyer-Tortorelli) PND 77 26. 2011 (McMahon-Hevel-Rees-Von Borstel-Letz) PCI 77 27. 2006 (Sideras-Adamowski-Smith-Archer-Marbach) PND 77 28. 2001 (Kelly-Swiatkowski-K. O'Malley-Wojcik-Hankosky) PND 77 29. 2017 (Jacobs-Furmanek-Rodriguez-Calderon-R Sieczkowski) PND 77 30. 2009 (Verzbicas-Tortorelli-McMahon-Rees-Kordas) State 78 31. 2003 (Glaza-Adamowski-LaRocque-Murphy-Nolan) State 78 32. 2010 (D. Hevel-Rees-McMahon-Kordas-Tortorelli) PND 78 33. 2007 (Marbach-Dahleen-Meyer-Hevel-McNicholas) State 78 34. 1997 (Borling-Patchak-E. Boele-M. O'Malley-Pochopien) PND 78 35. 2008 (Dahleen-Meyer-Hevel-Tortorelli-D. O'Flaherty) State 78 36. 2011 (McMahon-Letz-Hogan-Panozzo-Graves) PND 78	22.	1981 (Kaye-D. Hahn-Close-Murphy-Curtis)	State	76:52
25. 2008 (Dahleen-Hevel-McNicholas-Meyer-Tortorelli) PND 77 26. 2011 (McMahon-Hevel-Rees-Von Borstel-Letz) PCI 77 27. 2006 (Sideras-Adamowski-Smith-Archer-Marbach) PND 77 28. 2001 (Kelly-Swiatkowski-K. O'Malley-Wojcik-Hankosky) PND 77 29. 2017 (Jacobs-Furmanek-Rodriguez-Calderon-R Sieczkowski) PND 77 30. 2009 (Verzbicas-Tortorelli-McMahon-Rees-Kordas) State 78 31. 2003 (Glaza-Adamowski-LaRocque-Murphy-Nolan) State 78 32. 2010 (D. Hevel-Rees-McMahon-Kordas-Tortorelli) PND 78 33. 2007 (Marbach-Dahleen-Meyer-Hevel-McNicholas) State 78 34. 1997 (Borling-Patchak-E. Boele-M. O'Malley-Pochopien) PND 78 35. 2008 (Dahleen-Meyer-Hevel-Tortorelli-D. O'Flaherty) State 78 36. 2011 (McMahon-Letz-Hogan-Panozzo-Graves) PND 78			State	76:53
26. 2011 (McMahon-Hevel-Rees-Von Borstel-Letz) PCI 77 27. 2006 (Sideras-Adamowski-Smith-Archer-Marbach) PND 77 28. 2001 (Kelly-Swiatkowski-K. O'Malley-Wojcik-Hankosky) PND 77 29. 2017 (Jacobs-Furmanek-Rodriguez-Calderon-R Sieczkowski) PND 77 30. 2009 (Verzbicas-Tortorelli-McMahon-Rees-Kordas) State 78 31. 2003 (Glaza-Adamowski-LaRocque-Murphy-Nolan) State 78 32. 2010 (D. Hevel-Rees-McMahon-Kordas-Tortorelli) PND 78 33. 2007 (Marbach-Dahleen-Meyer-Hevel-McNicholas) State 78 34. 1997 (Borling-Patchak-E. Boele-M. O'Malley-Pochopien) PND 78 35. 2008 (Dahleen-Meyer-Hevel-Tortorelli-D. O'Flaherty) State 78 36. 2011 (McMahon-Letz-Hogan-Panozzo-Graves) PND 78	24.	2012 (McMahon-Letz-Hogan-O'Callaghan-Prajka)	PND	77:14
27. 2006 (Sideras-Adamowski-Smith-Archer-Marbach) PND 77 28. 2001 (Kelly-Swiatkowski-K. O'Malley-Wojcik-Hankosky) PND 77 29. 2017 (Jacobs-Furmanek-Rodriguez-Calderon-R Sieczkowski) PND 77 30. 2009 (Verzbicas-Tortorelli-McMahon-Rees-Kordas) State 78 31. 2003 (Glaza-Adamowski-LaRocque-Murphy-Nolan) State 78 32. 2010 (D. Hevel-Rees-McMahon-Kordas-Tortorelli) PND 78 33. 2007 (Marbach-Dahleen-Meyer-Hevel-McNicholas) State 78 34. 1997 (Borling-Patchak-E. Boele-M. O'Malley-Pochopien) PND 78 35. 2008 (Dahleen-Meyer-Hevel-Tortorelli-D. O'Flaherty) State 78 36. 2011 (McMahon-Letz-Hogan-Panozzo-Graves) PND 78	25.	2008 (Dahleen-Hevel-McNicholas-Meyer-Tortorelli)	PND	77:16
28. 2001 (Kelly-Swiatkowski-K. O'Malley-Wojcik-Hankosky) PND 77 29. 2017 (Jacobs-Furmanek-Rodriguez-Calderon-R Sieczkowski) PND 77 30. 2009 (Verzbicas-Tortorelli-McMahon-Rees-Kordas) State 78 31. 2003 (Glaza-Adamowski-LaRocque-Murphy-Nolan) State 78 32. 2010 (D. Hevel-Rees-McMahon-Kordas-Tortorelli) PND 78 33. 2007 (Marbach-Dahleen-Meyer-Hevel-McNicholas) State 78 34. 1997 (Borling-Patchak-E. Boele-M. O'Malley-Pochopien) PND 78 35. 2008 (Dahleen-Meyer-Hevel-Tortorelli-D. O'Flaherty) State 78 36. 2011 (McMahon-Letz-Hogan-Panozzo-Graves) PND 78	26.	2011 (McMahon-Hevel-Rees-Von Borstel-Letz)	PCI	77:29
29. 2017 (Jacobs-Furmanek-Rodriguez-Calderon-R Sieczkowski) PND 77 30. 2009 (Verzbicas-Tortorelli-McMahon-Rees-Kordas) State 78 31. 2003 (Glaza-Adamowski-LaRocque-Murphy-Nolan) State 78 32. 2010 (D. Hevel-Rees-McMahon-Kordas-Tortorelli) PND 78 33. 2007 (Marbach-Dahleen-Meyer-Hevel-McNicholas) State 78 34. 1997 (Borling-Patchak-E. Boele-M. O'Malley-Pochopien) PND 78 35. 2008 (Dahleen-Meyer-Hevel-Tortorelli-D. O'Flaherty) State 78 36. 2011 (McMahon-Letz-Hogan-Panozzo-Graves) PND 78				77:40
30. 2009 (Verzbicas-Tortorelli-McMahon-Rees-Kordas) State 78 31. 2003 (Glaza-Adamowski-LaRocque-Murphy-Nolan) State 78 32. 2010 (D. Hevel-Rees-McMahon-Kordas-Tortorelli) PND 78 33. 2007 (Marbach-Dahleen-Meyer-Hevel-McNicholas) State 78 34. 1997 (Borling-Patchak-E. Boele-M. O'Malley-Pochopien) PND 78 35. 2008 (Dahleen-Meyer-Hevel-Tortorelli-D. O'Flaherty) State 78 36. 2011 (McMahon-Letz-Hogan-Panozzo-Graves)	28.	2001 (Kelly-Swiatkowski-K. O'Malley-Wojcik-Hankosky)	PND	77:54
31. 2003 (Glaza-Adamowski-LaRocque-Murphy-Nolan)State7832. 2010 (D. Hevel-Rees-McMahon-Kordas-Tortorelli)PND7833. 2007 (Marbach-Dahleen-Meyer-Hevel-McNicholas)State7834. 1997 (Borling-Patchak-E. Boele-M. O'Malley-Pochopien)PND7835. 2008 (Dahleen-Meyer-Hevel-Tortorelli-D. O'Flaherty)State7836. 2011 (McMahon-Letz-Hogan-Panozzo-Graves)PND78	29.	2017 (Jacobs-Furmanek-Rodriguez-Calderon-R Sieczkowski)	PND	77:59
32. 2010 (D. Hevel-Rees-McMahon-Kordas-Tortorelli) PND 78 33. 2007 (Marbach-Dahleen-Meyer-Hevel-McNicholas) State 78 34. 1997 (Borling-Patchak-E. Boele-M. O'Malley-Pochopien) PND 78 35. 2008 (Dahleen-Meyer-Hevel-Tortorelli-D. O'Flaherty) State 78 36. 2011 (McMahon-Letz-Hogan-Panozzo-Graves) PND 78			State	78:00
33. 2007 (Marbach-Dahleen-Meyer-Hevel-McNicholas)State7834. 1997 (Borling-Patchak-E. Boele-M. O'Malley-Pochopien)PND7835. 2008 (Dahleen-Meyer-Hevel-Tortorelli-D. O'Flaherty)State7836. 2011 (McMahon-Letz-Hogan-Panozzo-Graves)PND78	31.	2003 (Glaza-Adamowski-LaRocque-Murphy-Nolan)	State	78:13
 34. 1997 (Borling-Patchak-E. Boele-M. O'Malley-Pochopien) 35. 2008 (Dahleen-Meyer-Hevel-Tortorelli-D. O'Flaherty) 36. 2011 (McMahon-Letz-Hogan-Panozzo-Graves) 78 78 78 	32.	2010 (D. Hevel-Rees-McMahon-Kordas-Tortorelli)	PND	78:14
35. 2008 (Dahleen-Meyer-Hevel-Tortorelli-D. O'Flaherty) State 78 36. 2011 (McMahon-Letz-Hogan-Panozzo-Graves) PND 78	33.	2007 (Marbach-Dahleen-Meyer-Hevel-McNicholas)	State	78:24
36. 2011 (McMahon-Letz-Hogan-Panozzo-Graves) PND 78	34.	1997 (Borling-Patchak-E. Boele-M. O'Malley-Pochopien)	PND	78:27
	35.	2008 (Dahleen-Meyer-Hevel-Tortorelli-D. O'Flaherty)	State	78:28
37. 1980 (Parker-Close-Kaye-Curtis-B. Hahn) State 78	36.	2011 (McMahon-Letz-Hogan-Panozzo-Graves)	PND	78:30
	37.	1980 (Parker-Close-Kaye-Curtis-B. Hahn)	State	78:50

Lowest IHSA State Point Totals:

1. 2015 (S Torpy-Lehnhardt-C Torpy-Lukas-Brennan)	79
2. 2014 (Brennan-Burzinksi-C Torpy-S Torpy-Skucas)	138
3. 2006(Adamowski-Sideras-Smith-LaRocque-Marbach)	189
4. 2013 (Brennan-W Becker-Burzinski-S Torpy-C Torpy)	225
5. 1981(Kaye-D. Hahn-Close-Murphy-Curtis)	248
6. 2005 (Smith-LaRocque-Adamowski-Sideras-Marbach)	260
7. 2017 (Jacobs-R Sieczkowski-Calderon-Furmanek-B Giblin)	263
7. 2011 (McMahon-Rees-D Hevel-Panozzo-Von Borstel)	263



NEWS AND NOTES

Time Trial
Saturday, August, 18, 2018
78, sunny, humid, damp/some mud

COACH'S COMMENTS:

As we talked about on Friday, as we talked about all summer long, what we hoped to see most on Saturday was:

1. People taking care of each other 2. Taking risks and being bold. Taking care of each other means a lot of different things: getting to know each other, making sure we are on the right path, encouragement, a kick in the butt/honest feedback, and more. Taking risks does not mean the same thing as being stupid. It often means doing something you're a little afraid of doing. Believing in yourself and a positive outcome in a way that you haven't done before. One thing for sure, this season, we are not going to be afraid to do things we're afraid of.

From the outset of the day, we saw people taking care of each other. Teams were in unison. Whole Lotta Walter White was a great example of this—guys were in white all week and they were together. They were ready to consume the competition. Adam's Apple stepped out to be bold by getting our new principal, Ms. Tyrell, out to the meet. That's great stuff. Their recruitment of Grant Giblin—even though there were two Giblins on two other teams—turned out to be a game changer as well. The sketch artist for Cort for "Where's Cort Copper" was probably my favorite specific piece of the color wars theatrics. And the Sak of Potatoes were all on board and served some great food. Molasses turned out not to be all that slow—taking second place...but a talking booth that didn't have our biggest talker on the team: Connor Devlin?!? Let's remember the power of our enthusiasm. This can—and should—translate to the rest of our season. Choose enthusiasm. Choose to care.

After the color wars fun, it was time to engage in a race I anticipate for months. I have set up this course on an early Saturday morning in August every year for a decade and a half. It is usually check in time after a summer of training. We saw some people stepping out to be bold right away. It was an aggressive opening and soon after. Griff Lehnhardt decided to go ahead and take the lead. Why not? This is what we are there to do. You cannot have a breakthrough by running safe. Last year called I quoted from a book called Peak: Secrets from the New Science of Expertise, by Anders Ericsson. Griff is a perfect example of living this concept: "The reason that most people don't possess these extraordinary physical capabilities isn't because they don't have the capacity for them, but rather because they're satisfied to live in the comfortable rut of homeostasis and never do the work that is required to get out of it. They love in the world of 'good enough." Let's make sure we never allow ourselves to dwell in the world of good enough. Yes, it's usually not an issue of physical capability, rather it's a an issue of self-imposed limitations. In speaking of this concept, Ahmed Alhayek is a perfect example of this as well. I have been talking for a while about how impressed I am with Ahmed. The thing that I observed right away with Ahmed is his relationship with practice. We all have a relationship with practice—how we feel about it, how attentive we are toward it, how intense we are as we go about sometimes mundane tasks. I noticed Ahmed last year. While he was an average runner, he had an elite relationship with practice. I've been around long enough to know that that is what matters far more than a natural gift. Sure enough, a year later, Ahmed has emerged as one of our best runners already. This is not going to stop as long as his relationship with practice continues to be elite. He has dropped over three minutes in a single year and he is just getting warmed up. Grant Giblin continues to be so impressive. He's already one of our best runners and competes like a champion. It's going to be fun to watch him. Another guy who stuck out was Jeffrey Spaargaren who came into the season this year much more prepared than last year and it showed in his racing (nearly two minutes faster from junior to senior year!). It shows what a summer of commitment does for you in this sport. The freshmen starting pouring in and they have a solid group of guys who can work to be great. Brock Rice fought his way back in the race to lead our freshmen. Sean Marquardt was off on this day but hung in there and Declan Tunney had one of the races of the day. I always say that anyone who break 20:00 as freshman is super impressive in this race. Declan, just out for two weeks now, looks to have a lot of promise for this team. I'm excited he's out. Jackson Fornek was right behind him, also under 20:00. I've been impressed with him. Owen Harty also right behind Jackson, then the Durkins. This group can do some damage and it will be fun to race the freshmen race next weekend at the Lyons Invitational.

Overall, I thought our F/S group was super strong with 8 of our first 20 runners being sophomores followed by a strong group of freshmen starting in the 19s. Our varsity has the potential to be a trophy team for sure. I see four guys under 15:00 right now. We need to bridge the gap from 4 to 5 and then we go from NXR to NXN. It's really exciting. No one will see us coming. We're going to rattle some cages.

TIDBITS: >>Support Squad begins this week THANK YOU TO THE PARENTS AND RUNNERS FOR THE WONDERFUL BREAKFAST ON SATURDAY!!!

WHAT'S NEXT: Pre-SWSC, Tues, Aug 21

WHA	T'S NEXT:	Pre-SW	SC, Tues	, Aug 21.					
		Time			17 (72, dry, ideal)		Time		2017
(72, dr	<u>∕, ideal</u>						 ,		
_								•	
1.	W Giblin	15:42		16:51					
2.	Rodriguez	15:50		16:15		55. Skrocki	24:37		
3.	Calderon	15:54		15:55		56. J Hladish	24:42		
4.	B Giblin	15:54		16:51		57. Karp	24:52	23:55	
5.	Devlin	16:20		17:15		58. J Crotty	25:01		
6.	E Slack	16:26		16:49	•	59. Weiss	25:33		
7.	Lehnhardt	16:27		17:05		60. Vales	25:50		
8.	Walter	16:33		17:11		61. G Crotty	27:05		
9.	Alhayek	16:41		19:57		62. S Judd	27:32		
	Is Tineh	16:52				63. Haenke	27:34		
	Miller	16:54		17:30		64. Smolenski	27:52		
	G Giblin		16:55		18:36	65. Abubaker	28:00		
	T Sieczkowski	17:20		18:09		66. Fattash	28:25		
	Cosler	17:24		18:25		67. G Pittacora	28:57		
	McGrath	17:27		19:23		68. Montoya	34:02		
	Spaaargaren	17:48		19:36			•		
	Coleman	18:07		19:36					
	Chaundry	18:30		21:24					
	Hauter	18:30		22:53					
	Molloy	18:40		21:00		•			
	Hernandez	18:41		18:22					
	Sak	18:47		20:02					
	Pittacora	18:51		19:31					
	Mathas	19:17							
	Rice	19:20							
	Ch Pearson	19:21	40.05	19:58					
	lb Tineh	40.50	19:25						
	Marquardt	19:50							
	Claure	19:50		20:32					
	Tunney	19:51		40.00		•			
	Bruce	19:52		19:30					
	Cunningham	19:53		18:29					
	Co Pearson	19:56		25:13					
	Fornek	19:57							
	Williams	19:59		24:36					
	Lane	19:59		19:35					
	Harty	20:05							
	J Slack	20:06		04.55					
	Carlson	20:08		21:55					
	Carollo	20:09	,	20:02	,				
	Ava Giblin White	20:48		21:50					
	Kenes	21:06		20.42					
		21:20		20:43					
	Bukiri	21:24		17:56					
	O Durkin	21:28	21.44						
	J Durkin Kupczyk	21:44	21:41						
	Kupczyk Kronenberger	21:44							
	Burns	22:17		22:10					
	Kircher	23:06	•	ZZ. IU					
	Hester	23:17							•
	A Durkin	23:21					•		
	Rohan	24:10							
	M Hladish	24:37				•			
J7.	i nadion	_ 1 .01							•

NEWS AND NOTES

Pre-SWSC

Lockport--campus Tuesday, August, 21, 2018 78, calm, beautiful

COACH'S COMMENTS: What a great sight to see the Sandburg uniforms back in actions after a three month lavoff. When you throw that jersey on you are representing a great tradition with a lot of people behind you. Our F/S guys got after it right away and blitzed to the front line. Ismail Tineh, Ahmed Alhayek, Jacob Coleman and Tommy Sieczkowski were going at it right away. Coleman was clearly on his way to a great race but tweaked his hamstring late in the race. He had clearly taken a big risk and it was about to pay off. It will pay off before this season is over. Meanwhile, Tineh was rolling out front in an impressive solo effort. Alhayek was equally impressive, but had a different battle at hand: he had to battle back against two guys. Ahmed's impressive toughness showcased itself once again: he managed to focus on the two runners and rally an effort to make a move. Once in front of them, he stayed on the gas to disallow them back into the race. Tough move. Indy Hauter was also looking strong and tough and is clearly a great sophomore level runner for us. Sean Marquardt had a big comeback race after Saturday's struggle. The second half of Marquardt's race was phenomenal. Every time I saw him, he was moving up in position, never settling. Colin Pearson had another great race and is much improved from last year. He's off to a great start this season. In the varsity race, he had four guys up front again. Nico Calderon seemed like he was getting dropped but rallied back and didn't allow the gap to grow at all. It's that kind of non-stop competing until it's over that makes all the difference. Griffin Lehnhardt turned in a great performance, going about it a bit differently than Saturday, which is exactly what we should be doing right now: taking risks in difference ways and developing multiple tools. Griffin kept grinding and passing. If we can bridge that gap to our #4 a little more, we're in good shape. Meanwhile, our first four need to keep those front runners much closer. No one should be putting that kind of gap on us. Diego Hernandez looked good in this one—I couldn't help but wonder how good he would be with a full summer of training. Overall, I feel like both levels are in a good spot: we have some good things happening, but we are going to need to work to get better. The wonderful thing about this is that the season is in our own hands. We have control over our destiny.

WHAT'S NEXT: Lyons Invitational: Freshman(all freshmen), Sophomore(all sophomores), Open(all juniors/seniors not in varsity race) and Varsity races (7 only). Saturday, September 1. Soph Results: 1. Sandburg—34 2. LWW—66 3. Lockport--102 4. LWE--130 5. LWC—147

- 6. Andrew—150 7. Bradley—152 8. Bolingbrook—160 9. Stagg—258 10. HF--258
- 1. Tineh—17:07
- 2. Alhayek-17:34
- 7. Sieczkowski—18:06
- 11. Marquardt—18:43
- 13. Chaundry—19:00
- 20. Hauter—19:31
- 21. Molloy-19:33
- 31. Rice-20:06
- 35. Co Pearson—20:11
- 40. Harty-20:36
- 42. O Durkin—20:45
- 43. Fornek-20:47
- 48. J Durkin—20:57
- 74. White—22:02
- 79. Hester-22:22
- 81. Kupczyk—22:30
- 82. Kirby—22:38
- 84. Kircher-22:39
- 94. Skrocki—23:27
- 109. Carroll-24:17
- 120. J Hladish—25:02
- 130. Vales-26:22
- 135. M Hladish—27:16

- 138. Weiss—27:27
- 146. Smolenski-28:41
- 149. Haenke-29:58

Varsity:

- 1. **Sandburg—29** 2. Lockport—84 3. LWC—102 4. LWE—125 5. LWW—130 6. Bradley—147 7. Stagg—176 8. Bolingbrook—201 9. Andrew—206 10. HF—277
- 3. B Giblin-16:13
- 4. W Giblin-16:13
- 5. Rodriguez—16:19
- 7. Calderon—16:21
- 10. Lehnhardt—16:45
- 12. E Slack—16:53
- 13. Devlin—17:00
- 18. Walter-17:18
- 22. Miller—17:27
- 26. McGrath—17:54
- 34. Cosler—18:14
- 36. Spaargaren—18:17
- 47. Sak—18:49
- 48. Hernandez—18:53
- 51. Pittacora—19:11
- 55. Mathas—19:19
- 59. Ch Pearson—19:33
- 71. Bruce—20:16
- 72. Claure-20:17
- 73. Lane—20:19
- 80. Carlson-20:31
- 85. Williams—20:48
- 92. Carollo-21:12
- 93. J Slack-21:19
- 97. Kenes—21:29
- 105. Cunningham—21:51
- 122. Burns—22:47
- 134. Karp—24:18
- 150. Abubaker—26:43

SWSC Pre-Conference Meet

August 21, 2018

www.raceresultsplus.com River City Race Management

Overall Finish List - Boys

Boys F/S

All Runners

0'all	Adj	Dib Va	Name	Wann.	mino.	Dago
Place	PIACE	Bib No	Name	Team	<u>Time</u>	Pace
1	1	649	Ismail Tineh	Sandburg	17:07.9	5:42/M
2	2	596	•	Sandburg	17:34.3	
3	3	569	Devan Callahan	Lockport Township	17:50.9	
4	4 5	591		Lockport Township	17:57.7	
5 6	6	369	Nolan Rodgers Brendan Dalcanton	Lincoln-Way East BBCHS	18:03.7 18:03.7	
7	7	643	Tommy Sieczkowski	Sandburg	18:06.6	
8	8	527	Ryan Bobby	Lincoln-Way West	18:20.5	· ·
9	9	533	Auchstetter Jack	Lincoln-Way West	18:31.0	
10	10	439	Caden Simone	Lincoln-Way Central HS	18:34.0	6:11/M
11	11	630	Sean Marquardt	Sandburg	18:43.7	
12	12	551	Macie Robert	Lincoln-Way West	18:47.5	
13	13	606	Niall Chaundry	Sandburg	19:00.1	
14 15	14 15	547 436	Reyes Nicolas Jay Parker	Lincoln-Way West Lincoln-Way Central HS	19:09.2 19:11.6	
16	16	703	Collin Landers	Victor J. Andrew	19:17.8	-
17	17	720	Luke Snedden	Victor J. Andrew	19:18.0	_
18	18	407	Jeron Burns	Homewood FLossmoor	19:29.7	
19	19	404	Connor Wasick	Bolingbrook High School	19:30.9	
20	20	618	Indy Hauter	Sandburg	19:31.5	6:30/M
21	21	635	•	Sandburg	19:33.4	• .
22	22	503	Steve Roberts	Lincoln-Way East	19:33.6	•
23	23	535	Cogan Jackson	Lincoln-Way West	19:34.0	
24 25	24 25	388 403	Joshua Beechler Brett Wasick	Bolingbrook High School Bolingbrook High School	19:36.3 19:44.5	
26	26	578	Joel Gonzalez	Lockport Township	19:51.9	
27	27	363	Matt Anderson	BBCHS	19:53.5	
28	28	531	Thompson Emmett	Lincoln-Way West	19:56.5	
29	29	460	Nolan Enright	Lincoln-Way East	20:00.2	6:40/M
30	30	707	Ryan Marynowski	Victor J. Andrew	20:04.1	6:41/M
31	(> 7)	639		Sandburg	20:06.8	
32	31	340	Gabe Duda	Amos Alonzo Stagg	20:07.8	
33 34	32 33	372 496	Grant Fouts Ryan O'Conner	BBCHS	20:10.4 20:11.7	
35	(> 7)	637	Colin Pearson	Lincoln-Way East Sandburg	20:11.7	
36	34	748	John Szwab	Lockport Township	20:15.0	
37	35	743		Lockport Township	20:17.6	
38	36	382	Cal Mulder	BBCHS	20:20.4	6:47/M
39		· 440	Jack Starklauf	Lincoln-Way Central, HS	20:25.7	
40	(> 7)	617	Owen Harty	Sandburg	20:36.9	
41	38	528	Pearl Caden	Lincoln-Way West	20:42.4	
42 43	(> 7) (> 7)	613 614	Oliver Durkin Jackson Fornek	Sandburg Sandburg	20:45.5	
44	(> 7)	543	Korpitz Michael	Lincoln-Way West	20:49.8	
45	(> 7)	529	Noland Clay	Lincoln-Way West	20:52.7	
-46	39	425	Andrew Flais	Lincoln-Way Central HS	20:54.4	6:58/M
47	40	698	Nathan Haynie	Victor J. Andrew	20:55.1	6:58/M
48	(> 7)	612	John Durkin	Sandburg	20:57.2	6:59/M
49	41	450	Blake Carlson	Lincoln-Way East	21:00.2	7:00/M
50	42 43	584	John Kajmowicz Richard Flores	Lockport Township	21:01.6 21:02.9	7:00/M
51 52	44	396	Charles McIntyre	Lincoln-Way East Bolingbrook High School	21:02.5	7:01/M 7:02/M
53	45	357	Nick Skweres	Amos Alonzo Stagg	21:08.7	7:03/M
54	46	427	Ryan Flais	Lincoln-Way Central HS	21:09.4	7:03/M
55	47	694	Matt Garcia	Victor J. Andrew	21:12.2	7:04/M
56	48	399	Arturo Rodriguez	Bolingbrook High School	21:12.8	7:04/M
57	49	458		Lincoln-Way East	21:13.1	7:04/M
58	(> 7)		Knutson Nathaniel Zach Erickson	Lincoln-Way West Lincoln-Way East	21:14.1	7:05/M 7:05/M
59 60	(> 7) (> 7)	461 464	Jacob Fisher	Lincoln-Way East Lincoln-Way East	21:16.3 21:16.6	
61	50	404	William Brooks	Homewood FLossmoor	21:10.0	7:05/M 7:06/M
62	51	380		BBCHS	21:23.1	7:08/M

63	52	589	Collin Lippe	Lockport Township	21:27.3	
64 65	53 (> 7)	438 540	Sarthak Shah Scheer John	Lincoln-Way Central HS Lincoln-Way West	21:31.8 21:33.1	
66	(> 7)	530	Fish Daniel	Lincoln-Way West	21:33.1	
67	(> 7)	572	Brian Capdeville	Lockport Township	21:37.4	
68 69	54 55	724 389	Drew Vranicar Micah Booth	Victor J. Andrew Bolingbrook High School	21:39.6 21:42.4	7:13/M 7:14/M
70	(> 7)	513	Hayden Stairs	Lincoln-Way East	21:42.9	
71	(> 7)	553	Willis Ryan	Lincoln-Way West	21:53.9	7:18/M
72 73	(> 7) 56	539 690	Martin Joey Aidan Bressanelli	Lincoln-Way West Victor J. Andrew	21:58.1 21:59.5	
74	(> 7)	654	Noah White	Sandburg	22:02.7	
75	(> 7)	691	Anthony Castillo	Victor J. Andrew	22:03.5	7:21/M
76 77	57 (> 7)	381 486	Justin Martin Zach Martino	BBCHS Lincoln-Way East	22:13.6 22:14.2	
78	(> 7)	537	Gryga Jake	Lincoln-Way West	22:14.2	
79	(> 7)	620	Cameron Hester	Sandburg	22:22.5	7:27/M
80 81	(> 7) (> 7)	519 627	Nathan Wall Will Kupczyk	Lincoln-Way East Sandburg	22:29.0	
82	(< 5)	681	Jashawn Reed	Thornwood	22:30.9 22:33.0	
83	(> 7)	625	Sean Kirby	Sandburg	22:38.1	7:33/M
84 85	(> 7) 58	626 348	Tim Kircher	Sandburg	22:39.0	
86	59	413	Luisse Iringan Adam Kramer	Amos Alonzo Stagg Homewood FLossmoor	· 22:43.4 22:44.1	7:34/M 7:35/M
87	(> 7)	692	Sean Cuba	Victor J. Andrew	22:46.5	
88 89	(> 7)	521 462	Mesfin Zabrocki Andrew Ernst	Lincoln-Way East	22:49.7	
90	(> 7) (> 7)	538	Ryan Jake	Lincoln-Way East Lincoln-Way West	23:03.7 23:04.1	
91	(> 7)	541	Boswell Joshua	Lincoln-Way West	23:08.2	
92 93	(> 7)	451 552	Rohan Chaudhary Stripeik Ryan	Lincoln-Way East	23:08.3	7:43/M
94	(> 7) (> 7)	644	Bobby Skrocki	Lincoln-Way West Sandburg	23:08.8 23:27.7	
95	60	332	Aidan Baker	Amos Alonzo Stagg	23:38.7	7:53/M
96 97	61 (> 7)	422	Nicholas Chesla	Lincoln-Way Central HS	23:38.9	7:53/M
98	(> 7)	556 500	Griffin Vaughn Luke Pomes	Lincoln-Way West Lincoln-Way East	23:40.9 23:42.6	
99	(> 7)	722	Michael Teneyuque	Victor J. Andrew	23:43.2	
100	(> 7)	549	Branch Payton	Lincoln-Way West	23:46.3	7:55/M
0'all	Adj	n/h w.	39			_
Place	Place	RTD NO	Name	Team		Pace
					Time	
101	62	387	Isaiah Swilley	BBCHS	23:51.3	7:57/M
101 102 103	62 (> 7) 63		Isaiah Swilley Isaac Bratt	BBCHS Lockport Township	23:51.3	7:57/M 7:58/M
102 103 104	(> 7) 63 (> 7)	387 567 417 494	Isaiah Swilley	BBCHS	23:51.3	7:57/M
102 103 104 105	(> 7) 63 (> 7) (> 7)	387 567 417 494 721	Isaiah Swilley Isaac Bratt Michael Shelley Noah Mize Josh Subang	BBCHS Lockport Township Homewood FLossmoor Lincoln-Way East Victor J. Andrew	23:51.3 23:53.3 24:01.6 24:11.8 24:12.6	7:57/M 7:58/M 8:00/M 8:04/M 8:04/M
102 103 104	(> 7) 63 (> 7)	387 567 417 494	Isaiah Swilley Isaac Bratt Michael Shelley Noah Mize	BBCHS Lockport Township Homewood FLossmoor Lincoln-Way East Victor J. Andrew Victor J. Andrew	23:51.3 23:53.3 24:01.6 24:11.8 24:12.6 24:16.1	7:57/M 7:58/M 8:00/M 8:04/M 8:04/M 8:05/M
102 103 104 105 106 107 108	(> 7) 63 (> 7) (> 7) (> 7) (> 7) 64	387 567 417 494 721 714 514 358	Isaiah Swilley Isaac Bratt Michael Shelley Noah Mize Josh Subang Connor Owsianiak Jared Streans Sam Sobieszczyk	BBCHS Lockport Township Homewood FLossmoor Lincoln-Way East Victor J. Andrew	23:51.3 23:53.3 24:01.6 24:11.8 24:12.6	7:57/M 7:58/M 8:00/M 8:04/M 8:04/M
102 103 104 105 106 107 108 109	(> 7) 63 (> 7) (> 7) (> 7) (> 7) 64 (> 7)	387 567 417 494 721 714 514 358 604	Isaiah Swilley Isaac Bratt Michael Shelley Noah Mize Josh Subang Connor Owsianiak Jared Streans Sam Sobieszczyk Danny Carroll	BBCHS Lockport Township Homewood FLossmoor Lincoln-Way East Victor J. Andrew Victor J. Andrew Lincoln-Way East Amos Alonzo Stagg Sandburg	23:51.3 23:53.3 24:01.6 24:11.8 24:12.6 24:16.1 24:16.5 24:17.0 24:17.8	7:57/M 7:58/M 8:00/M 8:04/M 8:05/M 8:05/M 8:05/M 8:06/M 8:06/M
102 103 104 105 106 107 108 109	(> 7) 63 (> 7) (> 7) (> 7) (> 7) (> 7) 64 (> 7) (> 7)	387 567 417 494 721 714 514 358	Isaiah Swilley Isaac Bratt Michael Shelley Noah Mize Josh Subang Connor Owsianiak Jared Streans Sam Sobieszczyk Danny Carroll Manny Tsoukatos	BBCHS Lockport Township Homewood FLossmoor Lincoln-Way East Victor J. Andrew Victor J. Andrew Lincoln-Way East Amos Alonzo Stagg Sandburg Lincoln-Way East	23:51.3 23:53.3 24:01.6 24:11.8 24:12.6 24:16.1 24:16.5 24:17.0 24:17.8	7:57/M 7:58/M 8:00/M 8:04/M 8:04/M 8:05/M 8:05/M 8:06/M 8:06/M 8:06/M
102 103 104 105 106 107 108 109 110 111	(> 7) 63 (> 7) (> 7) (> 7) (> 7) (> 7) (> 7) (> 7) (> 7)	387 567 417 494 721 714 514 358 604 516 700 545	Isaiah Swilley Isaac Bratt Michael Shelley Noah Mize Josh Subang Connor Owsianiak Jared Streans Sam Sobieszczyk Danny Carroll Manny Tsoukatos Nick Jreisat Mcclelland Myles	BBCHS Lockport Township Homewood FLossmoor Lincoln-Way East Victor J. Andrew Victor J. Andrew Lincoln-Way East Amos Alonzo Stagg Sandburg Lincoln-Way East Victor J. Andrew Lincoln-Way East Victor J. Andrew Lincoln-Way West	23:51.3 23:53.3 24:01.6 24:11.8 24:12.6 24:16.1 24:16.5 24:17.0 24:17.8 24:18.2 24:21.7 24:30.9	7:57/M 7:58/M 8:00/M 8:04/M 8:04/M 8:05/M 8:05/M 8:06/M 8:06/M 8:06/M 8:07/M
102 103 104 105 106 107 108 109 110 111 112	(> 7) 63 (> 7) (> 7) (> 7) (> 7) (> 7) (> 7) (> 7) (> 7) (> 7)	387 567 417 494 721 714 358 604 516 700 545 341	Isaiah Swilley Isaac Bratt Michael Shelley Noah Mize Josh Subang Connor Owsianiak Jared Streans Sam Sobieszczyk Danny Carroll Manny Tsoukatos Nick Jreisat Mcclelland Myles John Farley	BBCHS Lockport Township Homewood FLossmoor Lincoln-Way East Victor J. Andrew Victor J. Andrew Lincoln-Way East Amos Alonzo Stagg Sandburg Lincoln-Way East Victor J. Andrew Lincoln-Way West Amos Alonzo Stagg	23:51.3 23:53.3 24:01.6 24:11.8 24:12.6 24:16.1 24:16.5 24:17.0 24:17.8 24:18.2 24:21.7 24:30.9	7:57/M 7:58/M 8:00/M 8:04/M 8:04/M 8:05/M 8:05/M 8:06/M 8:06/M 8:06/M 8:10/M 8:10/M
102 103 104 105 106 107 108 109 110 111	(> 7) 63 (> 7) (> 7) (> 7) (> 7) (> 7) (> 7) (> 7) (> 7)	387 567 417 494 721 714 514 358 604 516 700 545	Isaiah Swilley Isaac Bratt Michael Shelley Noah Mize Josh Subang Connor Owsianiak Jared Streans Sam Sobieszczyk Danny Carroll Manny Tsoukatos Nick Jreisat Mcclelland Myles	BBCHS Lockport Township Homewood FLossmoor Lincoln-Way East Victor J. Andrew Victor J. Andrew Lincoln-Way East Amos Alonzo Stagg Sandburg Lincoln-Way East Victor J. Andrew Lincoln-Way West Amos Alonzo Stagg Lincoln-Way East	23:51.3 23:53.3 24:01.6 24:11.8 24:12.6 24:16.1 24:16.5 24:17.0 24:17.8 24:18.2 24:21.7 24:30.9 24:39.6 24:41.6	7:57/M 7:58/M 8:00/M 8:04/M 8:05/M 8:05/M 8:06/M 8:06/M 8:06/M 8:10/M 8:13/M 8:14/M
102 103 104 105 106 107 108 109 110 111 112 113 114 115	(> 7) 63 (> 7) (> 7)	387 567 417 494 721 714 358 604 516 700 545 341 445 717 548	Isaiah Swilley Isaac Bratt Michael Shelley Noah Mize Josh Subang Connor Owsianiak Jared Streans Sam Sobieszczyk Danny Carroll Manny Tsoukatos Nick Jreisat Mcclelland Myles John Farley Ryan Ball Luke Reiter Dynia Nolan	BBCHS Lockport Township Homewood FLossmoor Lincoln-Way East Victor J. Andrew Victor J. Andrew Lincoln-Way East Amos Alonzo Stagg Sandburg Lincoln-Way East Victor J. Andrew Lincoln-Way West Amos Alonzo Stagg Lincoln-Way East Victor J. Andrew Lincoln-Way East Victor J. Andrew Lincoln-Way West Lincoln-Way West	23:51.3 23:53.3 24:01.6 24:11.8 24:12.6 24:16.1 24:16.5 24:17.0 24:17.8 24:18.2 24:21.7 24:30.9 24:39.6 24:41.6 24:41.6	7:57/M 7:58/M 8:00/M 8:04/M 8:04/M 8:05/M 8:06/M 8:06/M 8:06/M 8:07/M 8:10/M 8:14/M 8:14/M 8:14/M
102 103 104 105 106 107 108 109 111 112 113 114 115 116	(> 7) 63 (> 7) (> 7)	387 567 417 494 721 714 514 358 601 545 341 445 717 717 592	Isaiah Swilley Isaac Bratt Michael Shelley Noah Mize Josh Subang Connor Owsianiak Jared Streans Sam Sobieszczyk Danny Carroll Manny Tsoukatos Nick Jreisat Mcclelland Myles John Farley Ryan Ball Luke Reiter Dynia Nolan Timothy Nielsen	BBCHS Lockport Township Homewood FLossmoor Lincoln-Way East Victor J. Andrew Victor J. Andrew Lincoln-Way East Amos Alonzo Stagg Sandburg Lincoln-Way East Victor J. Andrew Lincoln-Way West Amos Alonzo Stagg Lincoln-Way East Victor J. Andrew Lincoln-Way East Victor J. Andrew Lincoln-Way West Lockport Township	23:51.3 23:53.3 24:01.6 24:11.8 24:12.6 24:16.1 24:16.5 24:17.0 24:17.8 24:18.2 24:21.7 24:30.9 24:39.6 24:41.6 24:43.0 24:43.0	7:57/M 7:58/M 8:00/M 8:04/M 8:04/M 8:05/M 8:05/M 8:06/M 8:06/M 8:07/M 8:10/M 8:114/M 8:14/M 8:15/M 8:16/M
102 103 104 105 106 107 108 109 110 111 112 113 114 115	(> 7) 63 (> 7) (> 7)	387 567 417 494 721 714 358 604 516 700 545 341 445 717 548	Isaiah Swilley Isaac Bratt Michael Shelley Noah Mize Josh Subang Connor Owsianiak Jared Streans Sam Sobieszczyk Danny Carroll Manny Tsoukatos Nick Jreisat Mcclelland Myles John Farley Ryan Ball Luke Reiter Dynia Nolan	BBCHS Lockport Township Homewood FLossmoor Lincoln-Way East Victor J. Andrew Victor J. Andrew Lincoln-Way East Amos Alonzo Stagg Sandburg Lincoln-Way East Victor J. Andrew Lincoln-Way West Amos Alonzo Stagg Lincoln-Way East Victor J. Andrew Lincoln-Way East Victor J. Andrew Lincoln-Way West Lincoln-Way West	23:51.3 23:53.3 24:01.6 24:11.8 24:12.6 24:16.5 24:16.5 24:17.0 24:17.8 24:18.2 24:21.7 24:30.9 24:39.6 24:41.6 24:43.0 24:45.7	7:57/M 7:58/M 8:00/M 8:04/M 8:05/M 8:05/M 8:06/M 8:06/M 8:06/M 8:10/M 8:13/M 8:14/M 8:14/M 8:15/M 8:15/M 8:17/M
102 103 104 105 106 107 108 109 110 111 112 113 114 115 116 117 118	(> 7) 63 (> 7) (> 7)	387 5417 494 721 714 358 516 700 545 341 717 548 592 473 621	Isaiah Swilley Isaac Bratt Michael Shelley Noah Mize Josh Subang Connor Owsianiak Jared Streans Sam Sobieszczyk Danny Carroll Manny Tsoukatos Nick Jreisat Mcclelland Myles John Farley Ryan Ball Luke Reiter Dynia Nolan Timothy Nielsen Rob Hahn Connor Gedmin Jonah Hladish	BBCHS Lockport Township Homewood FLossmoor Lincoln-Way East Victor J. Andrew Victor J. Andrew Lincoln-Way East Amos Alonzo Stagg Sandburg Lincoln-Way East Victor J. Andrew Lincoln-Way West Amos Alonzo Stagg Lincoln-Way East Victor J. Andrew Lincoln-Way West Lockport Township Lincoln-Way East Amos Alonzo Stagg Sandburg Sandburg	23:51.3 23:53.3 24:01.6 24:11.8 24:12.6 24:16.1 24:16.5 24:17.0 24:17.8 24:18.2 24:21.7 24:30.9 24:39.6 24:43.0 24:45.7 24:47.1 24:52.1 24:52.1	7:57/M 7:58/M 8:00/M 8:04/M 8:05/M 8:05/M 8:06/M 8:06/M 8:06/M 8:10/M 8:13/M 8:14/M 8:14/M 8:15/M 8:17/M 8:17/M 8:17/M 8:17/M
102 103 104 105 106 107 108 109 110 111 112 113 114 115 116 117 118 119 120 121	(> 7) 63 (> 7) (> 7)	387 567 417 494 721 714 516 516 700 545 717 717 548 473 445 473 447 448	Isaiah Swilley Isaac Bratt Michael Shelley Noah Mize Josh Subang Connor Owsianiak Jared Streans Sam Sobieszczyk Danny Carroll Manny Tsoukatos Nick Jreisat Mcclelland Myles John Farley Ryan Ball Luke Reiter Dynia Nolan Timothy Nielsen Rob Hahn Connor Gedmin Jonah Hladish Ian Blankenburg	BBCHS Lockport Township Homewood FLossmoor Lincoln-Way East Victor J. Andrew Victor J. Andrew Lincoln-Way East Amos Alonzo Stagg Sandburg Lincoln-Way East Victor J. Andrew Lincoln-Way West Amos Alonzo Stagg Lincoln-Way East Victor J. Andrew Lincoln-Way East Victor J. Andrew Lincoln-Way East Lockport Township Lincoln-Way East Amos Alonzo Stagg Sandburg Lincoln-Way East	23:51.3 23:53.3 24:01.6 24:11.8 24:12.6 24:16.1 24:16.5 24:17.0 24:17.8 24:18.2 24:21.7 24:39.6 24:41.6 24:43.0 24:43.0 24:43.0 24:45.7 24:52.1 24:52.1	7:57/M 8:00/M 8:04/M 8:04/M 8:05/M 8:05/M 8:06/M 8:06/M 8:07/M 8:10/M 8:114/M 8:14/M 8:15/M 8:17/M 8:17/M 8:21/M 8:21/M
102 103 104 105 106 107 108 109 110 111 112 113 114 115 116 117 118	(> 7) 63 (> 7) (> 7)	387 5417 494 721 714 358 516 516 7005 341 717 549 445 717 549 473 445 473 444 446	Isaiah Swilley Isaac Bratt Michael Shelley Noah Mize Josh Subang Connor Owsianiak Jared Streans Sam Sobieszczyk Danny Carroll Manny Tsoukatos Nick Jreisat Mcclelland Myles John Farley Ryan Ball Luke Reiter Dynia Nolan Timothy Nielsen Rob Hahn Connor Gedmin Jonah Hladish Ian Blankenburg Anthony Flores	BBCHS Lockport Township Homewood FLossmoor Lincoln-Way East Victor J. Andrew Victor J. Andrew Lincoln-Way East Amos Alonzo Stagg Sandburg Lincoln-Way East Victor J. Andrew Lincoln-Way West Amos Alonzo Stagg Lincoln-Way East Victor J. Andrew Lincoln-Way East Victor J. Andrew Lincoln-Way East Victor J. Sandrew Lincoln-Way East Lincoln-Way West Lockport Township Lincoln-Way East Amos Alonzo Stagg Sandburg Lincoln-Way East Lincoln-Way East Lincoln-Way East Lincoln-Way East Lincoln-Way East	23:51.3 23:53.3 24:01.6 24:11.8 24:12.6 24:16.1 24:16.5 24:17.0 24:17.8 24:18.2 24:21.7 24:39.6 24:41.6 24:43.0 24:452.1 24:52.1 24:52.4 25:02.6 25:24.9	7:57/M 8:05/M 8:04/M 8:04/M 8:05/M 8:05/M 8:06/M 8:06/M 8:06/M 8:10/M 8:13/M 8:14/M 8:14/M 8:15/M 8:17/M 8:17/M 8:21/M 8:28/M 8:28/M
102 103 104 105 106 107 108 110 111 112 113 114 115 116 117 118 119 120 121 122 123 124	(> 7) 63 (> 7) (>	387 567 417 4194 721 714 358 504 516 700 545 717 548 445 717 548 448 462 448 467 447	Isaiah Swilley Isaac Bratt Michael Shelley Noah Mize Josh Subang Connor Owsianiak Jared Streans Sam Sobieszczyk Danny Carroll Manny Tsoukatos Nick Jreisat Mcclelland Myles John Farley Ryan Ball Luke Reiter Dynia Nolan Timothy Nielsen Rob Hahn Connor Gedmin Jonah Hladish Ian Blankenburg Anthony Flores Patrick Mugg Payton Blachard	BBCHS Lockport Township Homewood FLossmoor Lincoln-Way East Victor J. Andrew Victor J. Andrew Lincoln-Way East Amos Alonzo Stagg Sandburg Lincoln-Way East Victor J. Andrew Lincoln-Way West Amos Alonzo Stagg Lincoln-Way West Lincoln-Way East Victor J. Andrew Lincoln-Way East Victor J. Stagg Lincoln-Way East Lockport Township Lincoln-Way East Amos Alonzo Stagg Sandburg Lincoln-Way East Lincoln-Way East Lincoln-Way East Bolingbrook High School Lincoln-Way East	23:51.3 23:53.3 24:01.6 24:11.8 24:12.6 24:16.5 24:16.5 24:17.0 24:17.8 24:18.2 24:21.7 24:39.6 24:41.6 24:43.0 24:45.7 24:45.7 24:52.1 24:52.1 24:52.4 25:02.6 25:29.7	7:57/M 7:57/M 8:00/M 8:04/M 8:05/M 8:05/M 8:06/M 8:06/M 8:06/M 8:10/M 8:13/M 8:14/M 8:14/M 8:15/M 8:17/M 8:17/M 8:21/M 8:21/M 8:21/M
102 103 104 105 106 107 108 109 110 111 112 113 114 115 116 117 118 120 121 122 123 124 125	(> 7) 63 (> 7) (>	387 567 417 494 721 714 358 604 516 545 747 341 445 748 446 448 446 397 479	Isaiah Swilley Isaac Bratt Michael Shelley Noah Mize Josh Subang Connor Owsianiak Jared Streans Sam Sobieszczyk Danny Carroll Manny Tsoukatos Nick Jreisat Mcclelland Myles John Farley Ryan Ball Luke Reiter Dynia Nolan Timothy Nielsen Rob Hahn Connor Gedmin Jonah Hladish Ian Blankenburg Anthony Flores Patrick Mugg Payton Blachard Kyle Lovell	BBCHS Lockport Township Homewood FLossmoor Lincoln-Way East Victor J. Andrew Victor J. Andrew Victor J. Andrew Lincoln-Way East Amos Alonzo Stagg Sandburg Lincoln-Way East Victor J. Andrew Lincoln-Way West Amos Alonzo Stagg Lincoln-Way East Victor J. Andrew Lincoln-Way East Victor J. Andrew Lincoln-Way East Lincoln-Way East Lockport Township Lincoln-Way East Amos Alonzo Stagg Sandburg Lincoln-Way East Lincoln-Way East Lincoln-Way East Lincoln-Way East Lincoln-Way East Bolingbrook High School Lincoln-Way East BBCHS	23:51.3 23:53.3 24:01.6 24:11.8 24:12.6 24:16.1 24:16.5 24:17.0 24:17.8 24:18.2 24:21.7 24:30.9 24:39.6 24:41.6 24:43.0 24:45.7 24:47.1 24:52.1 24:52.4 25:02.6 25:24.9 25:25.2 25:29.7 25:30.4 25:42.4	7:57/M 8:00/M 8:04/M 8:04/M 8:05/M 8:05/M 8:06/M 8:06/M 8:07/M 8:10/M 8:114/M 8:14/M 8:14/M 8:117/M 8:17/M 8:21/M 8:21/M 8:21/M 8:30/M 8:28/M 8:30/M 8:30/M
102 103 104 105 106 107 108 110 111 112 113 114 115 116 117 118 119 120 121 122 123 124	(> 7) 63 (> 7) (>	387 567 417 4194 721 714 358 504 516 700 545 717 548 445 717 548 448 462 448 467 447	Isaiah Swilley Isaac Bratt Michael Shelley Noah Mize Josh Subang Connor Owsianiak Jared Streans Sam Sobieszczyk Danny Carroll Manny Tsoukatos Nick Jreisat Mcclelland Myles John Farley Ryan Ball Luke Reiter Dynia Nolan Timothy Nielsen Rob Hahn Connor Gedmin Jonah Hladish Ian Blankenburg Anthony Flores Patrick Mugg Payton Blachard	BBCHS Lockport Township Homewood FLossmoor Lincoln-Way East Victor J. Andrew Victor J. Andrew Lincoln-Way East Amos Alonzo Stagg Sandburg Lincoln-Way East Victor J. Andrew Lincoln-Way West Amos Alonzo Stagg Lincoln-Way East Victor J. Andrew Lincoln-Way East Victor J. Andrew Lincoln-Way East Lockport Township Lincoln-Way East Amos Alonzo Stagg Sandburg Lincoln-Way East Lincoln-Way East Bolingbrook High School Lincoln-Way East BBCHS Lincoln-Way East	23:51.3 23:53.3 24:01.6 24:11.8 24:12.6 24:16.1 24:16.5 24:17.0 24:17.8 24:18.2 24:21.7 24:30.9 24:39.6 24:41.6 24:41.6 24:43.0 24:47.1 24:52.1 24:52.1 24:52.1 24:52.1 24:52.1 24:52.1 24:52.1 24:52.1 25:02.6 25:24.9 25:25.2	7:57/M 8:05/M 8:04/M 8:04/M 8:05/M 8:05/M 8:06/M 8:06/M 8:07/M 8:10/M 8:14/M 8:14/M 8:15/M 8:17/M 8:17/M 8:21/M 8:21/M 8:21/M 8:30/M 8:30/M 8:30/M 8:30/M 8:41/M
102 103 104 105 106 107 108 110 111 112 113 114 115 116 117 118 120 121 122 123 124 125 127 128	(> 7) 63 (> 7) (> 7) (> 7) (> 7) (> 7) (> 7) (> 7) (> 7) (> 7) (> 7) (> 7) (> 7) (> 7) (> 7) (> 7) (> 7) (> 7) (> 7) (> 7) (> 7) (> 7) (> 7) (> 7) (> 7) (> 7)	387 547 4194 721 714 518 604 516 700 545 717 548 445 717 548 448 467 447 379 447 379 518 472 314 472	Isaiah Swilley Isaac Bratt Michael Shelley Noah Mize Josh Subang Connor Owsianiak Jared Streans Sam Sobieszczyk Danny Carroll Manny Tsoukatos Nick Jreisat Mcclelland Myles John Farley Ryan Ball Luke Reiter Dynia Nolan Timothy Nielsen Rob Hahn Connor Gedmin Jonah Hladish Ian Blankenburg Anthony Flores Patrick Mugg Payton Blachard Kyle Lovell Trevor Vuillame Joe Hauser Emmanuel Villalobos	BBCHS Lockport Township Homewood FLossmoor Lincoln-Way East Victor J. Andrew Victor J. Andrew Lincoln-Way East Amos Alonzo Stagg Sandburg Lincoln-Way East Victor J. Andrew Lincoln-Way West Amos Alonzo Stagg Lincoln-Way East Victor J. Andrew Lincoln-Way East Victor J. Andrew Lincoln-Way East Lockport Township Lincoln-Way East Amos Alonzo Stagg Sandburg Lincoln-Way East Lincoln-Way East Bolingbrook High School Lincoln-Way East BBCHS Lincoln-Way East	23:51.3 23:51.3 24:01.6 24:11.8 24:12.6 24:16.5 24:16.5 24:17.0 24:17.8 24:18.2 24:21.7 24:30.9 24:39.6 24:41.6 24:41.6 24:45.7 24:47.1 24:52.1 24:52.4 25:02.6 25:24.9 25:25.2 25:29.7 25:30.4 26:04.1 26:08.5 26:12.3	7:57/M 7:58/M 8:00/M 8:04/M 8:05/M 8:05/M 8:06/M 8:06/M 8:06/M 8:10/M 8:14/M 8:14/M 8:14/M 8:15/M 8:17/M 8:21/M 8:21/M 8:21/M 8:28/M 8:30/M 8:34/M 8:34/M 8:34/M 8:43/M
102 103 104 105 106 107 108 109 110 111 112 113 114 115 116 117 118 120 121 122 123 124 125 126 127	(> 7) 63 (> 7) (> 7) (> 7) (> 7) (> 7) 64 (> 7) (> 7) 65 (> 7) (> 7) 7) 65 (> 7) 7) 70 (> 7) 71 71 71 71 71 71 71 71 71 71 71 71 71	387 547 494 721 714 358 604 516 547 548 445 7548 4466 448 4466 347 341 446 347 341 448 448 448 448 448 448 448 448 448 4	Isaiah Swilley Isaac Bratt Michael Shelley Noah Mize Josh Subang Connor Owsianiak Jared Streans Sam Sobieszczyk Danny Carroll Manny Tsoukatos Nick Jreisat Mcclelland Myles John Farley Ryan Ball Luke Reiter Dynia Nolan Timothy Nielsen Rob Hahn Connor Gedmin Jonah Hladish Ian Blankenburg Anthony Flores Patrick Mugg Payton Blachard Kyle Lovell Trevor Vuillame Joe Hauser Emmanuel Villalobos Chandler Cox	BBCHS Lockport Township Homewood FLossmoor Lincoln-Way East Victor J. Andrew Victor J. Andrew Victor J. Andrew Lincoln-Way East Amos Alonzo Stagg Sandburg Lincoln-Way East Victor J. Andrew Lincoln-Way West Amos Alonzo Stagg Lincoln-Way East Victor J. Andrew Lincoln-Way East Victor J. Andrew Lincoln-Way East Lincoln-Way East Lockport Township Lincoln-Way East Amos Alonzo Stagg Sandburg Lincoln-Way East Lincoln-Way East Bolingbrook High School Lincoln-Way East BBCHS Lincoln-Way East Lincoln-Way East Lincoln-Way East Victor J. Andrew BBCHS	23:51.3 23:51.3 24:01.6 24:11.8 24:12.6 24:16.5 24:17.0 24:17.8 24:18.2 24:21.7 24:30.9 24:39.6 24:41.0 24:45.7 24:47.1 24:52.4 25:02.6 25:24.9 25:25.2 25:27 25:30.4 26:04.1 26:08.5 26:12.3 26:14.7	7:57/M 8:00/M 8:04/M 8:04/M 8:05/M 8:05/M 8:06/M 8:06/M 8:06/M 8:10/M 8:13/M 8:14/M 8:14/M 8:15/M 8:17/M 8:17/M 8:21/M 8:21/M 8:21/M 8:21/M 8:21/M 8:24/M 8:30/M 8:30/M 8:34/M 8:34/M 8:34/M 8:34/M 8:34/M 8:34/M 8:34/M 8:34/M
102 103 104 105 106 107 108 110 111 112 113 114 115 116 117 118 120 121 122 123 124 125 127 128	(> 7) 63 (> 7) (> 7) (> 7) (> 7) (> 7) (> 7) (> 7) (> 7) (> 7) (> 7) (> 7) (> 7) (> 7) (> 7) (> 7) (> 7) (> 7) (> 7) (> 7) (> 7) (> 7) (> 7) (> 7) (> 7) (> 7)	387 547 4194 721 714 518 604 516 700 545 717 548 445 717 548 448 467 447 379 447 379 518 472 314 472	Isaiah Swilley Isaac Bratt Michael Shelley Noah Mize Josh Subang Connor Owsianiak Jared Streans Sam Sobieszczyk Danny Carroll Manny Tsoukatos Nick Jreisat Mcclelland Myles John Farley Ryan Ball Luke Reiter Dynia Nolan Timothy Nielsen Rob Hahn Connor Gedmin Jonah Hladish Ian Blankenburg Anthony Flores Patrick Mugg Payton Blachard Kyle Lovell Trevor Vuillame Joe Hauser Emmanuel Villalobos	BBCHS Lockport Township Homewood FLossmoor Lincoln-Way East Victor J. Andrew Victor J. Andrew Lincoln-Way East Amos Alonzo Stagg Sandburg Lincoln-Way East Victor J. Andrew Lincoln-Way West Amos Alonzo Stagg Lincoln-Way East Victor J. Andrew Lincoln-Way East Victor J. Andrew Lincoln-Way East Lockport Township Lincoln-Way East Amos Alonzo Stagg Sandburg Lincoln-Way East Lincoln-Way East Bolingbrook High School Lincoln-Way East BBCHS Lincoln-Way East	23:51.3 23:53.3 24:01.6 24:11.8 24:12.6 24:16.1 24:16.5 24:17.0 24:17.8 24:18.2 24:21.7 24:39.6 24:41.6 24:41.6 24:41.6 24:41.6 24:41.6 24:42.0 24:52.1 24:52.1 24:52.1 24:52.1 24:52.1 24:52.1 24:52.1 24:52.1 24:52.1 24:52.1 24:52.1 24:52.1 24:52.1 24:52.1 24:52.1 24:52.1 24:52.1 24:52.1 24:52.1 24:52.1 24:52.1 24:52.1 24:52.1 24:52.1 24:52.1 24:52.1 24:52.1 24:52.1 24:52.1 24:52.1 24:52.1 24:52.1 24:52.1 24:52.1 24:52.1 24:52.1 24:52.1 24:52.1 24:52.1 24:52.1 24:52.1 24:52.1 24:52.2 25:24.9 25:25.2 25:24.9 25:25.2 25:29.7 25:30.4 26:14.7 26:22.9	7:57/M 7:58/M 8:00/M 8:04/M 8:04/M 8:05/M 8:06/M 8:06/M 8:06/M 8:10/M 8:114/M 8:14/M 8:14/M 8:117/M 8:117/M 8:28/M 8:28/M 8:30/M 8:30/M 8:41/M 8:45/M 8:45/M
102 103 104 105 106 107 108 110 111 112 113 114 115 116 117 118 120 121 122 123 124 125 126 127 128 129 130 131	(> 7) 63 (> 7) (> 7) 64 (> 7) 7) 64 (> 7) 7) 65 (> 7) 7) 7) 65 (> 7) 7) 7) 70 (> 7) 7) 70 (> 7) 7) 7) 70 (> 7) 7) 7) 7) 7) 7) 7) 7) 7) 7) 7) 7) 7)	387 5417 714 7214 3604 516 516 517 548 547 548 547 548 547 548 547 548 547 548 547 548 547 548 547 548 547 548 547 548 547 548 547 548 548 548 548 548 548 548 548 548 548	Isaiah Swilley Isaac Bratt Michael Shelley Noah Mize Josh Subang Connor Owsianiak Jared Streans Sam Sobieszczyk Danny Carroll Manny Tsoukatos Nick Jreisat Mcclelland Myles John Farley Ryan Ball Luke Reiter Dynia Nolan Timothy Nielsen Rob Hahn Connor Gedmin Jonah Hladish Ian Blankenburg Anthony Flores Patrick Mugg Payton Blachard Kyle Lovell Trevor Vuillame Joe Hauser Emmanuel Villalobos Chandler Cox Jonathon Vales Jermaine Johnson Mike Mannion	BBCHS Lockport Township Homewood FLossmoor Lincoln-Way East Victor J. Andrew Victor J. Andrew Lincoln-Way East Amos Alonzo Stagg Sandburg Lincoln-Way East Victor J. Andrew Lincoln-Way West Amos Alonzo Stagg Lincoln-Way East Victor J. Andrew Lincoln-Way East Victor J. Andrew Lincoln-Way East Lockport Township Lincoln-Way East Amos Alonzo Stagg Sandburg Lincoln-Way East Lincoln-Way East Bolingbrook High School Lincoln-Way East BBCHS Lincoln-Way East Lincoln-Way East Lincoln-Way East Lincoln-Way East Victor J. Andrew BBCHS Sandburg Thornwood Victor J. Andrew	23:51.3 23:51.3 24:01.6 24:11.8 24:12.6 24:16.5 24:16.5 24:17.0 24:17.8 24:18.2 24:21.7 24:39.6 24:41.6 24:43.0 24:45.7 24:45.7 24:47.1 24:52.1 24:52.4 25:02.6 25:29.7 25:30.4 25:42.4 26:04.1 26:08.5 26:12.3 26:14.7 26:22.9	7:57/M 7:58/M 8:00/M 8:04/M 8:05/M 8:05/M 8:06/M 8:06/M 8:06/M 8:10/M 8:13/M 8:14/M 8:14/M 8:15/M 8:17/M 8:21/M 8:21/M 8:21/M 8:21/M 8:21/M 8:30/M 8:30/M 8:34/M 8:34/M 8:44/M 8:45/M 8:45/M 8:56/M
102 103 104 105 106 107 108 110 111 112 113 114 115 116 117 118 120 121 122 123 124 125 126 127 128 129 130 131	(> 7) 63 (> 7) (> 7) 64 (> 7) 7) 64 (> 7) 7) 65 (> 7) 7) 7) 65 (> 7) 7) 7) 70 (> 7) 7) 7) 70 (> 7) 7) 7) 7) 7) 7) 7) 7) 7) 7) 7) 7) 7)	387 5417 494 7214 358 604 516 516 547 548 4467 749 847 341 847 341 847 847 847 847 847 847 847 847 847 847	Isaiah Swilley Isaac Bratt Michael Shelley Noah Mize Josh Subang Connor Owsianiak Jared Streans Sam Sobieszczyk Danny Carroll Manny Tsoukatos Nick Jreisat Mcclelland Myles John Farley Ryan Ball Luke Reiter Dynia Nolan Timothy Nielsen Rob Hahn Connor Gedmin Jonah Hladish Ian Blankenburg Anthony Flores Patrick Mugg Payton Blachard Kyle Lovell Trevor Vuillame Joe Hauser Emmanuel Villalobos Chandler Cox Jonathon Vales Jermaine Johnson Mike Mannion Joe Rusinak	BBCHS Lockport Township Homewood FLossmoor Lincoln-Way East Victor J. Andrew Victor J. Andrew Victor J. Stagg Sandburg Lincoln-Way East Victor J. Andrew Lincoln-Way East Victor J. Andrew Lincoln-Way West Amos Alonzo Stagg Lincoln-Way East Victor J. Andrew Lincoln-Way East Bolingbrook High School Lincoln-Way East Lincoln-Way East Lincoln-Way East Lincoln-Way East Victor J. Andrew BBCHS Sandburg Thornwood Victor J. Andrew Lincoln-Way East Lincoln-Way East Victor J. Andrew Lincoln-Way East	23:51.3 23:51.3 24:01.6 24:11.8 24:12.6 24:16.5 24:17.0 24:17.8 24:17.2 24:21.7 24:30.9 24:39.6 24:43.0 24:45.7 24:47.1 24:52.4 25:02.6 25:24.9 25:25.2 25:27 25:30.4 26:04.1 26:08.5 26:14.7 26:22.9 26:41.7	7:57/M 8:07/M 8:04/M 8:04/M 8:05/M 8:06/M 8:06/M 8:06/M 8:06/M 8:10/M 8:13/M 8:14/M 8:14/M 8:15/M 8:17/M 8:17/M 8:21/M 8:21/M 8:21/M 8:21/M 8:24/M 8:30/M 8:30/M 8:34/M 8:34/M 8:34/M 8:34/M 8:34/M 8:34/M 8:34/M 8:34/M 8:34/M 8:34/M 8:34/M 8:34/M 8:34/M 8:34/M 8:34/M 8:34/M 8:34/M 8:34/M 8:34/M 8:34/M 8:34/M 8:34/M 8:34/M 8:34/M 8:34/M 8:34/M 8:34/M 8:34/M 8:34/M 8:34/M 8:34/M 8:34/M 8:34/M 8:34/M 8:34/M 8:34/M 8:34/M 8:34/M 8:34/M 8:34/M 8:34/M 8:34/M 8:34/M 8:34/M 8:34/M 8:34/M 8:34/M 8:34/M 8:34/M 8:34/M 8:34/M 8:34/M 8:34/M 8:34/M 8:34/M 8:34/M 8:34/M 8:34/M 8:34/M 8:34/M 8:34/M 8:34/M 8:34/M 8:34/M 8:34/M 8:34/M 8:34/M 8:34/M 8:34/M 8:34/M 8:34/M 8:34/M 8:34/M 8:34/M 8:34/M 8:34/M 8:34/M 8:34/M 8:34/M 8:34/M 8:34/M 8:34/M 8:34/M 8:34/M 8:34/M 8:34/M 8:34/M 8:34/M 8:34/M 8:34/M 8:34/M 8:34/M 8:34/M 8:34/M 8:34/M 8:34/M 8:34/M 8:34/M 8:34/M 8:34/M 8:34/M 8:34/M 8:34/M 8:34/M 8:34/M 8:34/M 8:34/M 8:34/M 8:34/M 8:34/M 8:34/M 8:34/M 8:34/M 8:34/M 8:34/M 8:34/M 8:34/M 8:34/M 8:34/M 8:34/M 8:34/M 8:34/M 8:34/M 8:34/M 8:34/M 8:34/M 8:34/M 8:34/M 8:34/M 8:34/M 8:34/M 8:34/M 8:34/M 8:34/M 8:34/M 8:34/M 8:34/M 8:34/M 8:34/M 8:34/M 8:34/M 8:34/M 8:34/M 8:34/M 8:34/M 8:34/M 8:34/M 8:34/M 8:34/M 8:34/M 8:34/M 8:34/M 8:34/M 8:34/M 8:34/M 8:34/M 8:34/M 8:34/M 8:34/M 8:34/M 8:34/M 8:34/M 8:34/M 8:34/M 8:34/M 8:34/M 8:34/M 8:34/M 8:34/M 8:34/M 8:34/M 8:34/M 8:34/M 8:34/M 8:34/M 8:34/M 8:34/M 8:34/M 8:34/M 8:34/M 8:34/M 8:34/M 8:34/M 8:34/M 8:34/M 8:34/M 8:34/M 8:34/M 8:34/M 8:34/M 8:34/M 8:34/M 8:34/M 8:34/M 8:34/M 8:34/M 8:34/M 8:34/M 8:34/M 8:34/M 8:34/M 8:34/M 8:34/M 8:34/M 8:34/M 8:34/M 8:34/M 8:34/M 8:34/M 8:34/M 8:34/M 8:34/M 8:34/M 8:34/M 8:34/M 8:34/M 8:34/M 8:34/M 8:34/M 8:34/M 8:34/M 8:34/M 8:34/M 8:34/M 8:34/M 8:34/M 8:34/M 8:34/M 8:34/M 8:34/M 8:34/M 8:34/M 8:34/M 8:34/M 8:34/M 8:34/M 8:34/M 8:34/M 8:34/M 8:34/M 8:34/M 8:34/M 8:34/M 8:34/M 8:34/M 8:34/M 8:34/M 8:34/M 8:34/M 8:34/M 8:34/M 8:34/M 8:34/M 8:34/M 8:34/M 8:34/M 8:34/M 8:34/M 8:34/M 8:34/M 8:34/M 8:34/M 8:34/M 8:34/M 8:34/M 8:34/M 8:34/M 8:34/M 8:34/M 8:
102 103 104 105 106 107 108 110 111 112 113 114 115 116 117 118 120 121 122 123 124 125 126 127 128 129 130 131	(> 7) 63 (> 7) (> 7) 64 (> 7) 7) 64 (> 7) 7) 65 (> 7) 7) 7) 65 (> 7) 7) 7) 70 (> 7) 7) 70 (> 7) 7) 7) 70 (> 7) 7) 7) 7) 7) 7) 7) 7) 7) 7) 7) 7) 7)	387 5417 714 7214 3604 516 516 517 548 547 548 547 548 547 548 547 548 547 548 547 548 547 548 547 548 547 548 547 548 547 548 547 548 548 548 548 548 548 548 548 548 548	Isaiah Swilley Isaac Bratt Michael Shelley Noah Mize Josh Subang Connor Owsianiak Jared Streans Sam Sobieszczyk Danny Carroll Manny Tsoukatos Nick Jreisat Mcclelland Myles John Farley Ryan Ball Luke Reiter Dynia Nolan Timothy Nielsen Rob Hahn Connor Gedmin Jonah Hladish Ian Blankenburg Anthony Flores Patrick Mugg Payton Blachard Kyle Lovell Trevor Vuillame Joe Hauser Emmanuel Villalobos Chandler Cox Jonathon Vales Jermaine Johnson Mike Mannion	BBCHS Lockport Township Homewood FLossmoor Lincoln-Way East Victor J. Andrew Victor J. Andrew Lincoln-Way East Amos Alonzo Stagg Sandburg Lincoln-Way East Victor J. Andrew Lincoln-Way West Amos Alonzo Stagg Lincoln-Way East Victor J. Andrew Lincoln-Way East Victor J. Andrew Lincoln-Way East Lockport Township Lincoln-Way East Amos Alonzo Stagg Sandburg Lincoln-Way East Lincoln-Way East Bolingbrook High School Lincoln-Way East BBCHS Lincoln-Way East Lincoln-Way East Lincoln-Way East Lincoln-Way East Victor J. Andrew BBCHS Sandburg Thornwood Victor J. Andrew	23:51.3 23:53.3 24:01.6 24:11.8 24:12.6 24:16.1 24:16.5 24:17.0 24:17.8 24:18.2 24:21.7 24:30.9 24:39.6 24:41.6 24:41.6 24:41.6 24:41.6 24:42.0 24:47.1 24:52.1 24:52.1 24:52.1 24:52.1 24:52.1 24:52.1 24:52.1 24:52.1 24:52.1 24:52.1 24:52.1 24:52.1 24:52.1 24:52.1 24:52.1 24:52.1 24:52.1 24:52.1 24:52.1 24:52.1 24:52.1 24:52.1 24:52.1 24:52.1 24:52.1 24:52.1 24:52.1 24:52.1 24:52.1 24:52.1 24:52.1 24:52.1 24:52.1 24:52.1 24:52.1 24:52.1 24:52.1 24:52.1 24:52.1 24:52.2 25:24.9 25:25.2 25:29.7 25:30.4 26:04.1 26:08.5 26:11.3 26:14.7 26:22.9 26:41.0 26:49.2 26:55.9	7:57/M 7:58/M 8:00/M 8:04/M 8:04/M 8:05/M 8:06/M 8:06/M 8:06/M 8:07/M 8:13/M 8:14/M 8:14/M 8:14/M 8:17/M 8:128/M 8:28/M 8:30/M 8:30/M 8:30/M 8:41/M 8:45/M 8:45/M 8:45/M 8:56/M
102 103 104 105 106 107 108 110 111 112 113 114 115 116 117 118 120 121 122 123 124 125 126 127 128 129 130 131 131 131 131 131 131 131 131 131	(> 7) 63 (> (> 7) (> 7) 64 (> 7) 7) 65 (> 7) 7) 67 (> 7) 7) 70 (>	387 5477 4941 7144 3604 5165 5165 5165 5165 5165 5165 5165 516	Isaiah Swilley Isaac Bratt Michael Shelley Noah Mize Josh Subang Connor Owsianiak Jared Streans Sam Sobieszczyk Danny Carroll Manny Tsoukatos Nick Jreisat Mcclelland Myles John Farley Ryan Ball Luke Reiter Dynia Nolan Timothy Nielsen Rob Hahn Connor Gedmin Jonah Hladish Ian Blankenburg Anthony Flores Patrick Mugg Payton Blachard Kyle Lovell Trevor Vuillame Joe Hauser Emmanuel Villalobos Chandler Cox Jonathon Vales Jermaine Johnson Mike Mannion Joe Rusinak Ben Morrey Micah Hladish Chinedum Okpukpara-Ha	BBCHS Lockport Township Homewood FLossmoor Lincoln-Way East Victor J. Andrew Victor J. Andrew Lincoln-Way East Amos Alonzo Stagg Sandburg Lincoln-Way East Victor J. Andrew Lincoln-Way West Amos Alonzo Stagg Lincoln-Way East Victor J. Andrew Lincoln-Way East Victor J. Andrew Lincoln-Way East Lockport Township Lincoln-Way East Amos Alonzo Stagg Sandburg Lincoln-Way East Bolingbrook High School Lincoln-Way East Bolingbrook High School Lincoln-Way East Lincoln-Way East Lincoln-Way East Lincoln-Way East Victor J. Andrew BBCHS Sandburg Thornwood Victor J. Andrew Lincoln-Way East Victor J. Andrew Sandburg NHomewood FLossmoor	23:51.3 23:51.3 24:01.6 24:11.8 24:12.6 24:16.5 24:16.5 24:17.0 24:17.8 24:18.2 24:21.7 24:39.6 24:41.6 24:41.6 24:43.0 24:45.7 24:45.7 24:52.1 24:52.1 24:52.4 25:02.6 25:24.2 25:29.7 25:30.4 25:42.4 26:04.1 26:08.5 26:12.3 26:14.7 26:49.2 26:51.4 26:55.4	7:57/M 7:58/M 8:04/M 8:04/M 8:05/M 8:05/M 8:06/M 8:06/M 8:06/M 8:13/M 8:14/M 8:14/M 8:14/M 8:14/M 8:17/M 8:21/M 8:21/M 8:21/M 8:30/M 8:30/M 8:34/M 8:34/M 8:44/M 8:45/M 8:45/M 8:56/M 8:56/M 8:56/M 8:56/M
102 103 104 105 106 107 108 110 111 112 113 114 115 116 117 118 119 120 121 122 123 124 125 126 127 128 129 130 131 132 133 134 135 136 137	(> (> (> (> (> (> (> (> (> (> (> (> (> (387 5417 494 7214 358 604 516 516 547 548 4466 7548 4467 7548 477 3651 477 3651 477 3651 477 3651 477 3651 477 3651 477 477 477 477 477 477 477 477 477 47	Isaiah Swilley Isaac Bratt Michael Shelley Noah Mize Josh Subang Connor Owsianiak Jared Streans Sam Sobieszczyk Danny Carroll Manny Tsoukatos Nick Jreisat Mcclelland Myles John Farley Ryan Ball Luke Reiter Dynia Nolan Timothy Nielsen Rob Hahn Connor Gedmin Jonah Hladish Ian Blankenburg Anthony Flores Patrick Mugg Payton Blachard Kyle Lovell Trevor Vuillame Joe Hauser Emmanuel Villalobos Chandler Cox Jonathon Vales Jermaine Johnson Mike Mannion Joe Rusinak Ben Morrey Micah Hladish Chinedum Okpukpara-Ha Colin O'Hare	BBCHS Lockport Township Homewood FLossmoor Lincoln-Way East Victor J. Andrew Victor J. Andrew Victor J. Andrew Lincoln-Way East Amos Alonzo Stagg Sandburg Lincoln-Way West Amos Alonzo Stagg Lincoln-Way East Victor J. Andrew Lincoln-Way East Victor J. Andrew Lincoln-Way East Lincoln-Way East Lincoln-Way East Lincoln-Way East Lincoln-Way East Lincoln-Way East Ebolingbrook High School Lincoln-Way East Victor J. Andrew BBCHS Sandburg Thornwood Victor J. Andrew Lincoln-Way East Victor J. Andrew Sandburg Homewood FLossmoor Lockport Township	23:51.3 23:51.3 24:01.6 24:11.8 24:12.6 24:16.5 24:17.0 24:17.8 24:17.0 24:17.8 24:18.2 24:21.7 24:30.9 24:39.6 24:41.6 24:41.6 24:45.7 24:47.1 24:52.1 24:52.4 25:02.6 25:24.9 25:25.2 25:29 25:29.2 25:29.2 25:29.2 25:29.2 26:14.7 26:22.9 26:41.7 26:55.9 27:16.2 27:25.0	7:57/M 8:07/M 8:04/M 8:04/M 8:05/M 8:06/M 8:06/M 8:06/M 8:06/M 8:10/M 8:13/M 8:14/M 8:14/M 8:15/M 8:17/M 8:17/M 8:17/M 8:21/M 8:21/M 8:21/M 8:21/M 8:30/M 8:30/M 8:30/M 8:34/M 8:34/M 8:41/M 8:44/M 8:45/M 8:47/M 8:45/M 8:47/M 8:45/M 8:45/M 8:45/M 8:47/M 8:47/M 8:45/M 8:47/M 8:47/M 8:47/M 8:47/M 8:47/M 8:47/M 8:48/M 8:47/M 8:48/M 8:48/M 8:49/M 8:49/M 8:49/M 8:49/M 8:49/M 8:49/M 8:49/M 8:49/M 8:49/M 8:49/M 8:49/M 8:49/M 8:49/M 8:49/M 8:49/M 8:49/M 8:49/M 8:49/M 8:49/M 8:49/M 8:49/M 8:49/M 8:49/M 8:49/M 8:49/M 8:49/M 8:49/M 8:49/M 8:49/M 8:49/M 8:49/M 8:49/M 8:49/M 8:49/M 8:49/M 8:49/M 8:49/M 8:49/M 8:49/M 8:49/M 8:49/M 8:49/M 8:49/M 8:49/M 8:49/M 8:49/M 8:49/M 8:49/M 8:49/M 8:49/M 8:49/M 8:49/M 8:49/M 8:49/M 8:49/M 8:49/M 8:49/M 8:49/M 8:49/M 8:49/M 8:49/M 8:49/M 8:49/M 8:49/M 8:49/M 8:49/M 8:49/M 8:49/M 8:49/M 8:49/M 8:49/M 8:49/M 8:49/M 8:49/M 8:49/M 8:49/M 8:59/M 8:59/M 8:59/M 8:59/M 8:59/M 8:59/M 8:59/M 8:59/M 8:59/M 8:59/M 8:59/M 8:59/M 8:59/M 8:59/M 8:59/M 8:59/M 8:59/M 8:59/M 8:59/M 8:59/M 8:59/M 8:59/M 8:59/M 8:59/M 8:59/M 8:59/M 8:59/M 8:59/M 8:59/M 8:59/M 8:59/M 8:59/M 8:59/M 8:59/M 8:59/M 8:59/M 8:59/M 8:59/M 8:59/M 8:59/M 8:59/M 8:59/M 8:59/M 8:59/M 8:59/M 8:59/M 8:59/M 8:59/M 8:59/M 8:59/M 8:59/M 8:59/M 8:59/M 8:59/M 8:59/M 8:59/M 8:59/M 8:59/M 8:59/M 8:59/M 8:59/M 8:59/M 8:59/M 8:59/M 8:59/M 8:59/M 8:59/M 8:59/M 8:59/M 8:59/M 8:59/M 8:59/M 8:59/M 8:59/M 8:59/M 8:59/M 8:59/M 8:59/M 8:59/M 8:59/M 8:59/M 8:59/M 8:59/M 8:59/M 8:59/M 8:59/M 8:59/M 8:59/M 8:59/M 8:59/M 8:59/M 8:59/M 8:59/M 8:59/M 8:59/M 8:59/M 8:59/M 8:59/M 8:59/M 8:59/M 8:59/M 8:59/M 8:59/M 8:59/M 8:59/M 8:59/M 8:59/M 8:59/M 8:59/M 8:59/M 8:59/M 8:59/M 8:59/M 8:59/M 8:59/M 8:59/M 8:59/M 8:59/M 8:59/M 8:59/M 8:59/M 8:59/M 8:59/M 8:59/M 8:59/M 8:59/M 8:59/M 8:59/M 8:59/M 8:59/M 8:59/M 8:59/M 8:59/M 8:59/M 8:59/M 8:59/M 8:59/M 8:59/M 8:59/M 8:59/M 8:59/M 8:59/M 8:59/M 8:59/M 8:59/M 8:59/M 8:59/M 8:59/M 8:59/M 8:59/M 8:59/M 8:59/M 8:59/M 8:59/M 8:59/M 8:59/M 8:59/M 8:59/M 8:59/M 8:59/M 8:59/M 8:59/M 8:59/M 8:59/M 8:59/M 8:59/M 8:59/M 8:59/M 8:
102 103 104 105 106 107 108 110 111 112 113 114 115 116 117 118 120 121 122 123 124 125 126 127 128 129 130 131 131 131 131 131 131 131 131 131	(> 7) 63 (> (> 7) (> 7) 64 (> 7) 7) 65 (> 7) 7) 67 (> 7) 7) 70 (>	387 5477 4941 7144 3604 5165 5165 5165 5165 5165 5165 5165 516	Isaiah Swilley Isaac Bratt Michael Shelley Noah Mize Josh Subang Connor Owsianiak Jared Streans Sam Sobieszczyk Danny Carroll Manny Tsoukatos Nick Jreisat Mcclelland Myles John Farley Ryan Ball Luke Reiter Dynia Nolan Timothy Nielsen Rob Hahn Connor Gedmin Jonah Hladish Ian Blankenburg Anthony Flores Patrick Mugg Payton Blachard Kyle Lovell Trevor Vuillame Joe Hauser Emmanuel Villalobos Chandler Cox Jonathon Vales Jermaine Johnson Mike Mannion Joe Rusinak Ben Morrey Micah Hladish Chinedum Okpukpara-Ha	BBCHS Lockport Township Homewood FLossmoor Lincoln-Way East Victor J. Andrew Victor J. Andrew Victor J. Andrew Lincoln-Way East Amos Alonzo Stagg Sandburg Lincoln-Way West Amos Alonzo Stagg Lincoln-Way West Amos Alonzo Stagg Lincoln-Way East Victor J. Andrew Lincoln-Way East Victor J. Stagg Lincoln-Way East Lockport Township Lincoln-Way East Amos Alonzo Stagg Sandburg Lincoln-Way East Bolingbrook High School Lincoln-Way East Bolingbrook High School Lincoln-Way East Lincoln-Way East Lincoln-Way East Victor J. Andrew BBCHS Sandburg Thornwood Victor J. Andrew Lincoln-Way East Victor J. Andrew Sandburg Thornwood Lincoln-Way East Victor J. Andrew Sandburg Homewood FLossmoor Lockport Township Sandburg	23:51.3 23:51.3 24:01.6 24:11.8 24:12.6 24:16.1 24:16.5 24:17.0 24:17.8 24:18.2 24:21.7 24:30.9 24:39.6 24:41.6 24:41.6 24:43.0 24:45.7 24:47.1 24:52.1 24:52.1 24:52.2 25:25.2 25:29.7 25:30.4 25:42.4 26:04.1 26:08.5 26:12.3 26:14.7 26:22.9 26:41.0 26:49.2 27:25.0 27:25.0 27:25.1	7:57/M 7:58/M 8:00/M 8:04/M 8:04/M 8:05/M 8:06/M 8:06/M 8:06/M 8:10/M 8:114/M
102 103 104 105 106 107 108 110 111 112 113 114 115 116 117 120 121 122 123 124 125 126 127 128 129 130 131 131 131 131 131 131 131 131 131	(> (> (> (> (> (> (> (> (> (> (> (> (> (387 5417 714 7214 3504 516 516 516 517 541 541 541 541 541 541 541 541 541 541	Isaiah Swilley Isaac Bratt Michael Shelley Noah Mize Josh Subang Connor Owsianiak Jared Streans Sam Sobieszczyk Danny Carroll Manny Tsoukatos Nick Jreisat Mcclelland Myles John Farley Ryan Ball Luke Reiter Dynia Nolan Timothy Nielsen Rob Hahn Connor Gedmin Jonah Hladish Ian Blankenburg Anthony Flores Patrick Mugg Payton Blachard Kyle Lovell Trevor Vuillame Joe Hauser Emmanuel Villalobos Chandler Cox Jonathon Vales Jermaine Johnson Mike Mannion Joe Rusinak Ben Morrey Micah Hladish Chinedum Okpukpara-Ha Colin O'Hare John Weiss Devin Thielmann Sam McGee	BBCHS Lockport Township Homewood FLossmoor Lincoln-Way East Victor J. Andrew Victor J. Andrew Lincoln-Way East Amos Alonzo Stagg Sandburg Lincoln-Way East Victor J. Andrew Lincoln-Way West Amos Alonzo Stagg Lincoln-Way East Victor J. Andrew Lincoln-Way East Lincoln-Way East Lockport Township Lincoln-Way East Amos Alonzo Stagg Sandburg Lincoln-Way East Lincoln-Way East Lincoln-Way East Lincoln-Way East Lincoln-Way East Bolingbrook High School Lincoln-Way East Lincoln-Way East Lincoln-Way East Victor J. Andrew BBCHS Sandburg Thornwood Victor J. Andrew Lincoln-Way East Victor J. Andrew Sandburg nHomewood FLossmoor Lockport Township Sandburg Amos Alonzo Stagg Lincoln-Way East	23:51.3 23:51.3 24:01.6 24:11.8 24:12.6 24:16.1 24:16.1 24:16.5 24:17.0 24:17.8 24:18.2 24:21.7 24:39.6 24:41.6 24:41.6 24:41.6 24:43.0 24:47.1 24:52.1 24:52.1 24:52.1 24:52.2 25:22.2 25:29.7 25:30.4 25:24.4 26:04.1 26:08.5 26:12.3 26:14.3 26:14.3 26:14.3 26:14.3 26:14.3 26:14.3 26:14.3 26:14.3 26:15.3 26:14.3 26:15.3 26:14.3 26:15.3 26:14.3 26:15.3 26:14.3 26:15.3 26:14.3 26:15.3 26:14.3 26:15.3 26:14.3 26:15.3 26:14.3 26:15.3 26:14.3 26:15.3 26:14.3 26:15.3 26:14.3 26:15.3 26:14.3 26:15.3 26:14.3 26:15.3 26:14.3 26:15.3 26:14.3 26:15.3 26:14.3 26:15.3 26:14.3 26:15.3 26:14.3 26:15.3 26:14.3 26:15.3 26:14.3 26:15.3 26:14.3 26:15.3 26:14.3 26:15.3 26:14.3 26:15.3 26:14.3 26:15.3 26:14.3 26:15.3 26:14.3 26:14.3 26:14.3 26:15.3 26:14.3 26:15.3 26:14.3 26:15.3 26:14.3 26:15.3 26:14.3 26:15.3 26:14.3 26:15.3 26:14.3 26:15.3 26:14.3 26:15.3 26:14.3 26:15.3 26:14.3 26:15.3 26:14.3 26:15.3 26:14.3 26:15.3 26:14.3 26:15.3 26:14.3 26:15.3 26:14.3 26:15.3 26:14.3 26:15.3 26:14.3 26:15.3 26:14.3 26:15.3 26:14.3 26:15.3 26:14.3 26:15.3 26:14.3 26:15.3 26:14.3 26:15.3 26:14.3 26:15.3 26:14.3 26:15.3 26:14.3 26:15.3 26:14.3 26:15.3 26:14.3 26:15.3 26:14.3 26:15.3 26:14.3 26:15.3 26:14.3 26:15.3 26:14.3 26:15.3 26:14.3 26:15.3 26:14.3 26:15.3 26:14.3 26:15.3 26:14.3 26:15.3 26:14.3 26:15.3 26:14.3 26:15.3 26:14.3 26:15.3 26:14.3 26:15.3 26:14.3 26:15.3 26:14.3 26:15.3 26:14.3 26:15.3 26:14.3 26:15.3 26:14.3 26:15.3 26:14.3 26:15.3 26:14.3 26:15.3 26:14.3 26:15.3 26:14.3 26:15.3 26:14.3 26:15.3 26:14.3 26:15.3 26:14.3 26:15.3 26:14.3 26:15.3 26:14.3 26:15.3 26:15.3 26:15.3 26:15.3 26:15.3 26:15.3 26:15.3 26:15.3 26:15.3 26:15.3 26:15.3 26:15.3 26:15.3 26:15.3 26:15.3 26:15.3 26:15.3 26:15.3 26:15.3 26:15.3 26:15.3 26:15.3 26:15.3 26:15.3 26:15.3 26:15.3 26:15.3 26:15.3 26:15.3 26:15.3 26:15.3 26:15.3 26:15.3 26:15.3 26:15.3 26:15.3 26:15.3 26:15.3 26:15.3 26:15.3 26:15.3 26:15.3 26:15.3 26:15.3 26:15.3 26:15.3 26:15.3 26:15.3 26:15.3 26:15.3 26:15.3 26:15.3 26:15.3 26:15.3 26:15.3 26:15.3 26:15.3 26:15.3 26:15.3 26:15.3 26:15.	7:57/M 8:07/M 8:04/M 8:04/M 8:05/M 8:06/M 8:06/M 8:06/M 8:06/M 8:10/M 8:13/M 8:14/M 8:14/M 8:15/M 8:17/M 8:17/M 8:17/M 8:21/M 8:21/M 8:21/M 8:21/M 8:21/M 8:41/M 8:30/M 8:30/M 8:30/M 8:34/M 8:41/M 8:44/M 8:45/M 8:47/M 8:45/M 8:45/M 8:45/M 8:45/M 8:45/M 8:47/M 8:45/M 8:45/M 8:45/M 8:47/M 8:45/M 8:45/M 8:45/M 8:45/M 8:45/M 8:45/M 8:45/M 8:45/M 8:45/M 8:45/M 8:45/M 8:45/M 8:45/M 8:45/M 8:45/M 8:45/M 8:45/M 8:45/M 8:45/M 8:45/M 8:45/M 8:45/M 8:45/M 8:45/M 8:45/M 8:45/M 8:45/M 8:45/M 8:45/M 8:45/M 8:45/M 8:45/M 8:45/M 8:45/M 8:45/M 8:45/M 8:45/M 8:45/M 8:45/M 8:45/M 8:45/M 8:45/M 8:45/M 8:45/M 8:45/M 8:45/M 8:45/M 8:45/M 8:45/M 8:45/M 8:45/M 8:45/M 8:45/M 8:45/M 8:45/M 8:45/M 8:45/M 8:45/M 8:45/M 8:45/M 8:45/M 8:45/M 8:45/M 8:45/M 8:45/M 8:45/M 8:45/M 8:45/M 8:45/M 8:45/M 8:45/M 8:45/M 8:45/M 8:45/M 8:45/M 8:45/M 8:45/M 8:45/M 8:45/M 8:45/M 8:45/M 8:45/M 8:45/M 8:45/M 8:45/M 8:45/M 8:45/M 8:45/M 8:45/M 8:45/M 8:45/M 8:45/M 8:45/M 8:45/M 8:45/M 8:45/M 8:56/M 8:56/M 8:56/M 8:56/M 8:56/M 8:56/M 8:56/M 8:56/M 8:56/M 8:56/M 8:56/M 8:56/M 8:56/M 8:56/M 8:56/M 8:56/M 8:56/M 8:56/M 8:56/M 8:56/M 8:56/M 8:56/M 8:56/M 8:56/M 8:56/M 8:56/M 8:56/M 8:56/M 8:56/M 8:56/M 8:56/M 8:56/M 8:56/M 8:56/M 8:56/M 8:56/M 8:56/M 8:56/M 8:56/M 8:56/M 8:56/M 8:56/M 8:56/M 8:56/M 8:56/M 8:56/M 8:56/M 8:56/M 8:56/M 8:56/M 8:56/M 8:56/M 8:56/M 8:56/M 8:56/M 8:56/M 8:56/M 8:56/M 8:56/M 8:56/M 8:56/M 8:56/M 8:56/M 8:56/M 8:56/M 8:56/M 8:56/M 8:56/M 8:56/M 8:56/M 8:56/M 8:56/M 8:56/M 8:56/M 8:56/M 8:56/M 8:56/M 8:56/M 8:56/M 8:56/M 8:56/M 8:56/M 8:56/M 8:56/M 8:56/M 8:56/M 8:56/M 8:56/M 8:56/M 8:56/M 8:56/M 8:56/M 8:56/M 8:56/M 8:56/M 8:56/M 8:56/M 8:56/M 8:56/M 8:56/M 8:56/M 8:56/M 8:56/M 8:56/M 8:56/M 8:56/M 8:56/M 8:56/M 8:56/M 8:56/M 8:56/M 8:56/M 8:56/M 8:56/M 8:56/M 8:56/M 8:56/M 8:56/M 8:56/M 8:56/M 8:56/M 8:56/M 8:56/M 8:56/M 8:56/M 8:56/M 8:56/M 8:56/M 8:56/M 8:56/M 8:56/M 8:56/M 8:56/M 8:56/M 8:56/M 8:56/M 8:56/M 8:56/M 8:56/M 8:56/M 8:56/M 8:56/M 8:56/M 8:56/M 8:56/M 8:56/M 8:56/M 8:56/M 8:56/M 8:56/M 8:56/M 8:56/M 8:56/M 8:56/M 8:56/M 8:
102 103 104 105 106 107 108 110 111 112 113 114 115 116 117 118 119 120 121 122 123 124 125 126 127 128 129 130 131 132 133 134 135 136 137 138 139 139 130 131 136 137 138 139 130 131 131 132 133 134 135 136 137 138 138 138 138 138 138 138 138 138 138	(> (> (> (> (> (> (> (> (> (> (> (> (> (387 4194 4194 4194 4194 4194 4194 4194 4194 4194 4194 4194 4194 4194 4194 4194 4194 4194 4194 4194 4194 4194 4194 4194 4194 4194 4194 4194 4194 4194 4194 4194 4194 4194 4194 4194 4194 4194 4194 4194 4194 4194 4194 4194 4194 4194 4194 4194 4194 4194 4194 4194 4194 4194 4194 4194 4194 4194 4194 4194 4194 4194 4194 4194 4194 4194 4194 4194 4194 4194 4194 4194 4194 4194 4194 4194 4194 4194 4194 4194 4194 4194 4194 4194 4194 4194 4194 4194 4194 4194 4194 4194 4194 4194 4194 4194 4194 4194 4194 4194 4194 4194 4194 4194 4194 4194 4194 4194 4194 4194 4194 4194 4194 4194 4194 4194 4194 4194 4194 4194 4194 4194 4194 4194 4194 4194 4194 4194 4194 4194 4194 4194 4194 4194 4194 4194 4194 4194 4194 4194 4194 4194 4194 4194 4194 4194 4194 4194 4194 4194 4194 4194 4194 4194 4194 4194 4194 4194 4194 4194 4194 4194 4194 4194 4194 4194 4194 4194 4194 4194 4194 4194 4194 4194 4194 4194 4194 4194 4194 4194 4194 4194 4194 4194 4194 4194 4194 4194 4194 4194 4194 4194 4194 4194 4194 4194 4194 4194 4194 4194 4194 4194 4194 4194 4194 4194 4194 4194 4194 4194 4194 4194 4194 4194 4194 4194 4194 4194 4194 4194 4194 4194 4194 4194 4194 4194 4194 4194 4194 4194 4194 4194 4194 4194 4194 4194 4194 4194 4194 4194 4194 4194 4194 4194 4194 4194 4194 4194 4194 4194 4194 4194 4194 4194 4194 4194 4194 4194 4194 4194 4194 4194 4194 4194 4194 4194 4194 4194 4194 4194 4194 4194 4194 4194 4194 4194 4194 4194 4194 4194 4194 4194 4194 4194 4194 4194 4194 4194 4194 4194 4194 4194 4194 4194 4194 4194 4194 4194 4194 4194 4194 4194 4194 4194 4194 4194 4194 4194 4194 4194 4194 4194 4194 4194 4194 4194 4194 4194 4194 4194 4194 4194 4194 4194 4194 4194 4194 4194 4194 4194 4194 4194 4194 4194 4194 4194 4194 4194 4194 4194 4194 4	Isaiah Swilley Isaac Bratt Michael Shelley Noah Mize Josh Subang Connor Owsianiak Jared Streans Sam Sobieszczyk Danny Carroll Manny Tsoukatos Nick Jreisat Mcclelland Myles John Farley Ryan Ball Luke Reiter Dynia Nolan Timothy Nielsen Rob Hahn Connor Gedmin Jonah Hladish Ian Blankenburg Anthony Flores Patrick Mugg Payton Blachard Kyle Lovell Trevor Vuillame Joe Hauser Emmanuel Villalobos Chandler Cox Jonathon Vales Jermaine Johnson Mike Mannion Joe Rusinak Ben Morrey Micah Hladish Chinedum Okpukpara-Ha Colin O'Hare John Weiss Devin Thielmann Sam McGee Ben Malcom	BBCHS Lockport Township Homewood FLossmoor Lincoln-Way East Victor J. Andrew Victor J. Andrew Lincoln-Way East Amos Alonzo Stagg Sandburg Lincoln-Way West Amos Alonzo Stagg Lincoln-Way West Lincoln-Way West Lockport Township Lincoln-Way East Lockport Township Lincoln-Way East Lincoln-Way East Lincoln-Way East Lincoln-Way East Lincoln-Way East Lincoln-Way East Bolingbrook High School Lincoln-Way East Bolingbrook High School Lincoln-Way East Lincoln-Way East Lincoln-Way East Victor J. Andrew BBCHS Sandburg Thornwood Victor J. Andrew Lincoln-Way East Victor J. Andrew Sandburg Homewood FLossmoor Lockport Township Sandburg Amos Alonzo Stagg Lincoln-Way East	23:51.3 23:51.3 24:01.6 24:11.8 24:12.6 24:16.5 24:17.0 24:17.8 24:17.0 24:17.8 24:18.2 24:21.7 24:30.9 24:39.6 24:41.6 24:45.7 24:47.1 24:52.1 24:52.4 25:02.6 25:24.9 25:25.2 25:29.7 25:30.4 26:04.1 26:04.1 26:04.1 26:04.1 26:04.1 26:04.1 26:04.1 26:04.1 26:04.1 26:04.1 26:04.1 26:04.1 26:04.1 26:04.1 26:04.1 26:04.1 26:04.1 26:04.1 26:05.9 27:16.2 27:25.0 27:25.1 27:27.5 27:30.1 27:27.5	7:57/M 8:07/M 8:04/M 8:04/M 8:05/M 8:06/M 8:06/M 8:06/M 8:06/M 8:10/M 8:13/M 8:14/M 8:14/M 8:15/M 8:17/M 8:17/M 8:21/M 8:21/M 8:21/M 8:21/M 8:21/M 8:21/M 8:21/M 8:21/M 8:21/M 8:21/M 8:21/M 8:21/M 8:21/M 8:21/M 8:21/M 8:21/M 8:21/M 8:21/M 8:21/M 8:21/M 8:21/M 8:21/M 8:21/M 8:21/M 8:21/M 8:21/M 8:21/M 8:21/M 8:21/M 8:21/M 8:21/M 8:21/M 8:21/M 8:21/M 8:21/M 8:21/M 8:21/M 8:21/M 8:21/M 8:21/M 8:21/M 8:21/M 8:21/M 8:21/M 8:21/M 8:21/M 8:21/M 8:21/M 8:21/M 8:21/M 8:21/M 8:21/M 8:21/M 8:21/M 8:21/M 8:21/M 8:21/M 8:21/M 8:21/M 8:21/M 8:21/M 8:21/M 8:21/M 8:21/M 8:21/M 8:21/M 8:21/M 8:21/M 8:21/M 8:21/M 8:21/M 8:21/M 8:21/M 8:21/M 8:21/M 8:21/M 8:21/M 8:21/M 8:21/M 8:21/M 8:21/M 8:21/M 8:21/M 8:21/M 8:21/M 8:21/M 8:21/M 8:21/M 8:21/M 8:21/M 8:21/M 8:21/M 8:21/M 8:21/M 8:21/M 8:21/M 8:21/M 8:21/M 8:21/M 8:21/M 8:21/M 8:21/M 8:21/M 8:21/M 8:21/M 8:21/M 8:21/M 8:21/M 8:21/M 8:21/M 8:21/M 8:21/M 8:21/M 8:21/M 8:21/M 8:21/M 8:21/M 8:21/M 8:21/M 8:21/M 8:21/M 8:21/M 8:21/M 8:21/M 8:21/M 8:21/M 8:21/M 8:21/M 8:21/M 8:21/M 8:21/M 8:21/M 8:21/M 8:21/M 8:21/M 8:21/M 8:21/M 8:21/M 8:21/M 8:21/M 8:21/M 8:21/M 8:21/M 8:21/M 8:21/M 8:21/M 8:21/M 8:21/M 8:21/M 8:21/M 8:21/M 8:21/M 8:21/M 8:21/M 8:21/M 8:21/M 8:21/M 8:21/M 8:21/M 8:21/M 8:21/M 8:21/M 8:21/M 8:21/M 8:21/M 8:21/M 8:21/M 8:21/M 8:21/M 8:21/M 8:21/M 8:21/M 8:21/M 8:21/M 8:21/M 8:21/M 8:21/M 8:21/M 8:21/M 8:21/M 8:21/M 8:21/M 8:21/M 8:21/M 8:21/M 8:21/M 8:21/M 8:21/M 8:21/M 8:21/M 8:21/M 8:21/M 8:21/M 8:21/M 8:21/M 8:21/M 8:21/M 8:21/M 8:21/M 8:21/M 8:21/M 8:21/M 8:21/M 8:21/M 8:21/M 8:21/M 8:21/M 8:21/M 8:21/M 8:21/M 8:21/M 8:21/M 8:21/M 8:21/M 8:21/M 8:21/M 8:21/M 8:21/M 8:21/M 8:21/M 8:21/M 8:21/M 8:21/M 8:21/M 8:21/M 8:21/M 8:21/M 8:21/M 8:21/M 8:21/M 8:21/M 8:21/M 8:21/M 8:21/M 8:21/M 8:21/M 8:21/M 8:21/M 8:21/M 8:21/M 8:21/M 8:21/M 8:21/M 8:21/M 8:21/M 8:21/M 8:21/M 8:21/M 8:21/M 8:21/M 8:21/M 8:21/M 8:21/M 8:21/M 8:21/M 8:21/M 8:21/M 8:21/M 8:21/M 8:21/M 8:21/M 8:21/M 8:21/M 8:21/M 8:21/M 8:21/M 8:21/M 8:21/M 8:21/M 8:21/M 8:21/M 8:21/M 8:21/M 8:21/M 8:21/M 8:21/M 8:
102 103 104 105 106 107 108 110 111 112 113 114 115 116 117 120 121 122 123 124 125 126 127 128 129 130 131 131 131 131 131 131 131 131 131	(> (> (> (> (> (> (> (> (> (> (> (> (> (387 5417 714 7214 3504 516 516 516 517 541 541 541 541 541 541 541 541 541 541	Isaiah Swilley Isaac Bratt Michael Shelley Noah Mize Josh Subang Connor Owsianiak Jared Streans Sam Sobieszczyk Danny Carroll Manny Tsoukatos Nick Jreisat Mcclelland Myles John Farley Ryan Ball Luke Reiter Dynia Nolan Timothy Nielsen Rob Hahn Connor Gedmin Jonah Hladish Ian Blankenburg Anthony Flores Patrick Mugg Payton Blachard Kyle Lovell Trevor Vuillame Joe Hauser Emmanuel Villalobos Chandler Cox Jonathon Vales Jermaine Johnson Mike Mannion Joe Rusinak Ben Morrey Micah Hladish Chinedum Okpukpara-Ha Colin O'Hare John Weiss Devin Thielmann Sam McGee	BBCHS Lockport Township Homewood FLossmoor Lincoln-Way East Victor J. Andrew Victor J. Andrew Lincoln-Way East Amos Alonzo Stagg Sandburg Lincoln-Way East Victor J. Andrew Lincoln-Way West Amos Alonzo Stagg Lincoln-Way East Victor J. Andrew Lincoln-Way East Lincoln-Way East Lockport Township Lincoln-Way East Amos Alonzo Stagg Sandburg Lincoln-Way East Lincoln-Way East Lincoln-Way East Lincoln-Way East Lincoln-Way East Bolingbrook High School Lincoln-Way East Lincoln-Way East Lincoln-Way East Victor J. Andrew BBCHS Sandburg Thornwood Victor J. Andrew Lincoln-Way East Victor J. Andrew Sandburg nHomewood FLossmoor Lockport Township Sandburg Amos Alonzo Stagg Lincoln-Way East	23:51.3 23:51.3 24:01.6 24:11.8 24:12.6 24:16.5 24:17.0 24:17.8 24:17.0 24:17.8 24:18.2 24:21.7 24:30.9 24:39.6 24:41.6 24:45.7 24:47.1 24:52.1 24:52.4 25:02.6 25:24.9 25:25.2 25:29.7 25:30.4 26:04.1 26:04.1 26:04.1 26:04.1 26:04.1 26:04.1 26:04.1 26:04.1 26:04.1 26:04.1 26:04.1 26:04.1 26:04.1 26:04.1 26:04.1 26:04.1 26:04.1 26:04.1 26:05.9 27:16.2 27:25.0 27:25.1 27:27.5 27:30.1 27:27.5	7:57/M 7:58/M 8:00/M 8:04/M 8:04/M 8:05/M 8:06/M 8:06/M 8:06/M 8:10/M 8:114/M

t

5

145 146	(> 7)	356 647	Grant Schuntz Nick Smolenski	Amos Alonzo Stagg Sandburg	28:38.3 9:33/M 28:41.3 9:34/M
	(> 7)				
147	(> 7)	349	Christian Jennings	Amos Alonzo Stagg	28:43.1 9:34/M
148	(> 7)	367	Carson Chisum	BBCHS	29:16.7 9:45/M
149	(> 7)	605	Philip Cavazos	Sandburg	29:58.7 9:59/M
150	(> 7)	337	Aidan Conroy	Amos Alonzo Stagg	30:02.4 10:01/M
151	(> 7)	453	Mitch Dahlstrom	Lincoln-Way East	30:30.6 10:10/M
152	(> 7)	336	Nick Buralli	Amos Alonzo Stagg	30:32.9 10:11/M
153	(> 7)	696	Jack Greaney	Victor J. Andrew	30:36.0 10:12/M
154	(> 7)	449	Cole Butterfield	Lincoln-Way East	30:42.9 10:14/M
155	(> 7)	432	Noah Leonard	Lincoln-Way Central HS	31:01.3 10:20/M
156	(< 5)	673	Traveon French	Thornwood	31:01.7 10:20/M
157	69	405	Ian Borrow	Homewood FLossmoor	31:33.8 l0:31/M
158	(> 7)	512	Ben Simmons	Lincoln-Way East	31:35.3 10:32/M
159	(> 7)	558	Carlson Vincent	Lincoln-Way West	33:04.9 11:01/M
160	(> 7)	385	Ayden Schroeder	BBCHS	33:08.9 11:03/M
161	(> 7)	713	Emilio Nieto	Victor J. Andrew	36:53.5 12:18/M

Team Summary Report - Boys

Boys F/S

All Runners

	Top 5		Finishers							
Place Team	Places	1	2	3	4	<u>5</u>	<u>6*</u>	<u>7*</u>		
1 Sandburg Top 5 Times: 1:30:32.7	. 34	1	2	7	11	13	20	21		
2 Lincoln-Way West Top 5 Times: 1:34:22.4	66	8	9	12	14	23	28	38		
3 Lockport Township Top 5 Times: 1:36:13.2	102	3	4	26	34	35	42	52		
4 Lincoln-Way East Top 5 Times: 1:38:49.5	130	5	22	29	33	41	43	49		
5 Lincoln-Way Central HS Top 5 Times: 1:40:15.3	147	10	15	37	39	46	53	61		
6 Victor J. Andrew Top 5 Times: 1:40:47.3	150	16	17	30	40	47	54	56		
7 BBCHS Top 5 Times: 1:39:51.2	152	6	27	32	36	51	57	62		
8 Bolingbrook High School Top 5 Times: 1:41:11.2	160	19	24	25	44	48	55	67		
9 Amos Alonzo Stagg Top 5 Times: 1:51:55.8	258 ·	31	45	58	60	64	65	66		
10 Homewood FLossmoor Top 5 Times: 1:54:59.8	258	18	50	59	63	68	69			
Inc. Thornwood Top 5 Times:	3 finishers									

Detail Team Results - Boys

Boys F/S

All Runners

Sandburg Finish Position - 1

Team Score (places): 34 Team Score (times): 1:30:32.7 Average Time: 18:06.5

•			Overall	Cum.		Cum.	Time
Place	Bib No	Name	Place	Place	<u>Time</u>	<u>Time</u>	Back
1	649	Ismail Tineh	1	1	17:07.9	17:07.9	0:00.0
2	596	Ahmad Alhayek	2	3	17:34.3	34:42.3	0:26.3
3	643	Tommy Sieczkowski	7	10	18:06.6	52:48.9	0:58.6

4	630	Sean Marquardt	11		21	18:43.7	1:11:32.6	1:35.7
5	606	Niall Chaundry	13		34	19:00.1		1:52.1
6	618	Indy Hauter	20		54	19:31.5	1:50:04.2	2:23.5
7	635	Michael Molloy	21		75	19:31.3		
		-		-	13		2:09:37.7	2:25.5
8	639	Brock Rice	More Than			20:06.8	2:29:44.6	2:58.8
9	637,	Colin Pearson	More Than	n 7		20:11.8	2:49:56.4	3:03.8
10	617	Owen Harty	More Than	n 7		20:36.9	3:10:33.3	3:28.9
11	613	Oliver Durkin	More Than	n. 7		20:45.5	3:31:18.9	3:37.6
12	614	Jackson Fornek	More Than	n 7		20:47.1	3:52:06.0	3:39.1
13	612	John Durkin	More Than	n 7		20:57.2	4:13:03.3	3:49.2
14	654	Noah White	More Than	n 7		22:02.7	4:35:06.1	4:54.8
15	620	Cameron Hester	More Than	n 7		22:22.5	4:57:28.6	5:14.5
16	627	Will Kupczyk	More Than	n 7		22:30.9	5:19:59.6	5:23.0
17	625	Sean Kirby	More Than	n 7		22:38.1	5:42:37.7	5:30.1
18	626	Tim Kircher	More Than	n 7		22:39.0	6:05:16.8	5:31.0
19	644	Bobby Skrocki	More Than	n 7		23:27.7	6:28:44.5	6:19.7
20	604	Danny Carroll	More Than	n 7		24:17.8	6:53:02.4	7:09.9
21	621	Jonah Hladish	More Than	n 7		25:02.6	7:18:05.1	7:54.7
22	651	Jonathon Vales	More Than	n 7		26:22.9	7:44:28.1	9:14.9
23	622	Micah Hladish	More Than	n 7		27:16.2	8:11:44.3	10:08.2
24	653	John Weiss	More Than	n 7		27:27.5	8:39:11.9	10:19.6
25	647	Nick Smolenski	More Than	n 7		28:41.3	9:07:53.2	11:33.4
26	605	Philip Cavazos	More Than	n 7		29:58.7	9:37:52.0	12:50.7

Lincoln-Way West Finish Position -

Team Score (places): 66 Team Score (times): 1:34:22.4 Average Time: 18:52.4

			Overall		Cum.		Cum.	Time
Place	Bib No	Name	Place		Place	Time	Time	Back
1	527	Ryan Bobby			8	18:20.5	18:20.5	1:12.5
2	533	Auchstetter Jack	9		17	18:31.0	36:51.6	1:23.0
3	551	Macie Robert	12		29	18:47.5	55:39.1	1:39.5
4	547	Reyes Nicolas	14		43	19:09.2	1:14:48.3	2:01.2
5	535	Cogan Jackson	23		66	19:34.0	1:34:22.4	2:26.1
6	531	Thompson Emmett	28		94	19:56.5	1:54:18.9	2:48.5
7	528	Pearl Caden	38		132	20:42.4	2:15:01.4	3:34.4
8	543	Korpitz Michael	More Tha	n 7		20:49.8	2:35:51.2	3:41.8
9	529	Noland Clay	More Tha	n 7		20:52.7	2:56:43.9	3:44.7
10	546	Knutson Nathaniel	More Tha	n 7		21:14.1	3:17:58.0	4:06.1
11	540	Scheer John	More Tha	n 7		21:33.1	3:39:31.2	4:25.1
12	530	Fish Daniel	More Tha	n 7		21:34.3	4:01:05.5	4:26.3
13	553	Willis Ryan	More Tha	n 7		21:53.9	4:22:59.5	4:46.0
14	539	Martin Joey	More Tha	n 7		21:58.1	4:44:57.6	4:50.1
15	537	Gryga Jake	More Tha	n 7		22:15.6	5:07:13.3	5:07.6
16	538	Ryan Jake	More Tha	n 7		23:04.1	5:30:17.4	5:56.1
17	541	Boswell Joshua	More Tha	ın 7		23:08.2	5:53:25.7	6:00.2
18	552	Stripeik Ryan	More Tha	n 7		23:08.8	6:16:34.5	6:00.8
19	556	Griffin Vaughn	More Tha	n 7		23:40.9	6:40:15.4	6:32.9
20	549	Branch Payton	More Tha	n 7		23:46.3	7:04:01.7	6:38.3
21	545	Mcclelland Myles	More Tha	m 7	·	24:30.9	7:28:32.6	7:22.9
22	548	Dynia Nolan	More Tha	7 מו		24:45.7	7:53:18.4	7:37.7
23	558	Carlson Vincent	More Tha	n 7		33:04.9	8:26:23.3	15:56.9

Lockport Township Finish Position -

Team Score (places): 102 Team Score (times): 1:36:13.2 Average Time: 19:14.6

			Overall	Cum.		Cum.	Time
Place	Bib No	Name	Place	Place	Time	Time	Back
1	569	Devan Callahan	3	3	17:50.9	17:50.9	0:42.9
2	591	Austin Molitor	4	7	17:57.7	35:48.7	0:49.8
3	578	Joel Gonzalez	26	33	19:51.9	55:40.6	2:43.9
4	748	John Szwab	34	67	20:15.0	1:15:55.6	3:07.0
5	743	Noah Peake	35	102	20:17.6	1:36:13.2	3:09.6
6	584	John Kajmowicz	42	144	21:01.6	1:57:14.9	3:53.6
7	589	Collin Lippe	52	196	21:27.3	2:18:42.2	4:19.3
8	572	Brian Capdeville	More Than	7	21:37.4	2:40:19.7	4:29.5
9	567	Isaac Bratt	More Than	7	23:53.3	3:04:13.0	6:45.3
10	592	Timothy Nielsen	More Than	7	24:47.1	3:29:00.1	7:39.1
. 11	593	Colin O'Hare	More Than	7	27:25.1	3:56:25.3	10:17.2

Lincoln-Way East Finish Position - 4

Team Score (places): 130 Team Score (times): 1:38:49.5 Average Time: 19:45.9

			Overall	Cum.		Cum.	Time
Place	Bib No	Name	Place	Place	Time	Time	Back
1	505	Nolan Rodgers	5	5	18:03.7	18:03.7	0:55.7
2	503	Steve Roberts	22	27	19:33.6	37:37.3	2:25.7
3	460	Nolan Enright	29	56	20:00.2	57:37.6	2:52.2
4	496	Ryan O'Conner	33	89	20:11.7	1:17:49.3	3:03.7
5	450	Blake Carleon	/11	130	21.00 2	1.20.40 E	2.52.2

SWSC Pre-Conference Meet

August 21, 2018

www.raceresultsplus.com River City Race Management

Overall Finish List - Boys

Boys Varsity

All Runners

Place Plac	0'all	Adj	Dib We	Name	Weare.	Time	Pres
2 2 431 Jared Kreis Lincoln-Way Central HS 15:36.6 5:12/M 4 4 616 Will Giblin Sandburg 16:13.2 5:24/M 4 4 616 Will Giblin Sandburg 16:13.2 5:24/M 5 5 5 640 Sam Rodriquez Sandburg 16:19.1 5:26/M 6 6 554 John Stiglic Lincoln-Way West 16:19.7 5:26/M 8 8 466 Brett Gardner Lincoln-Way East 16:21.4 5:27/M 8 9 762 Dornar Baske Lockport Township 16:37.0 5:28/M 10 10 629 Griffin Lehnhardt Lincoln-Way Central HS 16:21.5 5:36/M 11 10 629 Griffin Lehnhardt Lincoln-Way Central HS 16:23.7 5:36/M 12 12 444 Andrew Engert Lincoln-Way Central HS 16:43.9 5:36/M 13 13 611 Connor Devlin Sandburg 17:00.4 5:36/M 14 14 744 Marc Schelli Lockport Township 17:04.7 5:41/M 15 15 362 Grant Wright Amos Alonzo Stagg 17:12.8 5:44/M 16 16 373 Jacob Fritz BBCHS 17:16.6 5:45/M 17 17 580 Jacob Hinchley Lockport Township 17:10.4 7 5:44/M 18 (7) 652 Ben Walter Sandburg 17:11.8 5:46/M 19 18 594 Aldan Pajeau Lockport Township 17:11.8 5:46/M 20 19 501 A) Pulido Lincoln-Way East 17:12.5 5:46/M 21 20 544 William Motto Lincoln-Way West 17:12.5 5:46/M 22 (7) 634 Alox Miller Sandburg 17:24.5 5:46/M 23 21 689 Jack Ballard Victor J. Andrew 17:35.5 5:52/M 24 22 25 548 Nolan Krol Lincoln-Way West 17:13.5 5:52/M 25 22 542 Nolan Krol Lincoln-Way West 17:15.5 5:52/M 26 25 383 Kollen Saindon BENIS Lincoln-Way Gentral HS 17:59.9 6:00/M 30 27 374 Grayson Gonski Lincoln-Way Gentral HS 17:59.9 6:00/M 30 27 374 Grayson Gonski Lincoln-Way Central HS 18:03.2 6:01/M 31 28 561 Michael Barber Lockport Township 17:59.9 6:00/M 32 29 429 Erik Johnson Lincoln-Way Central HS 18:03.2 6:01/M 33 30 351 Aldan O'Leary Anos Alonzo Stagg 18:11.3 6:04/M 34 (7) 699 7] Cosleer Sandburg 18:03.9 6:01/M 31 28 561 Michael Barber Lockport Township 17:59.9 6:00/M 32 29 429 Erik Johnson Elincoln-Way Central HS 18:03.9 6:01/M 33 30 351 Aldan O'Leary Anos Alonzo Stagg 18:14.6 6:05/M 34 37 40 Grayson Gonski Lincoln-Way Central HS 18:03.9 6:01/M 35 31 475 Jake Heimlich Lincoln-Way Central HS 18:03.9 6:01/M 36 (7) 648 Jeffrey Spaargaren BGENS 18:04/M 6:06/M 37 40 50 50 50 50 50 50 50 50 50 50 50 50 50	FIACE	FIACE	BID NO	Name	<u>ream</u>	11110	race
3 3 615 Ben Giblin Sandburg 16:13.2 5:24/M 4 4 616 Will Giblin Sandburg 16:13.3 5:24/M 5 5 640 Sam Rodriquez Sandburg 16:19.7 5:26/M 7 7 601 Nico Calderon Sandburg 16:19.7 5:26/M 8 8 646 Brett Gardner Lincoln-Way West 16:19.7 5:26/M 9 9 742 Donvan Paske Lockport Township 16:37.0 5:32/M 10 10 629 Griffin Lehnhardt Sandburg 16:45.9 5:33/M 11 11 424 Andrew Englert Lincoln-Way Central HS 16:53.1 5:38/M 12 12 645 Eddie Slack Sandburg 16:53.9 5:38/M 13 13 611 Connor Devlin Sandburg 17:00.4 5:40/M 14 14 744 Marc Schell Lockport Township 17:00.4 5:40/M 15 15 362 Grant Wright Banes Alonno Stagg 17:11.6 5:44/M 17 17 363 Grant Wright Banes Alonno Stagg 17:11.6 5:44/M 18 79 652 Ben Malter Bench Township 17:11.8 5:46/M 19 18 594 Aldan Pajesu Lockport Township 17:11.8 5:46/M 19 18 594 Aldan Pajesu Lockport Township 17:11.8 5:46/M 20 19 501 Aj Pulido Lincoln-Way East 17:19.5 5:46/M 21 20 544 William Motto Lincoln-Way East 17:19.5 5:49/M 22 25 24 Nolan Krol Lincoln-Way West 17:21.9 5:49/M 23 21 689 Jack Ballard Victor J. Andrew 17:36.5 5:52/M 24 22 542 Nolan Krol Lincoln-Way West 17:30.5 5:52/M 25 23 421 Jackson Burriss Lincoln-Way West 17:37.2 5:58/M 26 27 705 Jacob Malinoff Victor J. Andrew 17:59.9 6:00/M 29 25 386 Alexander Kistinger BECKS Sandburg 17:19.9 6:00/M 20 27 374 Grayson Gonski Sandburg 17:59.9 6:00/M 20 37 374 Grayson Gonski Sandburg 17:59.9 6:00/M 38 39 34 515 Cam Taylor Lincoln-Way Central HS 18:	1	1	392	Tyler Cushing	Bolingbrook High School	15:34.2	5:11/M
4 4 616 Will ciblin Sandburg 16:13.9 5:24/M 5 5 640 San Rodriquez Sandburg 16:13.9 5:224/M 6 6 554 John Stiglic Lincoln-Way West 16:19.7 5:26/M 7 7 7 601 Nico Calderon Sandburg 16:21.4 5:22/M 8 8 468 Brett Gardner Lincoln-Way East 16:23.7 5:28/M 10 10 629 Griffin Lehnhardt Sandburg 16:37.0 5:32/M 11 11 424 Andrew Englert Lincoln-Way Central HS 16:53.5 5:35/M 12 11 424 Andrew Englert Lincoln-Way Central HS 16:53.1 5:35/M 13 11 611 Commor Dev Sandburg 16:53.1 5:35/M 14 11 611 Commor Dev Sandburg 16:53.1 5:35/M 15 15 362 Grant Wright Sandburg 17:04.7 5:41/M 15 15 362 Grant Wright Sandburg 17:12.4 5:45/M 16 16 373 Jacob Fritz BECNS 17:16.6 5:45/M 17 17 580 Jacob Hanchley Lockport Township 17:17.6 5:45/M 18 (c) 7) 652 Ben Walter Sandburg 17:12.6 5:45/M 18 (c) 7) 652 Ben Walter Sandburg 17:12.8 5:46/M 19 18 594 Aldan Pajeau Lockport Township 17:17.8 5:46/M 19 18 594 Aldan Pajeau Lockport Township 17:17.8 5:46/M 20 19 501 A) Pulido Lincoln-Way East 17:19.5 5:46/M 21 20 544 William Motto Lincoln-Way East 17:19.5 5:46/M 21 20 544 William Motto Lincoln-Way West 17:19.5 5:46/M 22 27 62 54 Mala Kniller Sandburg 17:24.5 5:52/M 23 21 689 Jack Ballard Victor J. Andrew 17:36.5 5:52/M 24 22 542 Volan Krol Lincoln-Way West 17:37.2 5:52/M 25 23 421 Jackson Burriss Lincoln-Way Gentral HS 17:45.6 5:58/M 27 24 25 538 Alexander Kistinger BECNS 18:60/M 28 25 586 Alexander Kistinger BECNS 18:60/M 29 25 586 Alexander Kistinger BECNS 18:60/M 30 27 374 Grayson Gonski BECNS 18:60/M 31 28 561 Michael Barber Lockport Township 17:59.9 6:00/M 32 29 429 Erix Johnson Lincoln-Way Central HS 18:03.9 6:01/M 33 30 351 Aldan O'Leary Anos Alonso Stagg 18:11.4 6:05/M 34 (c) 7) 648 Jeffrey Spaargaren BECNS 18:30/M 35 31 4075 Jake Heimlich Lincoln-Way Central HS 18:03.9 6:01/M 36 (c) 7) 649 Jeffrey Spaargaren BECNS 18:30/M 37 37 642 Math Ballard Lincoln-Way Central HS 18:03.9 6:01/M 38 33 444 Tom Arnoth Lincoln-Way Central HS 18:03.9 6:01/M 39 34 515 Cam Taylor Lincoln-Way Central	2	2	431	Jared Kreis	Lincoln-Way Central HS	15:36.6	5:12/M
5							
6 6 554 John Stiglic Lincoln-Way West 16:19.7 5:26/M 8 8 468 Brett Gardner Lincoln-Way East 16:21.4 5:27/M 10 10 629 Griffin Lehnhardt Sandburg 16:45.9 5:38/M 11 11 424 Andrew Englert Lincoln-Way Central HS 16:53.1 5:38/M 12 12 645 Eddie Slack Sandburg 16:53.1 5:38/M 13 13 611 Connor Devlin Sandburg 16:53.1 5:38/M 14 14 744 Marc Schelli Lockport Township 17:04.7 5:43/M 16 16 373 Jacob Fritz BBCHS 17:16.6 5:45/M 17 17 550 Jacob Minchley Lockport Township 17:04.7 5:43/M 18 (> 7) 652 Ben Walter Sandburg 17:16.6 5:45/M 19 18 594 Aldan Pajeau Lockport Township 17:18.8 5:46/M 20 19 501 A) Fulldo Lincoln-Way East 17:19.5 5:46/M 21 19 18 594 Aldan Pajeau Lockport Township 17:11.8 5:46/M 22 (> 7) 544 Milliam Motto Lincoln-Way East 17:19.5 5:46/M 23 12 (> 7) 544 Milliam Motto Lincoln-Way Mest 17:22.9 5:47/M 24 (> 7) 652 Ben Walter Sandburg 17:18.8 5:46/M 24 (> 7) 652 Ben Walter Sandburg 17:18.5 5:46/M 25 19 19 S01 A) Fulldo Lincoln-Way East 17:19.5 5:46/M 26 (> 7) 652 Lan MoGrath Sandburg 17:18.5 5:46/M 27 24 10 Jacob Minchley Lockport Township 17:18.5 5:46/M 28 25 23 421 Jackbon Burriss Lincoln-Way West 17:35.5 5:52/M 29 26 586 Alexander Kistinger 17:46.9 5:54/M 20 27 374 Grayson Gonski BECHS 17:50.9 5:59/M 21 22 23 427 Jackbon Burriss Lincoln-Way Central HS 17:43.6 5:54/M 28 25 333 Kellen Saindon BECHS 17:50.9 5:60/M 29 26 586 Alexander Kistinger Lockport Township 17:59.9 6:00/M 30 27 374 Grayson Gonski BECHS 17:50.9 5:60/M 31 28 561 Michael Barber Lockport Township 18:03.9 6:01/M 31 28 561 Michael Barber Lockport Township 18:03.9 6:01/M 31 28 561 Michael Barber Lockport Township 18:03.9 6:01/M 31 28 561 Michael Barber Lockport Township 18:03.9 6:01/M 31 28 561 Michael Barber Lockport Township 18:03.9 6:01/M 32 29 429 Fix Johnson Lincoln-Way Central HS 18:03.9 6:01/M 33 30 351 Aidan O'Leary Amos Moloro Stagg 18:11.3 6:04/M 34 (> 7) 609 Tj Cosler Sandburg 18:14.6 6:05/M 35 31 475 Jake Heimlich Lincoln-Way Central HS 18:11.7 6:05/M 31 32 34 54 Town Arndt Lincoln-Way Central HS 18:11.7 6:05/M 38 31 447 5 Jake Heimlich Loc							
7				•			
8 8 468 Brett Gardmer Lincoln-Way East 16:22.7 5:22/M 10 10 629 Griffin Lehnhardt Sandburg 16:45.9 5:35/M 11 11 424 Andrew Englert Lincoln-Way Central HS 16:53.1 5:38/M 12 12 645 Eddie Slack Sandburg 16:53.9 5:38/M 13 13 6il Connor Devlin Sandburg 16:53.9 5:38/M 14 14 744 Marc Schelli Lockport Township 17:04.7 5:40/M 15 15 362 Grant Wright Amos Alonzo Stagg 17:12.8 5:44/M 16 16 373 Jacob Fritz BBCHS 17:16.6 5:45/M 17 17 560 Jacob Hinchley Lockport Township 17:12.8 5:44/M 18 (> 7) 652 Ben Walter Sandburg 17:18.5 5:46/M 18 (> 7) 652 Ben Walter Sandburg 17:18.5 5:46/M 19 18 594 Aidan Pajeau Lockport Township 17:18.5 5:46/M 20 19 501 Aj Pulido Lincoln-Way East 17:19.5 5:46/M 21 20 344 William Motto Lincoln-Way Mest 17:21.9 5:47/M 22 (> 7) 634 Alox Millor Sandburg 17:22.9 5:47/M 22 (> 7) 634 Alox Millor Sandburg 17:22.9 5:55/M 23 22 22 32 33 Alox Ballard Victor J. Andrew 17:22.9 5:55/M 24 (> 7) 52/Askon Burriss Lincoln-Way Mest 17:52.5 5:55/M 25 (> 7) 32 40 Alox Millor Sandburg 17:55.5 5:55/M 26 (> 7) 51 Alox Waltinor Sandburg 17:55.9 5:55/M 27 24 705 Jacob Walinoff Victor J. Andrew 17:55.9 5:55/M 28 22 22 33 Alox Mallor Sandburg 17:55.9 5:55/M 29 26 366 Aloxander Kistinger 17:55.9 6:00/M 30 27 374 Grayono Gonski BCKS 17:59.4 6:00/M 31 28 561 Michael Barber Lockport Township 17:59.9 6:00/M 31 28 561 Michael Barber Lockport Township 18:03.9 6:01/M 31 28 561 Michael Barber Lockport Township 18:03.9 6:01/M 31 33 30 351 Aidan O'Leary Amos Alonzo Stagg 18:11.3 6:04/M 34 (> 7) 6:09 7 Cosler Sandburg 18:14.4 6:05/M 39 34 515 Cam Taylor Lockport Township 18:03.9 6:01/M 40 35 402 Prue Thomas Boliopbrook High School 18:33.5 6:11/M 41 36 523 Ben Zinsky Lincoln-Way East 18:14.7 6:05/M 42 0 7) 6:48 Aloxandra Lincoln-Way East 18:14.7 6:05/M 43 10 7) 6:48 Aloxandra Lincoln-Way Central HS 18:13.5 6:11/M 44 3 6 523 Ben Zinsky Lincoln-Way East 18:13.5 6:11/M 45 40 346 Colin Robart Amos Alonzo Stagg 18:14.8 6:11/M 45 40 346 Colin Robart Amos Alonzo Stagg 18:14.8 6:11/M 46 41 97 Jos Pasyk Lincoln-Way East 18:23.6 6:11/M 47 (> 7) 6:48 A				-	•		
9 9 742 Donvan Paske Lockport Township 16:37.0 5:32/M 10 10 629 Griffin Lehnhardt Sandburg 16:65.9 5:35/M 11 11 424 Andrew Englert Lincoln-Way Central HS 16:53.9 5:38/M 13 13 611 Connor Devlin Sandburg 17:00.4 5:40/M 14 14 744 Marc Schelli Lockport Township 17:00.4 5:40/M 15 15 362 Grant Wright Amos Alonzo Stagg 17:12.8 5:44/M 16 16 373 Jacob Fritz BBCHS 17:16.6 5:45/M 17 17 580 Jacob Hinchley Lockport Township 17:16.6 5:45/M 18 (>7) 652 Ben Walter Sandburg 17:18.8 5:46/M 19 18 594 Aidan Pajeau Lockport Township 17:17.8 5:46/M 19 18 594 Aidan Pajeau Lockport Township 17:19.1 5:46/M 20 19 501 Aj Pulido Lincoln-Way Best 17:19.5 5:46/M 21 20 544 William Motto Lincoln-Way West 17:21.9 5:47/M 23 21 689 Jack Ballard Victor J. Andrew 17:36.5 5:52/M 24 22 542 Sholan Krol Lincoln-Way West 17:37.2 5:55/M 25 23 421 Jackson Burriss Lincoln-Way West 17:37.2 5:55/M 26 (>7) 632 Alon Mothal Lincoln-Way West 17:37.2 5:55/M 27 24 705 Jacob Malinoff Victor J. Andrew 17:55.9 5:55/M 28 25 383 Kellen Saindong 29 26 586 Alexander Kistinger Victor J. Andrew 17:55.9 6:00/M 30 27 374 Grayson Gonski BBCHS 17:59.4 6:00/M 31 28 561 Michael Barber Lockport Township 17:59.4 6:00/M 31 28 561 Michael Barber Lockport Township 17:59.6 6:00/M 32 29 429 Erik Johnson Lincoln-Way Central HS 17:55.9 6:00/M 33 33 33 33 34 51 Aidan O'Leary Anne Alonzo Stagg 18:11.3 6:00/M 34 (>7) 609 7] Cosler Sandburg 17:59.4 6:00/M 35 32 378 Noah Kumann BBCHS 18:10-01-Way East 18:10.2 6:00/M 36 (>7) 648 Jeffrey Spaargaren Sandburg 18:13.5 6:00/M 37 32 378 Noah Kumann BBCHS 18:10-01-Way East 18:19.7 6:10/M 46 41 497 Joe Pasyk Lincoln-Way Central HS 18:10.2 6:00/M 47 (>7) 649 Jeffrey Spaargaren Sandburg 18:13.5 6:12/M 48 (>7) 649 Jeffrey Spaargaren Sandburg 18:13.5 6:12/M 49 (<5) 670 Austral Michael Sarber Lockport Township 18:19.5 6:00/M 40 35 60:7 Mark Michael Sarber Lockport Township 18:19.5 6:00/M 41 497 Joe Baryk Lincoln-Way East 18:19.7 6:10/M 48 (>7) 649 Jeffrey Spaargaren Sandburg 18:19.5 6:20/M 49 (<5) 670 Austral Mark Sandburg 18:19.5 6:20/M 49 (<5) 670 Austr							
10		_					
12							
13	11	11			Lincoln-Way Central HS		
14							
15							
16					- · · · · · · · · · · · · · · · · · · ·		
17 17 580 Jacob Hinchley Lockport Township 17:17.8 5:46/M 19 18 594 Aidan Pajeau Lockport Township 17:19.1 5:46/M 19 18 594 Aidan Pajeau Lockport Township 17:19.1 5:46/M 20 19 501 Aj Pulido Lincoln-Way East 17:19.5 5:46/M 21 20 544 William Motto Lincoln-Way West 17:21.9 5:47/M 22 (>7) 634 Alex Willer Sandburg 17:27.4 5:49/M 23 21 689 Jack Ballard Victor J. Andrew 17:36.5 5:52/M 24 22 542 Nolan Krol Lincoln-Way West 17:37.2 5:52/M 25 23 421 Jackson Burriss Lincoln-Way Central HS 17:43.6 5:54/M 26 (>7) 632 Ian McGrath Sandburg 17:54.0 5:58/M 27 24 705 Jacob Malinoff Victor J. Andrew 17:57.2 5:58/M 28 25 333 Kellen Saindon BBCHS 17:59.4 6:00/M 30 27 374 Grayson Gonski BBCHS BBCHS 17:59.9 6:00/M 31 28 561 Michael Barber Lockport Township 17:59.9 6:00/M 32 29 429 Erik Johnson Lincoln-Way Central HS 18:03.2 6:00/M 34 (>7) 609 7] Cosler Sandburg 18:103. 6:05/M 34 (>7) 609 7] Cosler Sandburg 18:11.3 6:06/M 35 31 475 Jake Heimlich Lincoln-Way East 18:14.7 6:05/M 36 (>7) 648 Jaffrey Spaargaren Sandburg 18:17.8 6:06/M 33 344 Tom Arndt Lincoln-Way East 18:14.7 6:08/M 34 38 534 Quinn Jack Lincoln-Way East 18:17.8 6:06/M 41 36 523 Ben Zinsky Lincoln-Way East 18:35.0 6:12/M 41 36 523 Ben Zinsky Lincoln-Way East 18:35.0 6:12/M 45 40 346 Colin Hobart Amos Alonzo Stagg 18:11.3 6:04/M 45 40 346 Colin Hobart Amos Alonzo Stagg 18:13.5 6:12/M 45 40 346 Colin Hobart Amos Alonzo Stagg 18:14.7 6:05/M 46 49 70 69 Amora Alonzo Stagg 18:14.7 6:16/M 47 (>7) 642 Matt Sak Sandburg 18:35.6 6:12/M 47 (>7) 642 Matt Sak Sandburg 18:35.6 6:12/M 47 (>7) 642 Matt Sak Sandburg 18:35.6 6:12/M 47 6:16/M 47 6:16/M 526 6:26/M 5				•			
18							
20			652	_		17:18.8	5:46/M
21 20 544 William Motto Lincoln-Way West 17:21.9 5:47/M	19	18	594	Aidan Pajeau	Lockport Township	17:19.1	5:46/M
22 (> 7)							
23							
24 22 542 Molan Krol							
25							
26 (> 7) 632 Ian McGrath Sandburg 17:54.0 5:58/M 27 24 705 Jacob Malinoff Victor J. Andrew 17:57.2 5:59/M 28 25 383 Kellen Saindon BBCHS 17:59.4 6:00/M 29 26 586 Alexander Kistinger Lockport Township 17:59.9 6:00/M 31 28 561 Michael Barber Lockport Township 18:03.2 6:01/M 31 28 561 Michael Barber Lockport Township 18:03.9 6:01/M 32 29 429 Erik Johnson Lincoln-Way Central HS 18:07.2 6:02/M 33 30 351 Aidan O'Leary Amos Alonzo Stagg 18:11.3 6:04/M 34 (> 7) 609 Tj Cosler Sandburg 18:14.4 6:05/M 35 31 475 Jake Heimlich Lincoln-Way East 18:14.7 6:05/M 36 (> 7) 648 Jeffrey Spaargaren Sandburg 18:17.8 6:06/M 38 33 444 Tom Arndt Lincoln-Way East 18:14.4 6:06/M 38 33 444 Tom Arndt Lincoln-Way East 18:24.4 6:08/M 39 34 515 Cam Taylor Lincoln-Way East 18:24.4 6:08/M 40 35 402 Prue Thomas Bolingbrook High School 18:33.5 6:11/M 41 36 523 Ben Zinsky Lincoln-Way East 18:26.4 6:09/M 42 37 423 Lucas Dion Lincoln-Way East 18:35.0 6:12/M 43 38 534 Quinn Jack Lincoln-Way East 18:35.0 6:12/M 44 39 745 Josh Scholl Lockport Township 18:41.7 6:14/M 45 40 346 Colin Hobart Amos Alonzo Stagg 18:41.8 6:14/M 47 (> 7) 642 Matt Sak Sandburg 18:41.8 6:14/M 48 (> 7) 619 Diego Hernandez Sandburg 18:41.8 6:14/M 48 (> 7) 619 Diego Hernandez Sandburg 18:41.8 6:14/M 48 (> 7) 619 Diego Hernandez Sandburg 18:41.8 6:14/M 49 (< 5) 670 Andre Colbert Thornton Township 19:04.6 6:21/M 53 (> 7) 749 Michael Walkosz Lockport Township 19:04.6 6:21/M 53 (> 7) 642 Matt Sak Sandburg 19:13.3 6:24/M 53 (> 7) 643 Sean Pittacora Sandburg 19:13.5 6:12/M 53 (> 7) 645 Kaelm Alvarez Lockport Township 19:13.5 6:24/M 53 (> 7) 646 Kaelm Alvarez Lockport Township 19:13.5 6:25/M 55 (> 7) 631 Kyle Mathas Sandburg 19:13.5 6:22/M 55 (> 7) 631 Kyle Mathas Sandburg 19:13.6 6:22/M 55 (> 7) 636 Kendall Scott Bolingbrook High School 19:16.5 6:25/M 55 (> 7) 637 Kyle Mathas Sandburg 19:13.6 6:22/M 55 (> 7) 636 Chris Pearson Sandburg 19:33.6 6:31/M 60 46 355 Nick Schab Amos Alonzo Stagg 19:26.7 6:29/M 59 (> 7) 636 Chris Pearson Sandburg 19:33.6 6:33/M 61 47 365 Boston Brooks BBCHS 19:47.							
28 25 383 Kellen Saindon BBCHS 17:59.4 6:00/M 30 27 374 Grayson Gonski BBCHS 18:03.2 6:01/M 31 28 561 Michael Barber Lockport Township 18:03.2 6:01/M 31 28 561 Michael Barber Lockport Township 18:03.9 6:01/M 32 29 429 Erik Johnson Lincoln-Way Central HS 18:07.2 6:02/M 33 30 351 Aidan O'Leary Amos Alonzo Stagg 18:11.3 6:04/M 34 (> 7) 609 T] Cosler Sandburg 18:14.4 6:05/M 35 31 475 Jake Heimlich Lincoln-Way East 18:14.7 6:05/M 36 (> 7) 648 Jeffrey Spaargaren BBCHS 18:07.2 6:06/M 38 33 444 Tom Arndt Lincoln-Way East 18:14.7 6:06/M 38 33 444 Tom Arndt Lincoln-Way East 18:24.4 6:08/M 39 34 515 Cam Taylor Lincoln-Way East 18:24.4 6:08/M 40 35 402 Prue Thomas Bolingbrook High School 18:33.5 6:11/M 41 36 523 Ben Zinsky Lincoln-Way East 18:35.0 6:12/M 42 37 423 Lucas Dion Lincoln-Way East 18:35.0 6:12/M 43 38 534 Quinn Jack Lincoln-Way West 18:35.1 6:12/M 45 40 346 Colin Hobart Amos Alonzo Stagg 18:41.8 6:14/M 46 41 497 Joe Pasyk Lincoln-Way East 18:41.7 6:16/M 47 (> 7) 642 Matt Sak Sandburg 18:41.7 6:16/M 48 (> 7) 642 Matt Sak Sandburg 18:41.8 6:16/M 48 (> 7) 649 Diego Hernandez Sandburg 18:53.5 6:18/M 49 (< 5) 670 Andre Colbert Thornton Township 19:04.6 6:21/M 53 (> 7) 638 Sean Fittacora Sandburg 19:10.8 6:23/M 55 (> 7) 631 Kyle Mathas Sandburg 19:10.8 6:23/M 55 (> 7) 631 Kyle Mathas Sandburg 19:13.2 6:24/M 55 (> 7) 632 Kaylamay Machael Walkosz Lockport Township 19:13.2 6:24/M 55 (> 7) 637 Kaylamay Lincoln-Way West 19:10.6 6:27/M 55 (> 7) 637 Kyle Mathas Sandburg 19:15.2 6:25/M 55 (> 7) 637 Kyle Mathas Sandburg 19:15.2 6:25/M 55 (> 7) 636 Kendall Scott Bolingbrook High School 19:16.5 6:25/M 55 (> 7) 636 Kendall Scott Bolingbrook High School 19:15.2 6:26/M 55 (> 7) 636 Chris Pearson Sandburg 19:33.6 6:31/M 60 46 335 Nick Schab Amos Alonzo Stagg 19:23.0 6:28/M 56 (5:26/M 56 6:36/M 56	26	(> 7)	632		=	17:54.0	5:58/M
29 26 586 Alexander Kistinger 30 27 374 Grayson Gonski BBCHS 18:03.2 6:00/M 31 28 561 Michael Barber Lockport Township 18:03.2 6:01/M 32 29 429 Erik Johnson Lincoln-Way Central HS 18:07.2 6:02/M 34 (> 7) 609 Tj Cosler Sandburg 18:11.3 6:04/M 35 31 475 Jake Heimlich 36 (> 7) 648 Jeffrey Spaargaren 37 32 378 Noah Kuxmann 38 33 444 Tom Arndt Lincoln-Way East 39 34 515 Cam Taylor Lincoln-Way East 40 35 402 Prue Thomas Bolingbrook High School 41 36 523 Ben Zinsky Lincoln-Way East 43 38 534 Quinn Jack Lincoln-Way West 43 38 534 Quinn Jack Lincoln-Way West 44 39 745 Josh Scholl Lockport Township 45 40 346 Colin Hobart Amos Alonzo Stagg 18:41.8 6:14/M 47 (> 7) 619 Diego Hernandez Sandburg 18:49.6 6:16/M 48 (> 7) 619 Diego Hernandez Sandburg 18:49.6 6:16/M 55 (> 7) 638 Sean Pittacora Sandburg 18:47.6 6:23/M 55 (> 7) 638 Sean Pittacora Sandburg 18:47.6 6:23/M 56 44 526 Francis Balquin Lincoln-Way West 19:10.6 6:23/M 57 (> 7) 636 Chris Pearson Sandburg 19:33.6 6:31/M 58 (> 7) 636 Chris Pearson Sandburg 19:33.6 6:32/M 58 (> 7) 636 Chris Pearson Sandburg 19:33.6 6:32/M 58 (> 7) 636 Chris Pearson Sandburg 19:33.6 6:32/M 59 (> 7) 636 Chris Pearson Sandburg 19:33.6 6:32/M 59 (> 7) 636 Chris Pearson Sandburg 19:33.6 6:33/M 60 46 355 Nick Schab Amos Alonzo Stagg 19:38.3 6:33/M 61 47 365 Boston Brooks							
30							
28 561 Michael Barber Lockport Township 18:03.9 6:01/M 32 29 429 Erik Johnson Lincoln-Way Central HS 18:07.2 6:02/M 33 30 351 Aidan O'Leary Amos Alonzo Stagg 18:11.3 6:04/M 34 (> 7) 609 Tj Cosler Sandburg 18:14.4 6:05/M 35 31 475 Jake Heimlich Lincoln-Way East 18:14.7 6:05/M 36 (> 7) 648 Jeffrey Spaargaren Sandburg 18:17.8 6:06/M 37 32 378 Noah Kuxmann BBCHS 18:19.7 6:06/M 38 33 444 Tom Arndt Lincoln-Way East 18:29.7 6:06/M 39 34 515 Cam Taylor Lincoln-Way East 18:26.4 6:09/M 40 35 402 Prue Thomas Bolingbrook High School 18:33.5 6:11/M 41 36 523 Ben Zinsky Lincoln-Way East 18:35.0 6:12/M 42 37 423 Lucas Dion Lincoln-Way Central HS 18:35.1 6:12/M 43 38 534 Quinn Jack Lincoln-Way West 18:37.6 6:12/M 44 39 745 Josh Scholl Lockport Township 18:41.7 6:14/M 45 40 346 Colin Hobart Amos Alonzo Stagg 18:41.8 6:14/M 46 41 497 Joe Pasyk Lincoln-Way East 18:47.7 6:16/M 48 (> 7) 642 Matt Sak Sandburg 18:49.6 6:16/M 49 (< 5) 670 Andre Colbert Thornton Township 19:04.6 6:21/M 52 (> 7) 638 Sean Pittacora Sandburg 19:10.8 6:23/M 52 (> 7) 638 Sean Pittacora Sandburg 19:11.3 6:24/M 55 (> 7) 638 Sean Pittacora Sandburg 19:11.3 6:24/M 55 (> 7) 636 Kaelum Alvarez Lockport Township 19:15.2 6:25/M 55 (> 7) 636 Kaelum Alvarez Lockport Township 19:15.2 6:25/M 55 (> 7) 636 Kaelum Alvarez Lockport Township 19:15.2 6:25/M 55 (> 7) 637 Kyle Mathas Sandburg 19:13.3 6:24/M 56 6:27/M 57 (> 7) 477 Cam Kavanaugh Lincoln-Way East 19:20.6 6:27/M 56 6:27/M 57 (> 7) 636 Chris Pearson Sandburg 19:33.6 6:33/M 6:36/M							
32 29 429 Erik Johnson Lincoln-Way Central HS 18:07.2 6:02/M 33 30 351 Aidan O'Leary Amos Alonzo Stagg 18:11.3 6:04/M 35 31 475 Jake Heimlich Lincoln-Way East 18:14.4 6:05/M 36 (> 7) 648 Jeffrey Spaargaren Sandburg 18:14.7 6:05/M 37 32 378 Noah Kuxmann BBCHS 18:19.7 6:06/M 38 33 444 Tom Arndt Lincoln-Way East 18:24.4 6:08/M 40 35 402 Prue Thomas Bolingbrook High School 18:33.5 6:11/M 41 36 523 Ben Zinsky Lincoln-Way East 18:35.0 6:12/M 42 37 423 Lucas Dion Lincoln-Way East 18:35.1 6:12/M 43 38 534 Quinn Jack Lincoln-Way East 18:35.0 6:12/M 42 37 423 Lucas Dion Lincoln-							
33 30 351 Aidan O'Leary Amos Alonzo Stagg 18:11.3 6:04/M 34 (>7) 609 Tj Cosler Sandburg 18:14.4 6:05/M 35 31 475 Jake Heimlich Lincoln-Way East 18:14.7 6:05/M 36 (>7) 648 Jeffrey Spaargaren Sandburg 18:17.8 6:06/M 37 32 378 Noah Kuxmann BBCHS 18:19.7 6:06/M 38 33 444 Tom Arndt Lincoln-Way East 18:24.4 6:08/M 39 34 515 Cam Taylor Lincoln-Way East 18:26.4 6:08/M 40 35 402 Prue Thomas Bolingbrook High School 18:33.5 6:11/M 41 36 523 Ben Zinsky Lincoln-Way East 18:35.0 6:12/M 42 37 423 Lucas Dion Lincoln-Way West 18:35.1 6:12/M 43 38 534 Quinn Jack Lincoln-Way West 18:35.1 6:12/M 44 39 745 Josh Scholl Lockport Township 18:41.7 6:16/M 45 40 346 Colin Hobart Amos Alonzo Stagg 18:41.8 6:14/M 46 41 497 Joe Pasyk Lincoln-Way East 18:47.7 6:16/M 47 (> 7) 642 Matt Sak Sandburg 18:49.6 6:16/M 48 (> 7) 619 Diego Hernandez Sandburg 18:53.5 6:18/M 49 (< 5) 670 Andre Colbert Thornton Township 19:04.6 6:21/M 50 42 418 Wyatt Shipman Homewood FLosmoor 19:10.8 6:23/M 51 (> 7) 560 Kaelum Alvarez Lockport Township 19:11.3 6:24/M 52 (> 7) 749 Michael Walkosz Lockport Township 19:11.3 6:24/M 55 (> 7) 631 Kyle Mathas Sandburg 19:15.5 6:25/M 56 44 526 Francis Balquin Lincoln-Way West 19:20.6 6:27/M 57 (> 7) 635 Christian Gambotz Amos Alonzo Stagg 19:26.7 6:29/M 58 45 343 Christian Gambotz Amos Alonzo Stagg 19:33.6 6:31/M 59 (> 7) 636 Chris Pearson Sandburg 19:33.6 6:31/M 50 45 343 Christian Gambotz Amos Alonzo Stagg 19:26.7 6:29/M 59 (> 7) 636 Chris Pearson Sandburg 19:33.6 6:31/M 58 65 345 Christian Gambotz Amos Alonzo Stagg 19:33.6 6:31/M 59 (> 7) 636 Chris Pearson Sandburg 19:33.6 6:31/M 50 46 355 Nick Schab Amos Alonzo Stagg 19:36.8 6:33/M 50 61 47 365 Boston Brooks BBCHS							
34 (> 7) 609							
36 (> 7) 648 Jeffrey Spaargaren Sandburg 18:17.8 6:06/M 37 32 378 Noah Kuxmann BBCHS 18:19.7 6:06/M 38 33 444 Tom Arndt Lincoln-Way East 18:24.4 6:08/M 39 34 515 Cam Taylor Lincoln-Way East 18:35.5 6:11/M 40 35 402 Prue Thomas Bolingbrook High School 18:33.5 6:11/M 41 36 523 Ben Zinsky Lincoln-Way East 18:35.0 6:12/M 42 37 423 Lucas Dion Lincoln-Way East 18:35.1 6:12/M 43 38 534 Quinn Jack Lincoln-Way West 18:37.6 6:12/M 44 39 745 Josh Scholl Lockport Township 18:41.7 6:12/M 45 40 346 Colin Hobart Amos Alonzo Stagg 18:41.8 6:14/M 46 41 497 Joe Pasyk Lincoln-Way East 18	34	(> 7)	609	Tj Cosler	Sandburg	18:14.4	6:05/M
37 32 378 Noah Kuxmann BBCHS 18:19.7 6:06/M 38 33 444 Tom Arndt Lincoln-Way East 18:24.4 6:08/M 40 35 515 Cam Taylor Lincoln-Way East 18:26.4 6:09/M 40 35 402 Prue Thomas Bolingbrook High School 18:33.5 6:11/M 41 36 523 Ben Zinsky Lincoln-Way East 18:35.0 6:12/M 42 37 423 Lucas Dion Lincoln-Way East 18:35.0 6:12/M 43 38 534 Quinn Jack Lincoln-Way West 18:37.6 6:12/M 44 39 745 Josh Scholl Lockport Township 18:41.7 6:14/M 45 40 346 Colin Hobart Amos Alonzo Stagg 18:41.8 6:14/M 46 41 497 Joe Pasyk Lincoln-Way East 18:47.7 6:16/M 47 (> 7) 642 Matt Sak Sandburg 18:49.6 6:16/M 48 (> 7) 619 Diego Hernandez Sandburg 18:53.5 6:18/M 49 (< 5) 670 Andre Colbert Thornton Township 19:04.6 6:21/M 50 42 418 Wyatt Shipman Homewoof Flossmoor 19:10.8 6:23/M 51 (> 7) 638 Sean Pittacora Sandburg 19:11.3 6:24/M 52 (> 7) 749 Michael Walkosz Lockport Township 19:13.2 6:24/M 53 (> 7) 560 Kaelum Alvarez Lockport Township 19:15.2 6:25/M 54 43 400 Kendall Scott Bolingbrook High School 19:16.5 6:25/M 55 (> 7) 631 Kyle Mathas Sandburg 19:19.5 6:26/M 55 (> 7) 631 Kyle Mathas Sandburg 19:19.5 6:26/M 58 45 343 Christian Gambotz Amos Alonzo Stagg 19:26.7 6:29/M 59 (> 7) 636 Chris Pearson Sandburg 19:33.6 6:31/M 60 46 355 Nick Schab Amos Alonzo Stagg 19:38.3 6:33/M 61 47 365 Boston Brooks BBCHS							
38 33 444 Tom Arndt Lincoln-Way East 18:24.4 6:08/M 39 34 515 Cam Taylor Lincoln-Way East 18:26.4 6:09/M 40 35 402 Prue Thomas Bolingbrook High School 18:33.5 6:11/M 41 36 523 Ben Zinsky Lincoln-Way East 18:35.0 6:12/M 42 37 423 Lucas Dion Lincoln-Way Central HS 18:35.1 6:12/M 43 38 534 Quinn Jack Lincoln-Way West 18:37.6 6:12/M 44 39 745 Josh Scholl Lockport Township 18:41.8 6:12/M 45 40 346 Colin Hobart Amos Alonzo Stagg 18:41.8 6:14/M 46 41 497 Joe Pasyk Lincoln-Way East 18:41.8 6:14/M 47 (> 7) 642 Matt Sak Sandburg 18:41.8 6:14/M 48 (> 7) 619 Diego Hernandez Sandburg 18:53.5 6:18/M 50 42 418 Wya					_		
39 34 515 Cam Taylor Lincoln-Way East 18:26.4 6:09/M 40 35 402 Prue Thomas Bolingbrook High School 18:33.5 6:11/M 136 523 Ben Zinsky Lincoln-Way East 18:35.0 6:12/M 41 36 523 Ben Zinsky Lincoln-Way Central HS 18:35.1 6:12/M 42 37 423 Lucas Dion Lincoln-Way Central HS 18:35.1 6:12/M 43 38 534 Quinn Jack Lincoln-Way West 18:37.6 6:12/M 44 39 745 Josh Scholl Lockport Township 18:41.7 6:14/M 45 40 346 Colin Hobart Amos Alonzo Stagg 18:41.8 6:14/M 46 41 497 Joe Pasyk Lincoln-Way East 18:47.7 6:16/M 47 (> 7) 642 Matt Sak Sandburg 18:49.6 6:16/M 48 (> 7) 619 Diego Hernandez Sandburg 18:53.5 6:18/M 49 (< 5) 670 Andre Colbert Thornton Township 19:04.6 6:21/M 50 42 418 Wyatt Shipman Homewood FLossmoor 19:10.8 6:23/M 51 (> 7) 638 Sean Pittacora Sandburg 19:11.3 6:24/M 52 (> 7) 749 Michael Walkosz Lockport Township 19:13.2 6:24/M 53 (> 7) 560 Kaelum Alvarez Lockport Township 19:15.2 6:25/M 54 43 400 Kendall Scott Bolingbrook High School 19:16.5 6:25/M 55 (> 7) 631 Kyle Mathas Sandburg 19:15.2 6:25/M 55 (> 7) 631 Kyle Mathas Sandburg 19:10.6 6:27/M 57 (> 7) 477 Cam Kavanaugh Lincoln-Way West 19:20.6 6:27/M 58 45 343 Christian Gambotz Amos Alonzo Stagg 19:26.7 6:29/M 59 (> 7) 636 Chris Pearson Sandburg 19:33.6 6:31/M 61 47 365 Boston Brooks BBCHS 19:47.8 6:36/M							
40 35 402 Prue Thomas Bolingbrook High School 18:33.5 6:11/M 41 36 523 Ben Zinsky Lincoln-Way East 18:35.0 6:12/M 42 37 423 Lucas Dion Lincoln-Way Central HS 18:35.1 6:12/M 43 38 534 Quinn Jack Lincoln-Way West 18:37.6 6:12/M 44 39 745 Josh Scholl Lockport Township 18:41.7 6:14/M 45 40 346 Colin Hobart Amos Alonzo Stagg 18:41.8 6:14/M 46 41 497 Joe Pasyk Lincoln-Way East 18:47.7 6:16/M 47 (> 7) 642 Matt Sak Sandburg 18:49.6 6:16/M 48 (> 7) 619 Diego Hernandez Sandburg 18:53.5 6:18/M 49 (< 5)					_		
42 37 423 Lucas Dion Lincoln-Way Central HS 18:35.1 6:12/M 43 38 534 Quinn Jack Lincoln-Way West 18:37.6 6:12/M 44 39 745 Josh Scholl Lockport Township 18:41.7 6:14/M 45 40 346 Colin Hobart Amos Alonzo Stagg 18:41.8 6:14/M 46 41 497 Joe Pasyk Lincoln-Way East 18:47.7 6:16/M 47 (> 7) 642 Matt Sak Sandburg 18:49.6 6:16/M 48 (> 7) 619 Diego Hernandez Sandburg 18:53.5 6:18/M 49 (< 5)							
43 38 534 Quinn Jack Lincoln-Way West 18:37.6 6:12/M 44 39 745 Josh Scholl Lockport Township 18:41.7 6:14/M 45 40 346 Colin Hobart Amos Alonzo Stagg 18:41.8 6:14/M 46 41 497 Joe Pasyk Lincoln-Way East 18:47.7 6:16/M 47 (> 7) 642 Matt Sak Sandburg 18:49.6 6:16/M 48 (> 7) 619 Diego Hernandez Sandburg 18:53.5 6:18/M 49 (< 5)	41	36	523	Ben Zinsky	Lincoln-Way East	18:35.0	6:12/M
44 39 745 Josh Scholl Lockport Township 18:41.7 6:14/M 45 40 346 Colin Hobart Amos Alonzo Stagg 18:41.8 6:14/M 46 41 497 Joe Pasyk Lincoln-Way East 18:47.7 6:16/M 47 (> 7) 642 Matt Sak Sandburg 18:49.6 6:16/M 48 (> 7) 619 Diego Hernandez Sandburg 18:53.5 6:18/M 49 (< 5)							
45 40 346 Colin Hobart Amos Alonzo Stagg 18:41.8 6:14/M 46 41 497 Joe Pasyk Lincoln-Way East 18:47.7 6:16/M 47 (> 7) 642 Matt Sak Sandburg 18:49.6 6:16/M 48 (> 7) 619 Diego Hernandez Sandburg 18:53.5 6:18/M 49 (< 5) 670 Andre Colbert Thornton Township 19:04.6 6:21/M 50 42 418 Wyatt Shipman Homewood FLossmoor 19:10.8 6:23/M 51 (> 7) 638 Sean Pittacora Sandburg 19:11.3 6:24/M 52 (> 7) 749 Michael Walkosz Lockport Township 19:13.2 6:24/M 53 (> 7) 560 Kaelum Alvarez Lockport Township 19:15.2 6:25/M 54 43 400 Kendall Scott Bolingbrook High School 19:16.5 6:25/M 55 (> 7) 631 Kyle Mathas Sandburg 19:19.5 6:26/M 56 44 526 Francis Balquin Lincoln-Way West 19:20.6 6:27/M 57 (> 7) 477 Cam Kavanaugh Lincoln-Way West 19:23.0 6:28/M 58 45 343 Christian Gambotz Amos Alonzo Stagg 19:26.7 6:29/M 59 (> 7) 636 Chris Pearson Sandburg 19:33.6 6:31/M 60 46 355 Nick Schab Amos Alonzo Stagg 19:33.8 6:33/M 61 47 365 Boston Brooks BBCHS							
46 41 497 Joe Pasyk Lincoln-Way East 18:47.7 6:16/M 47 (> 7) 642 Matt Sak Sandburg 18:49.6 6:16/M 48 (> 7) 619 Diego Hernandez Sandburg 18:53.5 6:18/M 49 (< 5) 670 Andre Colbert Thornton Township 19:04.6 6:21/M 50 42 418 Wyatt Shipman Homewood FLossmoor 19:10.8 6:23/M 51 (> 7) 638 Sean Pittacora Sandburg 19:11.3 6:24/M 52 (> 7) 749 Michael Walkosz Lockport Township 19:13.2 6:24/M 53 (> 7) 560 Kaelum Alvarez Lockport Township 19:15.2 6:25/M 54 43 400 Kendall Scott Bolingbrook High School 19:16.5 6:25/M 55 (> 7) 631 Kyle Mathas Sandburg 19:19.5 6:26/M 56 44 526 Francis Balquin Lincoln-Way West 19:20.6 6:27/M 57 (> 7) 477 Cam Kavanaugh Lincoln-Way East 19:23.0 6:28/M 58 45 343 Christian Gambotz Amos Alonzo Stagg 19:26.7 6:29/M 59 (> 7) 636 Chris Pearson Sandburg 19:33.6 6:31/M 60 46 355 Nick Schab Amos Alonzo Stagg 19:33.6 6:31/M 61 47 365 Boston Brooks BBCHS							
47 (> 7) 642 Matt Sak Sandburg 18:49.6 6:16/M 48 (> 7) 619 Diego Hernandez Sandburg 18:53.5 6:18/M 49 (< 5) 670 Andre Colbert Thornton Township 19:04.6 6:21/M 50 42 418 Wyatt Shipman Homewood FLossmoor 19:10.8 6:23/M 51 (> 7) 638 Sean Fittacora Sandburg 19:11.3 6:24/M 52 (> 7) 749 Michael Walkosz Lockport Township 19:13.2 6:24/M 53 (> 7) 560 Kaelum Alvarez Lockport Township 19:15.2 6:25/M 54 43 400 Kendall Scott Bolingbrook High School 19:16.5 6:25/M 55 (> 7) 631 Kyle Mathas Sandburg 19:19.5 6:26/M 56 44 526 Francis Balquin Lincoln-Way West 19:20.6 6:27/M 57 (> 7) 477 Cam Kavanaugh Lincoln-Way East 19:23.0 6:28/M 58 45 343 Christian Gambotz Amos Alonzo Stagg 19:26.7 6:29/M 59 (> 7) 636 Chris Pearson Sandburg 19:33.6 6:31/M 60 46 355 Nick Schab Amos Alonzo Stagg 19:47.8 6:36/M 61 47 365 Boston Brooks BBCHS							
48 (> 7) 619 Diego Hernandez Sandburg 18:53.5 6:18/M 49 (< 5) 670 Andre Colbert Thornton Township 19:04.6 6:21/M 50 42 418 Wyatt Shipman Homewood FLossmoor 19:10.8 6:23/M 51 (> 7) 638 Sean Pittacora Sandburg 19:11.3 6:24/M 52 (> 7) 749 Michael Walkosz Lockport Township 19:13.2 6:24/M 53 (> 7) 560 Kaelum Alvarez Lockport Township 19:15.2 6:25/M 54 43 400 Kendall Scott Bolingbrook High School 19:16.5 6:25/M 55 (> 7) 631 Kyle Mathas Sandburg 19:19.5 6:26/M 56 44 526 Francis Balquin Lincoln-Way West 19:20.6 6:27/M 57 (> 7) 477 Cam Kavanaugh Lincoln-Way East 19:23.0 6:28/M 58 45 343 Christian Gambotz Amos Alonzo Stagg 19:26.7 6:29/M 59 (> 7) 636 Chris Pearson Sandburg 19:33.6 6:31/M 60 46 355 Nick Schab Amos Alonzo Stagg 19:47.8 6:36/M 61 47 365 Boston Brooks BBCHS					-		
50 42 418 Wyatt Shipman Homewood FLossmoor 19:10.8 6:23/M 51 (> 7) 638 Sean Pittacora Sandburg 19:11.3 6:24/M 52 (> 7) 749 Michael Walkosz Lockport Township 19:13.2 6:24/M 53 (> 7) 560 Kaelum Alvarez Lockport Township 19:15.2 6:25/M 54 43 400 Kendall Scott Bolingbrook High School 19:16.5 6:25/M 55 (> 7) 631 Kyle Mathas Sandburg 19:19.5 6:26/M 56 44 526 Francis Balquin Lincoln-Way West 19:20.6 6:27/M 57 (> 7) 477 Cam Kavanaugh Lincoln-Way East 19:23.0 6:28/M 58 45 343 Christian Gambotz Amos Alonzo Stagg 19:26.7 6:29/M 59 (> 7) 636 Chris Pearson Sandburg 19:33.6 6:31/M 60 46 355 Nick Schab Amos Alonzo Stagg 19:38.3 6:33/M 61 47 <td></td> <td></td> <td>619</td> <td>Diego Hernandez</td> <td></td> <td>1,8:53.5</td> <td>6:18/M</td>			619	Diego Hernandez		1,8:53.5	6:18/M
51 (> 7) 638 Sean Pittacora Sandburg 19:11.3 6:24/M 52 (> 7) 749 Michael Walkosz Lockport Township 19:13.2 6:24/M 53 (> 7) 560 Kaelum Alvarez Lockport Township 19:15.2 6:25/M 54 43 400 Kendall Scott Bolingbrook High School 19:16.5 6:25/M 55 (> 7) 631 Kyle Mathas Sandburg 19:19.5 6:26/M 56 44 526 Francis Balquin Lincoln-Way West 19:20.6 6:27/M 57 (> 7) 477 Cam Kavanaugh Lincoln-Way East 19:23.0 6:28/M 58 45 343 Christian Gambotz Amos Alonzo Stagg 19:26.7 6:29/M 59 (> 7) 636 Chris Pearson Sandburg 19:33.6 6:31/M 60 46 355 Nick Schab Amos Alonzo Stagg 19:38.3 6:33/M 61 47 365 Boston Brooks BBCHS 19:47.8 6:36/M					· · · · · · · · · · · · · · · · · · ·		
52 (> 7) 749 Michael Walkosz Lockport Township 19:13.2 6:24/M 53 (> 7) 560 Kaelum Alvarez Lockport Township 19:15.2 6:25/M 54 43 400 Kendall Scott Bolingbrook High School 19:16.5 6:25/M 55 (> 7) 631 Kyle Mathas Sandburg 19:19.5 6:26/M 56 44 526 Francis Balquin Lincoln-Way West 19:20.6 6:27/M 57 (> 7) 477 Cam Kavanaugh Lincoln-Way East 19:23.0 6:28/M 58 45 343 Christian Gambotz Amos Alonzo Stagg 19:26.7 6:29/M 59 (> 7) 636 Chris Pearson Sandburg 19:33.6 6:31/M 60 46 355 Nick Schab Amos Alonzo Stagg 19:38.3 6:33/M 61 47 365 Boston Brooks BBCHS 19:47.8 6:36/M							
53 (> 7) 560 Kaelum Alvarez Lockport Township 19:15.2 6:25/M 54 43 400 Kendall Scott Bolingbrook High School 19:16.5 6:25/M 55 (> 7) 631 Kyle Mathas Sandburg 19:19.5 6:26/M 56 44 526 Francis Balquin Lincoln-Way West 19:20.6 6:27/M 57 (> 7) 477 Cam Kavanaugh Lincoln-Way East 19:23.0 6:28/M 58 45 343 Christian Gambotz Amos Alonzo Stagg 19:26.7 6:29/M 59 (> 7) 636 Chris Pearson Sandburg 19:33.6 6:31/M 60 46 355 Nick Schab Amos Alonzo Stagg 19:38.3 6:33/M 61 47 365 Boston Brooks BBCHS 19:47.8 6:36/M							
54 43 400 Kendall Scott Bolingbrook High School 19:16.5 6:25/M 55 (> 7) 631 Kyle Mathas Sandburg 19:19.5 6:26/M 56 44 526 Francis Balquin Lincoln-Way West 19:20.6 6:27/M 57 (> 7) 477 Cam Kavanaugh Lincoln-Way East 19:23.0 6:28/M 58 45 343 Christian Gambotz Amos Alonzo Stagg 19:26.7 6:29/M 59 (> 7) 636 Chris Pearson Sandburg 19:33.6 6:31/M 60 46 355 Nick Schab Amos Alonzo Stagg 19:38.3 6:33/M 61 47 365 Boston Brooks BBCHS 19:47.8 6:36/M							
55 (> 7) 631 Kyle Mathas Sandburg 19:19.5 6:26/M 56 44 526 Francis Balquin Lincoln-Way West 19:20.6 6:27/M 57 (> 7) 477 Cam Kavanaugh Lincoln-Way East 19:23.0 6:28/M 58 45 343 Christian Gambotz Amos Alonzo Stagg 19:26.7 6:29/M 59 (> 7) 636 Chris Pearson Sandburg 19:33.6 6:31/M 60 46 355 Nick Schab Amos Alonzo Stagg 19:38.3 6:33/M 61 47 365 Boston Brooks BBCHS 19:47.8 6:36/M							
57 (> 7) 477 Cam Kavanaugh Lincoln-Way East 19:23.0 6:28/M 58 45 343 Christian Gambotz Amos Alonzo Stagg 19:26.7 6:29/M 59 (> 7) 636 Chris Pearson Sandburg 19:33.6 6:31/M 60 46 355 Nick Schab Amos Alonzo Stagg 19:38.3 6:33/M 61 47 365 Boston Brooks BBCHS 19:47.8 6:36/M			631	Kyle Mathas	Sandburg	19:19.5	6:26/M
58 45 343 Christian Gambotz Amos Alonzo Stagg 19:26.7 6:29/M 59 (> 7) 636 Chris Pearson Sandburg 19:33.6 6:31/M 60 46 355 Nick Schab Amos Alonzo Stagg 19:38.3 6:33/M 61 47 365 Boston Brooks BBCHS 19:47.8 6:36/M				-			
59 (> 7) 636 Chris Pearson Sandburg 19:33.6 6:31/M 60 46 355 Nick Schab Amos Alonzo Stagg 19:38.3 6:33/M 61 47 365 Boston Brooks BBCHS 19:47.8 6:36/M							
60 46 355 Nick Schab Amos Alonzo Stagg 19:38.3 6:33/M 61 47 365 Boston Brooks BBCHS 19:47.8 6:36/M							
61 47 365 Boston Brooks BBCHS 19:47.8 6:36/M							
					Lincoln-Way East	19:50.8	6:37/M

63	48	674	Dominic Gamez	Thornwood	19:51.6	6.37/M
64	49		Kyle Pearce	Lincoln-Way West	19:53.9	· · · · · · · · · · · · · · · · · · ·
65	(> 7)	747		Lockport Township	19:56.6	
66	50	719	Kyle Sadowski	Victor J. Andrew	20:04.5	-
67	(> 7)	583		Lockport Township	20:06.4	6:42/M
68	(> 7)	502		Lincoln-Way East	20:09.3	The state of the s
69	51	410		Homewood FLossmoor	20:11.5	-
70 71	(> 7) (> 7)		Ryan McEldowny Carson Bruce	Lincoln-Way East Sandburg	20:15.2	
72	(> 7)		Marcelo Claure	Sandburg	20:16.2 20:17.2	6:45/M 6:46/M
73	(> 7)		Sam Lane	Sandburg	20:17.2	· · · · · · · ·
74	(> 7)	746	Colin Stapleton	Lockport Township	20:21.1	6:47/M
75	52		Marlon Wordlow	Thornwood	20:21.2	6:47/M
76	(> 7)		Luke Fitzgerald	Lincoln-Way East	20:22.7	6:47/M
77	53		Jakob Cozzi	Bolingbrook High School	20:24.3	6:48/M
78 79	54 55		Ethan Gaughan Peter Gordan	Victor J. Andrew	20:27.9	6:49/M
	(> 7)		Matt Carlson	Amos Alonzo Stagg Sandburg	20:28.5 20:31.0	6:50/M
81	56		Kevon Holbrook	BBCHS	20:31.6	The state of the s
82	57		Mike Ryan	Victor J. Andrew	20:37.5	-
83	58		Christian Van Voorhees	sHomewood FLossmoor	20:45.4	6:55/M
84	59		Dante Miller	Thornwood	20:45.7	6:55/M
	(> 7)		Ben Williams	Sandburg	20:48.6	
86	60		Julian Garcia	Homewood FLossmoor	20:51.8	6:57/M
87 88	61 62		Kyle Kissinger Cade Vetor	Lincoln-Way Central HS	20:52.8	6:57/M
89	63		Demir Ruffin	Lincoln-Way West Thornwood	21:00.9	
90	64		James Duffy	Victor J. Andrew	21:03.3 21:04.7	7:01/M 7:01/M
91	65		Willie Davis	BBCHS	21:09.2	. · · • · - ·
	(> 7)		Andrew Carollo	Sandburg	21:12.3	7:04/M
	(> 7)		Jon Slack	Sandburg	21:19.2	7:06/M
94	(> 7)	520	Lucas Waszak	Lincoln-Way East	21:19.9	7:06/M
95	66		Matt Piotrowski	Homewood FLossmoor	21:22.5	7:07/M
96	67		Matthew Flais	Lincoln-Way Central HS	21:24.6	7:08/M
	(> 7)		Eric Kenes	Sandburg	21:27.7	7:09/M
98	68		Chad Yanik	Victor J. Andrew	21:29.4	7:10/M
99 100	(> 7) 69		Charlie Gillund Angel Gonzalez	Lincoln-Way Central HS	21:32.0	7:11/M
100	03	334	Anger Gonzarez	Bolingbrook High School	21:32.3	/:11/M
O'all	Adj					•
Place	Plac	a Bib No	Name	Team	Time	Pace
	(> 7)	566	Joshua Boyd	Lockport Township	21:40.4	7:13/M
102	70	347	Calen Howley	Amos Alonzo Stagg	21:40.9	7:13/M
102 103	70 (> 7)	347 522	Calen Howley Ryan Zawacki	Amos Alonzo Stagg Lincoln-Way East	21:40.9 21:45.2	7:13/M 7:15/M
102 103 104	70 (> 7) (> 7)	347 522 481	Calen Howley Ryan Zawacki Ethan Lewandowski	Amos Alonzo Stagg Lincoln-Way East Lincoln-Way East	21:40.9 21:45.2 21:45.3	7:13/M 7:15/M 7:15/M
102 103 104 105	70 (> 7) (> 7) (> 7)	347 522 481 610	Calen Howley Ryan Zawacki Ethan Lewandowski John Cunningham	Amos Alonzo Stagg Lincoln-Way East Lincoln-Way East Sandburg	21:40.9 21:45.2 21:45.3 21:51.4	7:13/M 7:15/M 7:15/M 7:17/M
102 103 104 105	70 (> 7) (> 7)	347 522 481 610 361	Calen Howley Ryan Zawacki Ethan Lewandowski John Cunningham Nick Tsiones	Amos Alonzo Stagg Lincoln-Way East Lincoln-Way East Sandburg Amos Alonzo Stagg	21:40.9 21:45.2 21:45.3 21:51.4 21:55.3	7:13/M 7:15/M 7:15/M 7:17/M 7:18/M
102 103 104 105 106	70 (> 7) (> 7) (> 7) (> 7)	347 522 481 610 361 446	Calen Howley Ryan Zawacki Ethan Lewandowski John Cunningham	Amos Alonzo Stagg Lincoln-Way East Lincoln-Way East Sandburg	21:40.9 21:45.2 21:45.3 21:51.4	7:13/M 7:15/M 7:15/M 7:17/M
102 103 104 105 106 107 108 109	70 (> 7) (> 7) (> 7) (> 7) (> 7) (> 7) (> 7)	347 522 481 610 361 446 395	Calen Howley Ryan Zawacki Ethan Lewandowski John Cunningham Nick Tsiones Jukian Bendy	Amos Alonzo Stagg Lincoln-Way East Lincoln-Way East Sandburg Amos Alonzo Stagg Lincoln-Way East	21:40.9 21:45.2 21:45.3 21:51.4 21:55.3 21:59.0	7:13/M 7:15/M 7:15/M 7:17/M 7:18/M 7:20/M
102 103 104 105 106 107 108 109 110	70 (> 7) (> 7) (> 7) (> 7) (> 7) (> 7) (> 7) (> 7)	347 522 481 610 361 446 395 454	Calen Howley Ryan Zawacki Ethan Lewandowski John Cunningham Nick Tsiones Jukian Bendy Higinio Hernandez Jack Dejulius Matt Ketchen	Amos Alonzo Stagg Lincoln-Way East Lincoln-Way East Sandburg Amos Alonzo Stagg Lincoln-Way East Bolingbrook High School Lincoln-Way East Lincoln-Way East Lincoln-Way East	21:40.9 21:45.2 21:45.3 21:51.4 21:55.3 21:59.0 21:59.6 22:01.8 22:03.8	7:13/M 7:15/M 7:15/M 7:17/M 7:18/M 7:20/M 7:20/M
102 103 104 105 106 107 108 109 110	70 (> 7) (> 7) (> 7) (> 7) (> 7) (> 7) (> 7) (> 7) (> 7)	347 522 481 610 361 446 395 454 478	Calen Howley Ryan Zawacki Ethan Lewandowski John Cunningham Nick Tsiones Jukian Bendy Higinio Hernandez Jack Dejulius Matt Ketchen Tyler McMahon	Amos Alonzo Stagg Lincoln-Way East Lincoln-Way East Sandburg Amos Alonzo Stagg Lincoln-Way East Bolingbrook High School Lincoln-Way East Lincoln-Way East Lincoln-Way Central HS	21:40.9 21:45.2 21:45.3 21:51.4 21:55.3 21:59.0 21:59.6 22:01.8 22:03.8 22:04.2	7:13/M 7:15/M 7:15/M 7:17/M 7:18/M 7:20/M 7:20/M 7:20/M 7:21/M 7:21/M
102 103 104 105 106 107 108 109 110 111	70 (> 7) (> 7) (> 7) (> 7) (> 7) (> 7) (> 7) (> 7) (> 7) (> 7) (> 7) (> 7) (> 7) (> 7)	347 522 481 610 361 446 395 454 478 434 715	Calen Howley Ryan Zawacki Ethan Lewandowski John Cunningham Nick Tsiones Jukian Bendy Higinio Hernandez Jack Dejulius Matt Ketchen Tyler McMahon Tyler Owsianiak	Amos Alonzo Stagg Lincoln-Way East Lincoln-Way East Sandburg Amos Alonzo Stagg Lincoln-Way East Bolingbrook High School Lincoln-Way East Lincoln-Way East Lincoln-Way Central HS Victor J. Andrew	21:40.9 21:45.2 21:45.3 21:51.4 21:55.3 21:59.0 21:59.6 22:01.8 22:03.8 22:04.2 22:05.2	7:13/M 7:15/M 7:15/M 7:17/M 7:18/M 7:20/M 7:20/M 7:20/M 7:21/M 7:21/M 7:22/M
102 103 104 105 106 107 108 109 110 111 112 113	70 (> 7) (> 7) (> 7) (> 7) (> 7) (> 7) (> 7) (> 7) (> 7) (> 7) (> 7) (> 7) (> 7) (> 7) 72	347 522 481 610 361 446 395 454 478 434 715 682	Calen Howley Ryan Zawacki Ethan Lewandowski John Cunningham Nick Tsiones Jukian Bendy Higinio Hernandez Jack Dejulius Matt Ketchen Tyler McMahon Tyler Owsianiak Nicholas Rucker	Amos Alonzo Stagg Lincoln-Way East Lincoln-Way East Sandburg Amos Alonzo Stagg Lincoln-Way East Bolingbrook High School Lincoln-Way East Lincoln-Way East Lincoln-Way Central HS Victor J. Andrew Thornwood	21:40.9 21:45.2 21:45.3 21:51.4 21:55.3 21:59.0 21:59.6 22:01.8 22:03.8 22:04.2 22:05.2	7:13/M 7:15/M 7:15/M 7:17/M 7:18/M 7:20/M 7:20/M 7:20/M 7:21/M 7:21/M 7:22/M
102 103 104 105 106 107 108 109 110 111 112 113 114	70 (> 7) (> 7) (> 7) (> 7) (> 7) (> 7) (> 7) (> 7) (> 7) (> 7) (> 7) (> 7) (> 7) (> 7) (> 7) (> 7) (> 7) (> 7)	347 522 481 610 361 454 478 434 715 682 506	Calen Howley Ryan Zawacki Ethan Lewandowski John Cunningham Nick Tsiones Jukian Bendy Higinio Hernandez Jack Dejulius Matt Ketchen Tyler McMahon Tyler Owsianiak Nicholas Rucker Ben Rodriguez	Amos Alonzo Stagg Lincoln-Way East Lincoln-Way East Sandburg Amos Alonzo Stagg Lincoln-Way East Bolingbrook High School Lincoln-Way East Lincoln-Way East Lincoln-Way Central HS Victor J. Andrew Thornwood Lincoln-Way East	21:40.9 21:45.2 21:45.3 21:51.4 21:55.3 21:59.6 22:01.8 22:03.8 22:04.2 22:05.2 22:05.2 22:06.6	7:13/M 7:15/M 7:15/M 7:17/M 7:18/M 7:20/M 7:20/M 7:20/M 7:21/M 7:21/M 7:22/M 7:22/M
102 103 104 105 106 107 108 109 110 111 112 113 114	70 (> 7) (> 7) (> 7) (> 7) (> 7) (> 7) (> 7) (> 7) (> 7) (> 7) (> 7) (> 7) (> 7) (> 7) 72	347 522 481 610 361 446 395 454 478 434 715 682 506 716	Calen Howley Ryan Zawacki Ethan Lewandowski John Cunningham Nick Tsiones Jukian Bendy Higinio Hernandez Jack Dejulius Matt Ketchen Tyler McMahon Tyler Owsianiak Nicholas Rucker	Amos Alonzo Stagg Lincoln-Way East Lincoln-Way East Sandburg Amos Alonzo Stagg Lincoln-Way East Bolingbrook High School Lincoln-Way East Lincoln-Way East Lincoln-Way Central HS Victor J. Andrew Thornwood	21:40.9 21:45.2 21:45.3 21:51.4 21:55.3 21:59.0 21:59.6 22:01.8 22:03.8 22:04.2 22:05.2 22:06.6 22:07.0 22:16.4	7:13/M 7:15/M 7:15/M 7:17/M 7:18/M 7:20/M 7:20/M 7:20/M 7:21/M 7:21/M 7:22/M 7:22/M 7:22/M 7:22/M 7:25/M
102 103 104 105 106 107 108 109 110 111 112 113 114	70 (> 7) (> 7) (> 7) (> 7) (> 7) (> 7) (> 7) (> 7) (> 7) (> 7) (> 7) (> 7) (> 7) (> 7) (> 7) (> 7) (> 7) (> 7) (> 7) (> 7)	347 522 481 610 346 395 454 478 478 434 715 682 506 507	Calen Howley Ryan Zawacki Ethan Lewandowski John Cunningham Nick Tsiones Jukian Bendy Higinio Hernandez Jack Dejulius Matt Ketchen Tyler McMahon Tyler Owsianiak Nicholas Rucker Ben Rodriguez Anthony Pilny	Amos Alonzo Stagg Lincoln-Way East Lincoln-Way East Sandburg Amos Alonzo Stagg Lincoln-Way East Bolingbrook High School Lincoln-Way East Lincoln-Way East Lincoln-Way Central HS Victor J. Andrew Thornwood Lincoln-Way East Victor J. Andrew	21:40.9 21:45.2 21:45.3 21:51.4 21:55.3 21:59.0 21:59.6 22:01.8 22:03.8 22:04.2 22:06.6 22:07.0 22:16.4 22:23.6	7:13/M 7:15/M 7:15/M 7:15/M 7:17/M 7:20/M 7:20/M 7:20/M 7:21/M 7:21/M 7:22/M 7:22/M 7:22/M 7:22/M 7:28/M
102 103 104 105 106 107 108 109 110 111 112 113 114 115 116 117	70 (> 7) (> 7) (> 7) (> 7) (> 7) (> 7) (> 7) (> 7) (> 7) (> 7) (> 7) (> 7) (> 7) (> 7) (> 7) (> 7) (> 7) (> 7) (> 7) (> 7) (> 7)	347 522 481 610 346 395 454 478 478 478 506 716 682 506 716	Calen Howley Ryan Zawacki Ethan Lewandowski John Cunningham Nick Tsiones Jukian Bendy Higinio Hernandez Jack Dejulius Matt Ketchen Tyler McMahon Tyler Owsianiak Nicholas Rucker Ben Rodriguez Anthony Pilny Kyle Rodriguez	Amos Alonzo Stagg Lincoln-Way East Lincoln-Way East Sandburg Amos Alonzo Stagg Lincoln-Way East Bolingbrook High School Lincoln-Way East Lincoln-Way East Lincoln-Way Central HS Victor J. Andrew Thornwood Lincoln-Way East Victor J. Andrew Lincoln-Way East	21:40.9 21:45.2 21:45.3 21:51.4 21:55.3 21:59.0 21:59.6 22:01.8 22:03.8 22:04.2 22:05.2 22:06.6 22:07.0 22:16.4	7:13/M 7:15/M 7:15/M 7:17/M 7:18/M 7:20/M 7:20/M 7:20/M 7:21/M 7:21/M 7:22/M 7:22/M 7:22/M 7:22/M 7:22/M 7:22/M 7:25/M 7:28/M 7:29/M
102 103 104 105 106 107 108 109 110 111 112 113 114 115 116 117	70 (> 7) (> 7) (> 7) (> 7) (> 7) (> 7) (> 7) (> 7) (> 7) (> 7) (> 7) (> 7) (> 7) (> 7) (> 7) (> 7) (> 7) (> 7) (> 7) (> 7) (> 7) (> 7) (> 7)	347 522 481 610 361 446 395 454 478 434 715 682 506 716 507 668 711 338	Calen Howley Ryan Zawacki Ethan Lewandowski John Cunningham Nick Tsiones Jukian Bendy Higinio Hernandez Jack Dejulius Matt Ketchen Tyler McMahon Tyler Owsianiak Nicholas Rucker Ben Rodriguez Anthony Pilny Kyle Rodriguez Corey Thomas Brady Moore Brendan Conroy	Amos Alonzo Stagg Lincoln-Way East Lincoln-Way East Sandburg Amos Alonzo Stagg Lincoln-Way East Bolingbrook High School Lincoln-Way East Lincoln-Way East Lincoln-Way Central HS Victor J. Andrew Thornwood Lincoln-Way East Victor J. Andrew Lincoln-Way East Thornridge Victor J. Andrew Amos Alonzo Stagg	21:40.9 21:45.2 21:45.3 21:51.4 21:55.3 21:59.0 21:59.6 22:01.8 22:03.8 22:04.2 22:05.2 22:06.6 22:27.7 22:36.6 22:27.7 22:36.6 22:41.3	7:13/M 7:15/M 7:15/M 7:17/M 7:18/M 7:20/M 7:20/M 7:20/M 7:21/M 7:21/M 7:22/M 7:22/M 7:22/M 7:22/M 7:22/M 7:28/M 7:28/M 7:28/M 7:28/M 7:32/M
102 103 104 105 106 107 108 109 110 111 112 113 114 115 116 117 118	70 (> 7) (> 7) (> 7) (> 7) (> 7) (> 7) (> 7) (> 7) (> 7) (> 7) (> 7) (> 7) (> 7) (> 7) (> 7) (> 7) (> 7) (> 7) (> 7) (> 7) (> 7) (> 7) (> 7) (> 7) (> 7) (> 7) (> 7) (> 7) (> 7) (> 7) (> 7) (> 7) (> 7) (> 7) (> 7) (> 7) (> 7) (> 7) (> 7) (> 7) (> 7) (> 7) (> 7) (> 7) (> 7) (> 7) (> 7) (> 7) (> 7) (> 7) (> 7) (> 7) (> 7) (> 7) (> 7) (> 7) (> 7) (> 7) (> 7) (> 7) (> 7) (> 7) (> 7) (> 7) (> 7) (> 7) (> 7) (> 7) (> 7) (> 7) (> 7) (> 7) (> 7) (> 7) (> 7) (> 7) (> 7) (> 7) (> 7) (> 7) (> 7) (> 7) (> 7) (> 7) (> 7) (> 7) (> 7) (> 7) (> 7) (> 7) (> 7) (> 7) (> 7) (> 7) (> 7) (> 7) (> 7) (> 7) (> 7) (> 7) (> 7) (> 7) (> 7) (> 7) (> 7) (> 7) (> 7) (> 7) (> 7) (> 7) (> 7) (> 7) (> 7) (> 7) (> 7) (> 7) (> 7) (> 7) (> 7) (> 7) (> 7) (> 7) (> 7) (> 7) (> 7) (> 7) (> 7) (> 7) (> 7) (> 7) (> 7) (> 7) (> 7) (> 7) (> 7) (> 7) (> 7) (> 7) (> 7) (> 7) (> 7) (> 7) (> 7) (> 7) (> 7) (> 7) (> 7) (> 7) (> 7) (> 7) (> 7) (> 7) (> 7) (> 7) (> 7) (> 7) (> 7) (> 7) (> 7) (> 7) (> 7) (> 7) (> 7) (> 7) (> 7) (> 7) (> 7) (> 7) (> 7) (> 7) (> 7) (> 7) (> 7) (> 7) (> 7) (> 7) (> 7) (> 7) (> 7) (> 7) (> 7) (> 7) (> 7) (> 7) (> 7) (> 7) (> 7) (> 7) (> 7) (> 7) (> 7) (> 7) (> 7) (> 7) (> 7) (> 7) (> 7) (> 7) (> 7) (> 7) (> 7) (> 7) (> 7) (> 7) (> 7) (> 7) (> 7) (> 7) (> 7) (> 7) (> 7) (> 7) (> 7) (> 7) (> 7) (> 7) (> 7) (> 7) (> 7) (> 7) (> 7) (> 7) (> 7) (> 7) (> 7) (> 7) (> 7) (> 7) (> 7) (> 7) (> 7) (> 7) (> 7) (> 7) (> 7) (> 7) (> 7) (> 7) (> 7) (> 7) (> 7) (> 7) (> 7) (> 7) (> 7) (> 7) (> 7) (> 7) (> 7) (> 7) (> 7) (> 7) (> 7) (> 7) (> 7) (> 7) (> 7) (> 7) (> 7) (> 7) (> 7) (> 7) (> 7) (> 7) (> 7) (> 7) (> 7) (> 7) (> 7) (> 7) (> 7) (> 7) (> 7) (> 7) (> 7) (> 7) (> 7) (> 7) (> 7) (> 7) (> 7) (> 7) (> 7) (> 7) (> 7) (> 7) (> 7) (> 7) (> 7) (> 7) (> 7) (> 7) (> 7) (> 7) (> 7) (> 7) (> 7) (> 7) (> 7) (> 7) (> 7) (> 7) (> 7) (> 7) (> 7) (> 7) (> 7) (> 7) (> 7) (> 7) (> 7) (> 7) (> 7) (> 7) (> 7) (> 7) (> 7) (> 7) (> 7) (> 7) (> 7) (> 7) (> 7) (> 7) (> 7) (> 7) (> 7) (> 7) (> 7) (> 7) (> 7) (> 7) (> 7) (> 7) (> 7) (> 7) (> 7) (> 7) (> 7) (> 7) (>	347 522 481 610 361 446 395 454 478 434 715 682 506 716 668 711 338 335	Calen Howley Ryan Zawacki Ethan Lewandowski John Cunningham Nick Tsiones Jukian Bendy Higinio Hernandez Jack Dejulius Matt Ketchen Tyler McMahon Tyler Owsianiak Nicholas Rucker Ben Rodriguez Anthony Pilny Kyle Rodriguez Corey Thomas Brady Moore Brendan Conroy Ethan Buckley	Amos Alonzo Stagg Lincoln-Way East Lincoln-Way East Sandburg Amos Alonzo Stagg Lincoln-Way East Bolingbrook High School Lincoln-Way East Lincoln-Way East Lincoln-Way Central HS Victor J. Andrew Thornwood Lincoln-Way East Victor J. Andrew Lincoln-Way East Thornridge Victor J. Andrew Amos Alonzo Stagg Amos Alonzo Stagg	21:40.9 21:45.2 21:45.3 21:51.4 21:55.3 21:59.0 21:59.6 22:01.8 22:04.2 22:05.2 22:06.6 22:07.0 22:16.4 22:23.6 22:27.7 22:36.6 22:27.7 22:36.6 22:27.7	7:13/M 7:15/M 7:15/M 7:15/M 7:17/M 7:18/M 7:20/M 7:20/M 7:21/M 7:21/M 7:21/M 7:22/M 7:22/M 7:22/M 7:22/M 7:28/M 7:28/M 7:38/M 7:34/M
102 103 104 105 106 107 108 109 110 111 112 113 114 115 116 117 118 119 120 121	70 (> 7) (> 7) (> 7) (> 7) (> 7) (> 7) (> 7) (> 7) (> 7) (> 7) (> 7) (> 7) (> 7) (> 7) (> 7) (> 7) (> 7) (> 7) (> 7) (> 7) (> 7) 74	347 522 481 610 346 395 454 478 478 4715 682 506 711 338 335 391	Calen Howley Ryan Zawacki Ethan Lewandowski John Cunningham Nick Tsiones Jukian Bendy Higinio Hernandez Jack Dejulius Matt Ketchen Tyler McMahon Tyler Owsianiak Nicholas Rucker Ben Rodriguez Anthony Pilny Kyle Rodriguez Corey Thomas Brady Moore Brendan Conroy Ethan Buckley Michael Crespo	Amos Alonzo Stagg Lincoln-Way East Lincoln-Way East Sandburg Amos Alonzo Stagg Lincoln-Way East Bolingbrook High School Lincoln-Way East Lincoln-Way East Lincoln-Way Central HS Victor J. Andrew Thornwood Lincoln-Way East Victor J. Andrew Lincoln-Way East Victor J. Andrew Lincoln-Way East Thornridge Victor J. Andrew Amos Alonzo Stagg Amos Alonzo Stagg Bolingbrook High School	21:40.9 21:45.2 21:45.3 21:51.4 21:55.3 21:59.0 21:59.6 22:01.8 22:04.2 22:05.2 22:06.6 22:07.0 22:16.4 22:23.6 22:27.7 22:36.6 22:41.8 22:41.8	7:13/M 7:15/M 7:15/M 7:15/M 7:17/M 7:18/M 7:20/M 7:20/M 7:20/M 7:21/M 7:21/M 7:22/M 7:22/M 7:22/M 7:22/M 7:28/M 7:28/M 7:34/M 7:34/M 7:34/M
102 103 104 105 106 107 108 109 110 111 112 113 114 115 116 117 118 119 120 121 122	70 (> 7) (> 7) (> 7) (> 7) (> 7) (> 7) (> 7) (> 7) (> 7) (> 7) (> 7) (> 7) (> 7) (> 7) (> 7) (> 7) (> 7) (> 7) (> 7) (> 7) (> 7) (> 7) (> 7) (> 7) (> 7) (> 7) (> 7) (> 7) (> 7) (> 7) (> 7) (> 7) (> 7) (> 7) (> 7) (> 7) (> 7) (> 7) (> 7) (> 7) (> 7) (> 7) (> 7) (> 7) (> 7) (> 7) (> 7) (> 7) (> 7) (> 7) (> 7) (> 7) (> 7) (> 7) (> 7) (> 7) (> 7) (> 7) (> 7) (> 7) (> 7) (> 7) (> 7) (> 7) (> 7) (> 7) (> 7) (> 7) (> 7) (> 7) (> 7) (> 7) (> 7) (> 7) (> 7) (> 7) (> 7) (> 7) (> 7) (> 7) (> 7) (> 7) (> 7) (> 7) (> 7) (> 7) (> 7) (> 7) (> 7) (> 7) (> 7) (> 7) (> 7) (> 7) (> 7) (> 7) (> 7) (> 7) (> 7) (> 7) (> 7) (> 7) (> 7) (> 7) (> 7) (> 7) (> 7) (> 7) (> 7) (> 7) (> 7) (> 7) (> 7) (> 7) (> 7) (> 7) (> 7) (> 7) (> 7) (> 7) (> 7) (> 7) (> 7) (> 7) (> 7) (> 7) (> 7) (> 7) (> 7) (> 7) (> 7) (> 7) (> 7) (> 7) (> 7) (> 7) (> 7) (> 7) (> 7) (> 7) (> 7) (> 7) (> 7) (> 7) (> 7) (> 7) (> 7) (> 7) (> 7) (> 7) (> 7) (> 7) (> 7) (> 7) (> 7) (> 7) (> 7) (> 7) (> 7) (> 7) (> 7) (> 7) (> 7) (> 7) (> 7) (> 7) (> 7) (> 7) (> 7) (> 7) (> 7) (> 7) (> 7) (> 7) (> 7) (> 7) (> 7) (> 7) (> 7) (> 7) (> 7) (> 7) (> 7) (> 7) (> 7) (> 7) (> 7) (> 7) (> 7) (> 7) (> 7) (> 7) (> 7) (> 7) (> 7) (> 7) (> 7) (> 7) (> 7) (> 7) (> 7) (> 7) (> 7) (> 7) (> 7) (> 7) (> 7) (> 7) (> 7) (> 7) (> 7) (> 7) (> 7) (> 7) (> 7) (> 7) (> 7) (> 7) (> 7) (> 7) (> 7) (> 7) (> 7) (> 7) (> 7) (> 7) (> 7) (> 7) (> 7) (> 7) (> 7) (> 7) (> 7) (> 7) (> 7) (> 7) (> 7) (> 7) (> 7) (> 7) (> 7) (> 7) (> 7) (> 7) (> 7) (> 7) (> 7) (> 7) (> 7) (> 7) (> 7) (> 7) (> 7) (> 7) (> 7) (> 7) (> 7) (> 7) (> 7) (> 7) (> 7) (> 7) (> 7) (> 7) (> 7) (> 7) (> 7) (> 7) (> 7) (> 7) (> 7) (> 7) (> 7) (> 7) (> 7) (> 7) (> 7) (> 7) (> 7) (> 7) (> 7) (> 7) (> 7) (> 7) (> 7) (> 7) (> 7) (> 7) (> 7) (> 7) (> 7) (> 7) (> 7) (> 7) (> 7) (> 7) (> 7) (> 7) (> 7) (> 7) (> 7) (> 7) (> 7) (> 7) (> 7) (> 7) (> 7) (> 7) (> 7) (> 7) (> 7) (> 7) (> 7) (> 7) (> 7) (> 7) (> 7) (> 7) (> 7) (> 7) (> 7) (> 7) (> 7) (> 7) (> 7) (> 7) (> 7) (> 7) (> 7) (> 7) (> 7) (> 7) (> 7) (> 7) (> 7) (> 7) (> 7) (> 7) (> 7) (> 7) (>	347 522 481 610 346 395 454 478 478 478 506 716 507 668 711 338 335 300	Calen Howley Ryan Zawacki Ethan Lewandowski John Cunningham Nick Tsiones Jukian Bendy Higinio Hernandez Jack Dejulius Matt Ketchen Tyler McMahon Tyler Owsianiak Nicholas Rucker Ben Rodriguez Anthony Pilny Kyle Rodriguez Corey Thomas Brady Moore Brendan Conroy Ethan Buckley Michael Crespo Gavin Burns	Amos Alonzo Stagg Lincoln-Way East Lincoln-Way East Sandburg Amos Alonzo Stagg Lincoln-Way East Bolingbrook High School Lincoln-Way East Lincoln-Way East Lincoln-Way Central HS Victor J. Andrew Thornwood Lincoln-Way East Victor J. Andrew Lincoln-Way East Victor J. Andrew Lincoln-Way East Victor J. Andrew Lincoln-Way East Dincoln-Way East Victor J. Andrew Lincoln-Way East Dincoln-Way East Lincoln-Way East Lincol	21:40.9 21:45.2 21:45.3 21:51.4 21:55.3 21:59.0 21:59.6 22:01.8 22:03.8 22:04.2 22:05.2 22:06.6 22:07.0 22:16.4 22:23.6 22:27.7 22:36.6 22:41.3 22:41.8 22:41.9 22:47.5	7:13/M 7:15/M 7:15/M 7:15/M 7:17/M 7:18/M 7:20/M 7:20/M 7:20/M 7:21/M 7:21/M 7:22/M 7:22/M 7:22/M 7:22/M 7:22/M 7:22/M 7:32/M 7:34/M 7:34/M 7:34/M 7:34/M 7:36/M
102 103 104 105 106 107 108 109 110 111 112 113 114 115 116 117 118 119 120 121 122 123	70 (> 7) (> 7) (> 7) (> 7) (> 7) (> 7) (> 7) (> 7) (> 7) (> 7) (> 7) (> 7) (> 7) (> 7) (> 7) (> 7) (> 7) (> 7) (> 7) (> 7) (> 7) (> 7) (> 7) (> 7) (> 7) (> 7) (> 7) (> 7) (> 7) (> 7) (> 7) (> 7) (> 7) (> 7) (> 7) (> 7) (> 7) (> 7) (> 7) (> 7) (> 7) (> 7) (> 7) (> 7) (> 7) (> 7) (> 7) (> 7) (> 7) (> 7) (> 7) (> 7) (> 7) (> 7) (> 7) (> 7) (> 7) (> 7) (> 7) (> 7) (> 7) (> 7) (> 7) (> 7) (> 7) (> 7) (> 7) (> 7) (> 7) (> 7) (> 7) (> 7) (> 7) (> 7) (> 7) (> 7) (> 7) (> 7) (> 7) (> 7) (> 7) (> 7) (> 7) (> 7) (> 7) (> 7) (> 7) (> 7) (> 7) (> 7) (> 7) (> 7) (> 7) (> 7) (> 7) (> 7) (> 7) (> 7) (> 7) (> 7) (> 7) (> 7) (> 7) (> 7) (> 7) (> 7) (> 7) (> 7) (> 7) (> 7) (> 7) (> 7) (> 7) (> 7) (> 7) (> 7) (> 7) (> 7) (> 7) (> 7) (> 7) (> 7) (> 7) (> 7) (> 7) (> 7) (> 7) (> 7) (> 7) (> 7) (> 7) (> 7) (> 7) (> 7) (> 7) (> 7) (> 7) (> 7) (> 7) (> 7) (> 7) (> 7) (> 7) (> 7) (> 7) (> 7) (> 7) (> 7) (> 7) (> 7) (> 7) (> 7) (> 7) (> 7) (> 7) (> 7) (> 7) (> 7) (> 7) (> 7) (> 7) (> 7) (> 7) (> 7) (> 7) (> 7) (> 7) (> 7) (> 7) (> 7) (> 7) (> 7) (> 7) (> 7) (> 7) (> 7) (> 7) (> 7) (> 7) (> 7) (> 7) (> 7) (> 7) (> 7) (> 7) (> 7) (> 7) (> 7) (> 7) (> 7) (> 7) (> 7) (> 7) (> 7) (> 7) (> 7) (> 7) (> 7) (> 7) (> 7) (> 7) (> 7) (> 7) (> 7) (> 7) (> 7) (> 7) (> 7) (> 7) (> 7) (> 7) (> 7) (> 7) (> 7) (> 7) (> 7) (> 7) (> 7) (> 7) (> 7) (> 7) (> 7) (> 7) (> 7) (> 7) (> 7) (> 7) (> 7) (> 7) (> 7) (> 7) (> 7) (> 7) (> 7) (> 7) (> 7) (> 7) (> 7) (> 7) (> 7) (> 7) (> 7) (> 7) (> 7) (> 7) (> 7) (> 7) (> 7) (> 7) (> 7) (> 7) (> 7) (> 7) (> 7) (> 7) (> 7) (> 7) (> 7) (> 7) (> 7) (> 7) (> 7) (> 7) (> 7) (> 7) (> 7) (> 7) (> 7) (> 7) (> 7) (> 7) (> 7) (> 7) (> 7) (> 7) (> 7) (> 7) (> 7) (> 7) (> 7) (> 7) (> 7) (> 7) (> 7) (> 7) (> 7) (> 7) (> 7) (> 7) (> 7) (> 7) (> 7) (> 7) (> 7) (> 7) (> 7) (> 7) (> 7) (> 7) (> 7) (> 7) (> 7) (> 7) (> 7) (> 7) (> 7) (> 7) (> 7) (> 7) (> 7) (> 7) (> 7) (> 7) (> 7) (> 7) (> 7) (> 7) (> 7) (> 7) (> 7) (> 7) (> 7) (> 7) (> 7) (> 7) (> 7) (> 7) (> 7) (> 7) (> 7) (> 7) (> 7) (> 7) (> 7) (> 7) (> 7) (> 7) (> 7) (> 7) (> 7) (>	347 522 481 610 361 446 395 454 478 434 715 680 716 507 668 711 338 335 391 456	Calen Howley Ryan Zawacki Ethan Lewandowski John Cunningham Nick Tsiones Jukian Bendy Higinio Hernandez Jack Dejulius Matt Ketchen Tyler McMahon Tyler Owsianiak Nicholas Rucker Ben Rodriguez Anthony Pilny Kyle Rodriguez Corey Thomas Brady Moore Brendan Conroy Ethan Buckley Michael Crespo Gavin Burns Henry Dilger	Amos Alonzo Stagg Lincoln-Way East Lincoln-Way East Sandburg Amos Alonzo Stagg Lincoln-Way East Bolingbrook High School Lincoln-Way East Lincoln-Way East Lincoln-Way East Lincoln-Way Central HS Victor J. Andrew Thornwood Lincoln-Way East Victor J. Andrew Lincoln-Way East Victor J. Andrew Lincoln-Way East Victor J. Andrew Lincoln-Way East Thornridge Victor J. Andrew Amos Alonzo Stagg Amos Alonzo Stagg Bolingbrook High School Sandburg Lincoln-Way East	21:40.9 21:45.2 21:45.3 21:59.0 21:59.0 22:01.8 22:03.8 22:04.2 22:05.2 22:06.6 22:07.0 22:16.4 22:23.6 22:27.7 22:36.6 22:41.3 22:41.8 22:41.9 22:41.9	7:13/M 7:15/M 7:15/M 7:15/M 7:17/M 7:18/M 7:20/M 7:20/M 7:20/M 7:21/M 7:21/M 7:21/M 7:22/M 7:22/M 7:22/M 7:22/M 7:22/M 7:32/M 7:34/M 7:34/M 7:34/M 7:34/M 7:34/M 7:37/M
102 103 104 105 106 107 108 109 110 111 112 113 114 115 116 117 118 119 120 121 122 123 124	70 (> 7) (> 7) (> 7) (> 7) (> 7) (> 7) (> 7) (> 7) (> 7) (> 7) (> 7) (> 7) (> 7) (> 7) (> 7) (> 7) (> 7) (> 7) (> 7) (> 7) (> 7) (> 7) (> 7) (> 7) (> 7) (> 7) (> 7) (> 7) (> 7) (> 7) (> 7) (> 7) (> 7) (> 7) (> 7) (> 7) (> 7) (> 7) (> 7) (> 7) (> 7) (> 7) (> 7) (> 7) (> 7) (> 7) (> 7) (> 7) (> 7) (> 7) (> 7) (> 7) (> 7) (> 7) (> 7) (> 7) (> 7) (> 7) (> 7) (> 7) (> 7) (> 7) (> 7) (> 7) (> 7) (> 7) (> 7) (> 7) (> 7) (> 7) (> 7) (> 7) (> 7) (> 7) (> 7) (> 7) (> 7) (> 7) (> 7) (> 7) (> 7) (> 7) (> 7) (> 7) (> 7) (> 7) (> 7) (> 7) (> 7) (> 7) (> 7) (> 7) (> 7) (> 7) (> 7) (> 7) (> 7) (> 7) (> 7) (> 7) (> 7) (> 7) (> 7) (> 7) (> 7) (> 7) (> 7) (> 7) (> 7) (> 7) (> 7) (> 7) (> 7) (> 7) (> 7) (> 7) (> 7) (> 7) (> 7) (> 7) (> 7) (> 7) (> 7) (> 7) (> 7) (> 7) (> 7) (> 7) (> 7) (> 7) (> 7) (> 7) (> 7) (> 7) (> 7) (> 7) (> 7) (> 7) (> 7) (> 7) (> 7) (> 7) (> 7) (> 7) (> 7) (> 7) (> 7) (> 7) (> 7) (> 7) (> 7) (> 7) (> 7) (> 7) (> 7) (> 7) (> 7) (> 7) (> 7) (> 7) (> 7) (> 7) (> 7) (> 7) (> 7) (> 7) (> 7) (> 7) (> 7) (> 7) (> 7) (> 7) (> 7) (> 7) (> 7) (> 7) (> 7) (> 7) (> 7) (> 7) (> 7) (> 7) (> 7) (> 7) (> 7) (> 7) (> 7) (> 7) (> 7) (> 7) (> 7) (> 7) (> 7) (> 7) (> 7) (> 7) (> 7) (> 7) (> 7) (> 7) (> 7) (> 7) (> 7) (> 7) (> 7) (> 7) (> 7) (> 7) (> 7) (> 7) (> 7) (> 7) (> 7) (> 7) (> 7) (> 7) (> 7) (> 7) (> 7) (> 7) (> 7) (> 7) (> 7) (> 7) (> 7) (> 7) (> 7) (> 7) (> 7) (> 7) (> 7) (> 7) (> 7) (> 7) (> 7) (> 7) (> 7) (> 7) (> 7) (> 7) (> 7) (> 7) (> 7) (> 7) (> 7) (> 7) (> 7) (> 7) (> 7) (> 7) (> 7) (> 7) (> 7) (> 7) (> 7) (> 7) (> 7) (> 7) (> 7) (> 7) (> 7) (> 7) (> 7) (> 7) (> 7) (> 7) (> 7) (> 7) (> 7) (> 7) (> 7) (> 7) (> 7) (> 7) (> 7) (> 7) (> 7) (> 7) (> 7) (> 7) (> 7) (> 7) (> 7) (> 7) (> 7) (> 7) (> 7) (> 7) (> 7) (> 7) (> 7) (> 7) (> 7) (> 7) (> 7) (> 7) (> 7) (> 7) (> 7) (> 7) (> 7) (> 7) (> 7) (> 7) (> 7) (> 7) (> 7) (> 7) (> 7) (> 7) (> 7) (> 7) (> 7) (> 7) (> 7) (> 7) (> 7) (> 7) (> 7) (> 7) (> 7) (> 7) (> 7) (> 7) (> 7) (> 7) (> 7) (> 7) (> 7) (> 7) (> 7) (> 7) (> 7) (> 7) (> 7) (> 7) (> 7) (> 7) (> 7) (> 7) (>	347 522 481 610 361 446 395 454 478 434 715 682 506 716 507 668 711 338 335 391 600 456 352	Calen Howley Ryan Zawacki Ethan Lewandowski John Cunningham Nick Tsiones Jukian Bendy Higinio Hernandez Jack Dejulius Matt Ketchen Tyler McMahon Tyler Owsianiak Nicholas Rucker Ben Rodriguez Anthony Pilny Kyle Rodriguez Corey Thomas Brady Moore Brendan Conroy Ethan Buckley Michael Crespo Gavin Burns Henry Dilger Eddie Oh	Amos Alonzo Stagg Lincoln-Way East Lincoln-Way East Sandburg Amos Alonzo Stagg Lincoln-Way East Bolingbrook High School Lincoln-Way East Lincoln-Way East Lincoln-Way Central HS Victor J. Andrew Thornwood Lincoln-Way East Victor J. Andrew Lincoln-Way East Victor J. Andrew Lincoln-Way East Victor J. Andrew Lincoln-Way East Thornridge Victor J. Andrew Amos Alonzo Stagg Amos Alonzo Stagg Bolingbrook High School Sandburg Lincoln-Way East Amos Alonzo Stagg	21:40.9 21:45.2 21:45.3 21:55.3 21:59.0 21:59.6 22:01.8 22:03.8 22:04.2 22:05.2 22:06.6 22:27.7 22:16.4 22:23.6 22:27.7 22:36.6 22:27.7 22:36.6 22:41.8 22:41.8 22:41.8 22:47.5 22:52.8	7:13/M 7:15/M 7:15/M 7:15/M 7:17/M 7:18/M 7:20/M 7:20/M 7:20/M 7:21/M 7:21/M 7:21/M 7:22/M 7:22/M 7:22/M 7:25/M 7:28/M 7:29/M 7:32/M 7:34/M 7:34/M 7:34/M 7:34/M 7:37/M
102 103 104 105 106 107 108 109 110 111 112 113 114 115 116 117 118 119 120 121 122 123 124 125	70 (> 7) (> 7) (> 7) (> 7) (> 7) (> 7) (> 7) (> 7) (> 7) (> 7) (> 7) (> 7) (> 7) (> 7) (> 7) (> 7) (> 7) (> 7) (> 7) (> 7) (> 7) (> 7) (> 7) (> 7) (> 7) (> 7) (> 7) (> 7) (> 7) (> 7) (> 7) (> 7) (> 7) (> 7) (> 7) (> 7) (> 7) (> 7) (> 7) (> 7) (> 7) (> 7) (> 7) (> 7) (> 7) (> 7) (> 7) (> 7) (> 7) (> 7) (> 7) (> 7) (> 7) (> 7) (> 7) (> 7) (> 7) (> 7) (> 7) (> 7) (> 7) (> 7) (> 7) (> 7) (> 7) (> 7) (> 7) (> 7) (> 7) (> 7) (> 7) (> 7) (> 7) (> 7) (> 7) (> 7) (> 7) (> 7) (> 7) (> 7) (> 7) (> 7) (> 7) (> 7) (> 7) (> 7) (> 7) (> 7) (> 7) (> 7) (> 7) (> 7) (> 7) (> 7) (> 7) (> 7) (> 7) (> 7) (> 7) (> 7) (> 7) (> 7) (> 7) (> 7) (> 7) (> 7) (> 7) (> 7) (> 7) (> 7) (> 7) (> 7) (> 7) (> 7) (> 7) (> 7) (> 7) (> 7) (> 7) (> 7) (> 7) (> 7) (> 7) (> 7) (> 7) (> 7) (> 7) (> 7) (> 7) (> 7) (> 7) (> 7) (> 7) (> 7) (> 7) (> 7) (> 7) (> 7) (> 7) (> 7) (> 7) (> 7) (> 7) (> 7) (> 7) (> 7) (> 7) (> 7) (> 7) (> 7) (> 7) (> 7) (> 7) (> 7) (> 7) (> 7) (> 7) (> 7) (> 7) (> 7) (> 7) (> 7) (> 7) (> 7) (> 7) (> 7) (> 7) (> 7) (> 7) (> 7) (> 7) (> 7) (> 7) (> 7) (> 7) (> 7) (> 7) (> 7) (> 7) (> 7) (> 7) (> 7) (> 7) (> 7) (> 7) (> 7) (> 7) (> 7) (> 7) (> 7) (> 7) (> 7) (> 7) (> 7) (> 7) (> 7) (> 7) (> 7) (> 7) (> 7) (> 7) (> 7) (> 7) (> 7) (> 7) (> 7) (> 7) (> 7) (> 7) (> 7) (> 7) (> 7) (> 7) (> 7) (> 7) (> 7) (> 7) (> 7) (> 7) (> 7) (> 7) (> 7) (> 7) (> 7) (> 7) (> 7) (> 7) (> 7) (> 7) (> 7) (> 7) (> 7) (> 7) (> 7) (> 7) (> 7) (> 7) (> 7) (> 7) (> 7) (> 7) (> 7) (> 7) (> 7) (> 7) (> 7) (> 7) (> 7) (> 7) (> 7) (> 7) (> 7) (> 7) (> 7) (> 7) (> 7) (> 7) (> 7) (> 7) (> 7) (> 7) (> 7) (> 7) (> 7) (> 7) (> 7) (> 7) (> 7) (> 7) (> 7) (> 7) (> 7) (> 7) (> 7) (> 7) (> 7) (> 7) (> 7) (> 7) (> 7) (> 7) (> 7) (> 7) (> 7) (> 7) (> 7) (> 7) (> 7) (> 7) (> 7) (> 7) (> 7) (> 7) (> 7) (> 7) (> 7) (> 7) (> 7) (> 7) (> 7) (> 7) (> 7) (> 7) (> 7) (> 7) (> 7) (> 7) (> 7) (> 7) (> 7) (> 7) (> 7) (> 7) (> 7) (> 7) (> 7) (> 7) (> 7) (> 7) (> 7) (> 7) (> 7) (> 7) (> 7) (> 7) (> 7) (> 7) (> 7) (> 7) (> 7) (> 7) (> 7) (> 7) (> 7) (> 7) (> 7) (> 7) (> 7) (> 7) (> 7) (>	347 522 481 610 346 395 454 478 4715 682 506 507 668 711 335 600 456 452 471	Calen Howley Ryan Zawacki Ethan Lewandowski John Cunningham Nick Tsiones Jukian Bendy Higinio Hernandez Jack Dejulius Matt Ketchen Tyler McMahon Tyler Owsianiak Nicholas Rucker Ben Rodriguez Anthony Pilny Kyle Rodriguez Corey Thomas Brady Moore Brendan Conroy Ethan Buckley Michael Crespo Gavin Burns Henry Dilger Eddie Oh Max Gilmore	Amos Alonzo Stagg Lincoln-Way East Lincoln-Way East Sandburg Amos Alonzo Stagg Lincoln-Way East Bolingbrook High School Lincoln-Way East Lincoln-Way East Lincoln-Way Central HS Victor J. Andrew Thornwood Lincoln-Way East Victor J. Andrew Lincoln-Way East Victor J. Andrew Lincoln-Way East Victor J. Andrew Lincoln-Way East Thornridge Victor J. Andrew Amos Alonzo Stagg Amos Alonzo Stagg Bolingbrook High School Sandburg Lincoln-Way East Amos Alonzo Stagg Lincoln-Way East Amos Alonzo Stagg Lincoln-Way East Amos Alonzo Stagg Lincoln-Way East	21:40.9 21:45.2 21:45.3 21:59.0 21:59.6 22:01.8 22:03.8 22:04.2 22:05.2 22:06.6 22:07.0 22:16.4 22:23.6 22:27.7 22:36.6 22:27.7 22:36.3 22:41.8 22:41.9 22:47.5 22:52.8 22:57.2	7:13/M 7:15/M 7:15/M 7:15/M 7:17/M 7:18/M 7:20/M 7:20/M 7:20/M 7:21/M 7:21/M 7:21/M 7:22/M 7:22/M 7:22/M 7:22/M 7:28/M 7:28/M 7:28/M 7:34/M 7:34/M 7:34/M 7:34/M 7:37/M 7:39/M
102 103 104 105 106 107 108 109 110 111 112 113 114 115 116 117 118 119 120 121 122 123 124	70 (> 7) (> 7) (> 7) (> 7) (> 7) (> 7) (> 7) (> 7) (> 7) (> 7) (> 7) (> 7) (> 7) (> 7) (> 7) (> 7) (> 7) (> 7) (> 7) (> 7) (> 7) (> 7) (> 7) (> 7) (> 7) (> 7) (> 7) (> 7) (> 7) (> 7) (> 7) (> 7) (> 7) (> 7) (> 7) (> 7) (> 7) (> 7) (> 7) (> 7) (> 7) (> 7) (> 7) (> 7) (> 7) (> 7) (> 7) (> 7) (> 7) (> 7) (> 7) (> 7) (> 7) (> 7) (> 7) (> 7) (> 7) (> 7) (> 7) (> 7) (> 7) (> 7) (> 7) (> 7) (> 7) (> 7) (> 7) (> 7) (> 7) (> 7) (> 7) (> 7) (> 7) (> 7) (> 7) (> 7) (> 7) (> 7) (> 7) (> 7) (> 7) (> 7) (> 7) (> 7) (> 7) (> 7) (> 7) (> 7) (> 7) (> 7) (> 7) (> 7) (> 7) (> 7) (> 7) (> 7) (> 7) (> 7) (> 7) (> 7) (> 7) (> 7) (> 7) (> 7) (> 7) (> 7) (> 7) (> 7) (> 7) (> 7) (> 7) (> 7) (> 7) (> 7) (> 7) (> 7) (> 7) (> 7) (> 7) (> 7) (> 7) (> 7) (> 7) (> 7) (> 7) (> 7) (> 7) (> 7) (> 7) (> 7) (> 7) (> 7) (> 7) (> 7) (> 7) (> 7) (> 7) (> 7) (> 7) (> 7) (> 7) (> 7) (> 7) (> 7) (> 7) (> 7) (> 7) (> 7) (> 7) (> 7) (> 7) (> 7) (> 7) (> 7) (> 7) (> 7) (> 7) (> 7) (> 7) (> 7) (> 7) (> 7) (> 7) (> 7) (> 7) (> 7) (> 7) (> 7) (> 7) (> 7) (> 7) (> 7) (> 7) (> 7) (> 7) (> 7) (> 7) (> 7) (> 7) (> 7) (> 7) (> 7) (> 7) (> 7) (> 7) (> 7) (> 7) (> 7) (> 7) (> 7) (> 7) (> 7) (> 7) (> 7) (> 7) (> 7) (> 7) (> 7) (> 7) (> 7) (> 7) (> 7) (> 7) (> 7) (> 7) (> 7) (> 7) (> 7) (> 7) (> 7) (> 7) (> 7) (> 7) (> 7) (> 7) (> 7) (> 7) (> 7) (> 7) (> 7) (> 7) (> 7) (> 7) (> 7) (> 7) (> 7) (> 7) (> 7) (> 7) (> 7) (> 7) (> 7) (> 7) (> 7) (> 7) (> 7) (> 7) (> 7) (> 7) (> 7) (> 7) (> 7) (> 7) (> 7) (> 7) (> 7) (> 7) (> 7) (> 7) (> 7) (> 7) (> 7) (> 7) (> 7) (> 7) (> 7) (> 7) (> 7) (> 7) (> 7) (> 7) (> 7) (> 7) (> 7) (> 7) (> 7) (> 7) (> 7) (> 7) (> 7) (> 7) (> 7) (> 7) (> 7) (> 7) (> 7) (> 7) (> 7) (> 7) (> 7) (> 7) (> 7) (> 7) (> 7) (> 7) (> 7) (> 7) (> 7) (> 7) (> 7) (> 7) (> 7) (> 7) (> 7) (> 7) (> 7) (> 7) (> 7) (> 7) (> 7) (> 7) (> 7) (> 7) (> 7) (> 7) (> 7) (> 7) (> 7) (> 7) (> 7) (> 7) (> 7) (> 7) (> 7) (> 7) (> 7) (> 7) (> 7) (> 7) (> 7) (> 7) (> 7) (> 7) (> 7) (> 7) (> 7) (> 7) (> 7) (> 7) (> 7) (> 7) (> 7) (> 7) (> 7) (> 7) (> 7) (> 7) (> 7) (> 7) (> 7) (>	347 522 481 610 346 395 454 478 478 4715 682 506 711 338 711 335 456 352 456 371 335 391 456 352 454	Calen Howley Ryan Zawacki Ethan Lewandowski John Cunningham Nick Tsiones Jukian Bendy Higinio Hernandez Jack Dejulius Matt Ketchen Tyler McMahon Tyler Owsianiak Nicholas Rucker Ben Rodriguez Anthony Pilny Kyle Rodriguez Corey Thomas Brady Moore Brendan Conroy Ethan Buckley Michael Crespo Gavin Burns Henry Dilger Eddie Oh	Amos Alonzo Stagg Lincoln-Way East Lincoln-Way East Sandburg Amos Alonzo Stagg Lincoln-Way East Bolingbrook High School Lincoln-Way East Lincoln-Way East Lincoln-Way Central HS Victor J. Andrew Thornwood Lincoln-Way East Victor J. Andrew Lincoln-Way East Thornridge Victor J. Andrew Lincoln-Way East Thornridge Victor J. Andrew Lincoln-Way East Thornridge Victor J. Stagg Amos Alonzo Stagg Bolingbrook High School Sandburg Lincoln-Way East Amos Alonzo Stagg Lincoln-Way East Amos Alonzo Stagg Lincoln-Way East Amos Alonzo Stagg	21:40.9 21:45.2 21:45.3 21:59.0 21:59.6 22:01.8 22:03.8 22:05.2 22:06.6 22:07.0 22:16.4 22:23.6 22:27.7 22:36.6 22:41.3 22:41.8 22:41.9 22:41.5 22:52.5 22:52.5 22:52.8 22:57.2 23:02.2	7:13/M 7:15/M 7:15/M 7:15/M 7:15/M 7:17/M 7:18/M 7:20/M 7:20/M 7:20/M 7:21/M 7:21/M 7:22/M 7:22/M 7:22/M 7:22/M 7:22/M 7:28/M 7:28/M 7:28/M 7:34/M 7:34/M 7:34/M 7:37/M 7:37/M 7:39/M 7:39/M 7:41/M
102 103 104 105 106 107 108 109 110 111 112 113 114 115 116 117 118 119 120 121 122 123 124 125 126 127	70 (> 7) (> 7) (> 7) (> 7) (> 7) (> 7) (> 7) (> 7) (> 7) (> 7) (> 7) (> 7) (> 7) (> 7) (> 7) (> 7) (> 7) (> 7) (> 7) (> 7) (> 7) (> 7) (> 7) (> 7) (> 7) (> 7) (> 7) (> 7) (> 7) (> 7) (> 7) (> 7) (> 7) (> 7) (> 7) (> 7) (> 7) (> 7) (> 7) (> 7) (> 7) (> 7) (> 7) (> 7) (> 7) (> 7) (> 7) (> 7) (> 7) (> 7) (> 7) (> 7) (> 7) (> 7) (> 7) (> 7) (> 7) (> 7) (> 7) (> 7) (> 7) (> 7) (> 7) (> 7) (> 7) (> 7) (> 7) (> 7) (> 7) (> 7) (> 7) (> 7) (> 7) (> 7) (> 7) (> 7) (> 7) (> 7) (> 7) (> 7) (> 7) (> 7) (> 7) (> 7) (> 7) (> 7) (> 7) (> 7) (> 7) (> 7) (> 7) (> 7) (> 7) (> 7) (> 7) (> 7) (> 7) (> 7) (> 7) (> 7) (> 7) (> 7) (> 7) (> 7) (> 7) (> 7) (> 7) (> 7) (> 7) (> 7) (> 7) (> 7) (> 7) (> 7) (> 7) (> 7) (> 7) (> 7) (> 7) (> 7) (> 7) (> 7) (> 7) (> 7) (> 7) (> 7) (> 7) (> 7) (> 7) (> 7) (> 7) (> 7) (> 7) (> 7) (> 7) (> 7) (> 7) (> 7) (> 7) (> 7) (> 7) (> 7) (> 7) (> 7) (> 7) (> 7) (> 7) (> 7) (> 7) (> 7) (> 7) (> 7) (> 7) (> 7) (> 7) (> 7) (> 7) (> 7) (> 7) (> 7) (> 7) (> 7) (> 7) (> 7) (> 7) (> 7) (> 7) (> 7) (> 7) (> 7) (> 7) (> 7) (> 7) (> 7) (> 7) (> 7) (> 7) (> 7) (> 7) (> 7) (> 7) (> 7) (> 7) (> 7) (> 7) (> 7) (> 7) (> 7) (> 7) (> 7) (> 7) (> 7) (> 7) (> 7) (> 7) (> 7) (> 7) (> 7) (> 7) (> 7) (> 7) (> 7) (> 7) (> 7) (> 7) (> 7) (> 7) (> 7) (> 7) (> 7) (> 7) (> 7) (> 7) (> 7) (> 7) (> 7) (> 7) (> 7) (> 7) (> 7) (> 7) (> 7) (> 7) (> 7) (> 7) (> 7) (> 7) (> 7) (> 7) (> 7) (> 7) (> 7) (> 7) (> 7) (> 7) (> 7) (> 7) (> 7) (> 7) (> 7) (> 7) (> 7) (> 7) (> 7) (> 7) (> 7) (> 7) (> 7) (> 7) (> 7) (> 7) (> 7) (> 7) (> 7) (> 7) (> 7) (> 7) (> 7) (> 7) (> 7) (> 7) (> 7) (> 7) (> 7) (> 7) (> 7) (> 7) (> 7) (> 7) (> 7) (> 7) (> 7) (> 7) (> 7) (> 7) (> 7) (> 7) (> 7) (> 7) (> 7) (> 7) (> 7) (> 7) (> 7) (> 7) (> 7) (> 7) (> 7) (> 7) (> 7) (> 7) (> 7) (> 7) (> 7) (> 7) (> 7) (> 7) (> 7) (> 7) (> 7) (> 7) (> 7) (> 7) (> 7) (> 7) (> 7) (> 7) (> 7) (> 7) (> 7) (> 7) (> 7) (> 7) (> 7) (> 7) (> 7) (> 7) (> 7) (> 7) (> 7) (> 7) (> 7) (> 7) (> 7) (> 7) (> 7) (> 7) (> 7) (> 7) (> 7) (> 7) (> 7) (> 7) (> 7) (> 7) (> 7) (> 7) (> 7) (> 7) (> 7) (>	347 522 481 361 446 395 454 478 434 715 680 716 507 668 335 391 456 352 471 365	Calen Howley Ryan Zawacki Ethan Lewandowski John Cunningham Nick Tsiones Jukian Bendy Higinio Hernandez Jack Dejulius Matt Ketchen Tyler McMahon Tyler Owsianiak Nicholas Rucker Ben Rodriguez Anthony Pilny Kyle Rodriguez Corey Thomas Brady Moore Brendan Conroy Ethan Buckley Michael Crespo Gavin Burns Henry Dilger Eddie Oh Max Gilmore Kyle Barbalic	Amos Alonzo Stagg Lincoln-Way East Lincoln-Way East Sandburg Amos Alonzo Stagg Lincoln-Way East Bolingbrook High School Lincoln-Way East Lincoln-Way East Lincoln-Way Central HS Victor J. Andrew Thornwood Lincoln-Way East Victor J. Andrew Lincoln-Way East Victor J. Andrew Lincoln-Way East Victor J. Andrew Lincoln-Way East Thornridge Victor J. Andrew Amos Alonzo Stagg Amos Alonzo Stagg Bolingbrook High School Sandburg Lincoln-Way East Amos Alonzo Stagg Lincoln-Way East Amos Alonzo Stagg Lincoln-Way East Amos Alonzo Stagg Lincoln-Way East	21:40.9 21:45.2 21:45.3 21:59.0 21:59.6 22:01.8 22:03.8 22:04.2 22:05.2 22:06.6 22:07.0 22:16.4 22:23.6 22:27.7 22:36.6 22:27.7 22:36.3 22:41.8 22:41.9 22:47.5 22:52.8 22:57.2	7:13/M 7:15/M 7:15/M 7:15/M 7:17/M 7:18/M 7:20/M 7:20/M 7:20/M 7:21/M 7:21/M 7:21/M 7:22/M 7:22/M 7:22/M 7:22/M 7:28/M 7:28/M 7:28/M 7:34/M 7:34/M 7:34/M 7:34/M 7:37/M 7:39/M
102 103 104 105 106 107 108 109 110 111 112 113 114 115 116 117 118 119 120 121 122 123 124 125 126 127 128	70 (> 7) (> 7) (> 7) (> 7) (> 7) (> 7) (> 7) (> 7) (> 7) (> 7) (> 7) (> 7) (> 7) (> 7) (> 7) (> 7) (> 7) (> 7) (> 7) (> 7) (> 7) (> 7) (> 7) (> 7) (> 7) (> 7) (> 7) (> 7) (> 7) (> 7) (> 7) (> 7) (> 7) (> 7) (> 7) (> 7) (> 7) (> 7) (> 7) (> 7) (> 7) (> 7) (> 7) (> 7) (> 7) (> 7) (> 7) (> 7) (> 7) (> 7) (> 7) (> 7) (> 7) (> 7) (> 7) (> 7) (> 7) (> 7) (> 7) (> 7) (> 7) (> 7) (> 7) (> 7) (> 7) (> 7) (> 7) (> 7) (> 7) (> 7) (> 7) (> 7) (> 7) (> 7) (> 7) (> 7) (> 7) (> 7) (> 7) (> 7) (> 7) (> 7) (> 7) (> 7) (> 7) (> 7) (> 7) (> 7) (> 7) (> 7) (> 7) (> 7) (> 7) (> 7) (> 7) (> 7) (> 7) (> 7) (> 7) (> 7) (> 7) (> 7) (> 7) (> 7) (> 7) (> 7) (> 7) (> 7) (> 7) (> 7) (> 7) (> 7) (> 7) (> 7) (> 7) (> 7) (> 7) (> 7) (> 7) (> 7) (> 7) (> 7) (> 7) (> 7) (> 7) (> 7) (> 7) (> 7) (> 7) (> 7) (> 7) (> 7) (> 7) (> 7) (> 7) (> 7) (> 7) (> 7) (> 7) (> 7) (> 7) (> 7) (> 7) (> 7) (> 7) (> 7) (> 7) (> 7) (> 7) (> 7) (> 7) (> 7) (> 7) (> 7) (> 7) (> 7) (> 7) (> 7) (> 7) (> 7) (> 7) (> 7) (> 7) (> 7) (> 7) (> 7) (> 7) (> 7) (> 7) (> 7) (> 7) (> 7) (> 7) (> 7) (> 7) (> 7) (> 7) (> 7) (> 7) (> 7) (> 7) (> 7) (> 7) (> 7) (> 7) (> 7) (> 7) (> 7) (> 7) (> 7) (> 7) (> 7) (> 7) (> 7) (> 7) (> 7) (> 7) (> 7) (> 7) (> 7) (> 7) (> 7) (> 7) (> 7) (> 7) (> 7) (> 7) (> 7) (> 7) (> 7) (> 7) (> 7) (> 7) (> 7) (> 7) (> 7) (> 7) (> 7) (> 7) (> 7) (> 7) (> 7) (> 7) (> 7) (> 7) (> 7) (> 7) (> 7) (> 7) (> 7) (> 7) (> 7) (> 7) (> 7) (> 7) (> 7) (> 7) (> 7) (> 7) (> 7) (> 7) (> 7) (> 7) (> 7) (> 7) (> 7) (> 7) (> 7) (> 7) (> 7) (> 7) (> 7) (> 7) (> 7) (> 7) (> 7) (> 7) (> 7) (> 7) (> 7) (> 7) (> 7) (> 7) (> 7) (> 7) (> 7) (> 7) (> 7) (> 7) (> 7) (> 7) (> 7) (> 7) (> 7) (> 7) (> 7) (> 7) (> 7) (> 7) (> 7) (> 7) (> 7) (> 7) (> 7) (> 7) (> 7) (> 7) (> 7) (> 7) (> 7) (> 7) (> 7) (> 7) (> 7) (> 7) (> 7) (> 7) (> 7) (> 7) (> 7) (> 7) (> 7) (> 7) (> 7) (> 7) (> 7) (> 7) (> 7) (> 7) (> 7) (> 7) (> 7) (> 7) (> 7) (> 7) (> 7) (> 7) (> 7) (> 7) (> 7) (> 7) (> 7) (> 7) (> 7) (> 7) (> 7) (> 7) (> 7) (> 7) (> 7) (> 7) (> 7) (> 7) (> 7) (> 7) (> 7) (> 7) (> 7) (> 7) (> 7) (>	347 522 481 610 361 446 395 454 478 434 715 506 716 507 668 713 335 391 605 471 333 471 335 471 3471 471 471 471 471 471 471 471 471 471	Calen Howley Ryan Zawacki Ethan Lewandowski John Cunningham Nick Tsiones Jukian Bendy Higinio Hernandez Jack Dejulius Matt Ketchen Tyler McMahon Tyler Owsianiak Nicholas Rucker Ben Rodriguez Anthony Pilny Kyle Rodriguez Corey Thomas Brady Moore Brendan Conroy Ethan Buckley Michael Crespo Gavin Burns Henry Dilger Eddie Oh Max Gilmore Kyle Barbalic Xzavier Neal	Amos Alonzo Stagg Lincoln-Way East Lincoln-Way East Sandburg Amos Alonzo Stagg Lincoln-Way East Bolingbrook High School Lincoln-Way East Lincoln-Way East Lincoln-Way Central HS Victor J. Andrew Thornwood Lincoln-Way East Victor J. Andrew Lincoln-Way East Victor J. Andrew Lincoln-Way East Victor J. Andrew Lincoln-Way East Lincoln-Way Stagg Lincoln-Way East Linco	21:40.9 21:45.2 21:45.3 21:51.4 21:55.3 21:59.0 22:01.8 22:03.8 22:04.2 22:05.2 22:06.6 22:07.0 22:16.4 22:23.6 22:23.6 22:41.3 22:41.8 22:41.9 22:41.9 22:52.5 22:52.8 22:57.2 22:52.8 22:57.2 23:03.8	7:13/M 7:15/M 7:15/M 7:15/M 7:17/M 7:18/M 7:20/M 7:20/M 7:20/M 7:21/M 7:21/M 7:22/M 7:22/M 7:22/M 7:22/M 7:22/M 7:22/M 7:32/M 7:32/M 7:34/M 7:34/M 7:34/M 7:34/M 7:37/M 7:37/M 7:37/M 7:37/M 7:37/M 7:37/M 7:31/M 7:41/M
102 103 104 105 106 107 108 109 110 111 112 113 114 115 116 117 118 119 120 121 122 123 124 125 126 127 128	70 (> 7) (> 7) (> 7) (> 7) (> 7) (> 7) (> 7) (> 7) (> 7) (> 7) (> 7) (> 7) (> 7) (> 7) (> 7) (> 7) (> 7) (> 7) (> 7) (> 7) (> 7) (> 7) (> 7) (> 7) (> 7) (> 7) (> 7) (> 7) (> 7) (> 7) (> 7) (> 7) (> 7) (> 7) (> 7) (> 7) (> 7) (> 7) (> 7) (> 7) (> 7) (> 7) (> 7) (> 7) (> 7) (> 7) (> 7) (> 7) (> 7) (> 7) (> 7) (> 7) (> 7) (> 7) (> 7) (> 7) (> 7) (> 7) (> 7) (> 7) (> 7) (> 7) (> 7) (> 7) (> 7) (> 7) (> 7) (> 7) (> 7) (> 7) (> 7) (> 7) (> 7) (> 7) (> 7) (> 7) (> 7) (> 7) (> 7) (> 7) (> 7) (> 7) (> 7) (> 7) (> 7) (> 7) (> 7) (> 7) (> 7) (> 7) (> 7) (> 7) (> 7) (> 7) (> 7) (> 7) (> 7) (> 7) (> 7) (> 7) (> 7) (> 7) (> 7) (> 7) (> 7) (> 7) (> 7) (> 7) (> 7) (> 7) (> 7) (> 7) (> 7) (> 7) (> 7) (> 7) (> 7) (> 7) (> 7) (> 7) (> 7) (> 7) (> 7) (> 7) (> 7) (> 7) (> 7) (> 7) (> 7) (> 7) (> 7) (> 7) (> 7) (> 7) (> 7) (> 7) (> 7) (> 7) (> 7) (> 7) (> 7) (> 7) (> 7) (> 7) (> 7) (> 7) (> 7) (> 7) (> 7) (> 7) (> 7) (> 7) (> 7) (> 7) (> 7) (> 7) (> 7) (> 7) (> 7) (> 7) (> 7) (> 7) (> 7) (> 7) (> 7) (> 7) (> 7) (> 7) (> 7) (> 7) (> 7) (> 7) (> 7) (> 7) (> 7) (> 7) (> 7) (> 7) (> 7) (> 7) (> 7) (> 7) (> 7) (> 7) (> 7) (> 7) (> 7) (> 7) (> 7) (> 7) (> 7) (> 7) (> 7) (> 7) (> 7) (> 7) (> 7) (> 7) (> 7) (> 7) (> 7) (> 7) (> 7) (> 7) (> 7) (> 7) (> 7) (> 7) (> 7) (> 7) (> 7) (> 7) (> 7) (> 7) (> 7) (> 7) (> 7) (> 7) (> 7) (> 7) (> 7) (> 7) (> 7) (> 7) (> 7) (> 7) (> 7) (> 7) (> 7) (> 7) (> 7) (> 7) (> 7) (> 7) (> 7) (> 7) (> 7) (> 7) (> 7) (> 7) (> 7) (> 7) (> 7) (> 7) (> 7) (> 7) (> 7) (> 7) (> 7) (> 7) (> 7) (> 7) (> 7) (> 7) (> 7) (> 7) (> 7) (> 7) (> 7) (> 7) (> 7) (> 7) (> 7) (> 7) (> 7) (> 7) (> 7) (> 7) (> 7) (> 7) (> 7) (> 7) (> 7) (> 7) (> 7) (> 7) (> 7) (> 7) (> 7) (> 7) (> 7) (> 7) (> 7) (> 7) (> 7) (> 7) (> 7) (> 7) (> 7) (> 7) (> 7) (> 7) (> 7) (> 7) (> 7) (> 7) (> 7) (> 7) (> 7) (> 7) (> 7) (> 7) (> 7) (> 7) (> 7) (> 7) (> 7) (> 7) (> 7) (> 7) (> 7) (> 7) (> 7) (> 7) (> 7) (> 7) (> 7) (> 7) (> 7) (> 7) (> 7) (> 7) (> 7) (> 7) (> 7) (> 7) (> 7) (> 7) (> 7) (> 7) (> 7) (> 7) (> 7) (> 7) (> 7) (> 7) (> 7) (> 7) (> 7) (> 7) (>	347 522 481 610 346 395 454 478 4715 506 507 668 711 335 600 456 351 452 452 453 453 454 345 458	Calen Howley Ryan Zawacki Ethan Lewandowski John Cunningham Nick Tsiones Jukian Bendy Higinio Hernandez Jack Dejulius Matt Ketchen Tyler McMahon Tyler Owsianiak Nicholas Rucker Ben Rodriguez Anthony Pilny Kyle Rodriguez Corey Thomas Brady Moore Brendan Conroy Ethan Buckley Michael Crespo Gavin Burns Henry Dilger Eddie Oh Max Gilmore Kyle Barbalic Xzavier Neal Micheel Malik	Amos Alonzo Stagg Lincoln-Way East Lincoln-Way East Sandburg Amos Alonzo Stagg Lincoln-Way East Bolingbrook High School Lincoln-Way East Lincoln-Way East Lincoln-Way Central HS Victor J. Andrew Thornwood Lincoln-Way East Victor J. Andrew Lincoln-Way East Thornridge Victor J. Andrew Lincoln-Way East Thornridge Victor J. Andrew Lincoln-Way East Thornridge Victor J. Stagg Amos Alonzo Stagg Bolingbrook High School Sandburg Lincoln-Way East Amos Alonzo Stagg Lincoln-Way East	21:40.9 21:45.2 21:45.3 21:59.0 21:59.6 22:01.8 22:03.8 22:04.2 22:05.2 22:06.6 22:27.7 22:36.6 22:27.7 22:36.6 22:41.3 22:41.8 22:41.9 22:45.5 22:52.8 22:57.2 23:03.8	7:13/M 7:15/M 7:15/M 7:15/M 7:17/M 7:18/M 7:20/M 7:20/M 7:20/M 7:21/M 7:21/M 7:21/M 7:22/M 7:22/M 7:22/M 7:22/M 7:22/M 7:28/M 7:28/M 7:38/M 7:34/M 7:34/M 7:34/M 7:34/M 7:37/M 7:37/M 7:39/M 7:39/M 7:41/M 7:41/M 7:51/M
102 103 104 105 106 107 108 109 110 111 112 113 114 115 116 117 118 119 120 121 122 123 124 125 126 127 128 129 130 131	70 (> 7) (> 7) (> 7) (> 7) (> 7) (> 7) (> 7) (> 7) (> 7) (> 7) (> 7) (> 7) (> 7) (> 7) (> 7) (> 7) (> 7) (> 7) (> 7) (> 7) (> 7) (> 7) (> 7) (> 7) (> 7) (> 7) (> 7) (> 7) (> 7) (> 7) (> 7) (> 7) (> 7) (> 7) (> 7) (> 7) (> 7) (> 7) (> 7) (> 7) (> 7) (> 7) (> 7) (> 7) (> 7) (> 7) (> 7) (> 7) (> 7) (> 7) (> 7) (> 7) (> 7) (> 7) (> 7) (> 7) (> 7) (> 7) (> 7) (> 7) (> 7) (> 7) (> 7) (> 7) (> 7) (> 7) (> 7) (> 7) (> 7) (> 7) (> 7) (> 7) (> 7) (> 7) (> 7) (> 7) (> 7) (> 7) (> 7) (> 7) (> 7) (> 7) (> 7) (> 7) (> 7) (> 7) (> 7) (> 7) (> 7) (> 7) (> 7) (> 7) (> 7) (> 7) (> 7) (> 7) (> 7) (> 7) (> 7) (> 7) (> 7) (> 7) (> 7) (> 7) (> 7) (> 7) (> 7) (> 7) (> 7) (> 7) (> 7) (> 7) (> 7) (> 7) (> 7) (> 7) (> 7) (> 7) (> 7) (> 7) (> 7) (> 7) (> 7) (> 7) (> 7) (> 7) (> 7) (> 7) (> 7) (> 7) (> 7) (> 7) (> 7) (> 7) (> 7) (> 7) (> 7) (> 7) (> 7) (> 7) (> 7) (> 7) (> 7) (> 7) (> 7) (> 7) (> 7) (> 7) (> 7) (> 7) (> 7) (> 7) (> 7) (> 7) (> 7) (> 7) (> 7) (> 7) (> 7) (> 7) (> 7) (> 7) (> 7) (> 7) (> 7) (> 7) (> 7) (> 7) (> 7) (> 7) (> 7) (> 7) (> 7) (> 7) (> 7) (> 7) (> 7) (> 7) (> 7) (> 7) (> 7) (> 7) (> 7) (> 7) (> 7) (> 7) (> 7) (> 7) (> 7) (> 7) (> 7) (> 7) (> 7) (> 7) (> 7) (> 7) (> 7) (> 7) (> 7) (> 7) (> 7) (> 7) (> 7) (> 7) (> 7) (> 7) (> 7) (> 7) (> 7) (> 7) (> 7) (> 7) (> 7) (> 7) (> 7) (> 7) (> 7) (> 7) (> 7) (> 7) (> 7) (> 7) (> 7) (> 7) (> 7) (> 7) (> 7) (> 7) (> 7) (> 7) (> 7) (> 7) (> 7) (> 7) (> 7) (> 7) (> 7) (> 7) (> 7) (> 7) (> 7) (> 7) (> 7) (> 7) (> 7) (> 7) (> 7) (> 7) (> 7) (> 7) (> 7) (> 7) (> 7) (> 7) (> 7) (> 7) (> 7) (> 7) (> 7) (> 7) (> 7) (> 7) (> 7) (> 7) (> 7) (> 7) (> 7) (> 7) (> 7) (> 7) (> 7) (> 7) (> 7) (> 7) (> 7) (> 7) (> 7) (> 7) (> 7) (> 7) (> 7) (> 7) (> 7) (> 7) (> 7) (> 7) (> 7) (> 7) (> 7) (> 7) (> 7) (> 7) (> 7) (> 7) (> 7) (> 7) (> 7) (> 7) (> 7) (> 7) (> 7) (> 7) (> 7) (> 7) (> 7) (> 7) (> 7) (> 7) (> 7) (> 7) (> 7) (> 7) (> 7) (> 7) (> 7) (> 7) (> 7) (> 7) (> 7) (> 7) (> 7) (> 7) (> 7) (> 7) (> 7) (> 7) (> 7) (> 7) (> 7) (> 7) (> 7) (> 7) (> 7) (> 7) (> 7) (> 7) (> 7) (> 7) (> 7) (> 7) (>	347 522 481 361 446 395 454 4715 6806 716 507 668 335 451 365 452 471 365 452 471 365 452 471 365 452	Calen Howley Ryan Zawacki Ethan Lewandowski John Cunningham Nick Tsiones Jukian Bendy Higinio Hernandez Jack Dejulius Matt Ketchen Tyler McMahon Tyler Owsianiak Nicholas Rucker Ben Rodriguez Anthony Pilny Kyle Rodriguez Corey Thomas Brady Moore Brendan Conroy Ethan Buckley Michael Crespo Gavin Burns Henry Dilger Eddie Oh Max Gilmore Kyle Barbalic Xzavier Neal Mike Clarken Manav Patel Moneeb Malik Dan Vamvaskas	Amos Alonzo Stagg Lincoln-Way East Lincoln-Way East Sandburg Amos Alonzo Stagg Lincoln-Way East Bolingbrook High School Lincoln-Way East Lincoln-Way East Lincoln-Way Central HS Victor J. Andrew Thornwood Lincoln-Way East Victor J. Andrew Lincoln-Way East Victor J. Andrew Lincoln-Way East Victor J. Andrew Lincoln-Way East Lincoln-Way East Lincoln-Way East Lincoln-Way East Lincoln-Way East Amos Alonzo Stagg Lincoln-Way East	21:40.9 21:45.2 21:45.3 21:55.3 21:59.0 21:59.6 22:01.8 22:03.8 22:04.2 22:05.2 22:06.6 22:27.7 22:36.6 22:21.6.4 22:23.6 22:41.3 22:41.8 22:41.9 22:47.5 22:52.8 22:57.2 23:03.8 23:11.9 23:33.8 23:11.9 23:33.8 23:48.9 23:59.2	7:13/M 7:15/M 7:15/M 7:15/M 7:15/M 7:18/M 7:20/M 7:20/M 7:20/M 7:21/M 7:21/M 7:22/M 7:22/M 7:22/M 7:22/M 7:22/M 7:22/M 7:22/M 7:32/M 7:32/M 7:34/M 7:34/M 7:34/M 7:34/M 7:34/M 7:37/M 7:37/M 7:37/M 7:37/M 7:37/M 7:41/M 7:41/M 7:41/M 7:56/M 8:00/M
102 103 104 105 106 107 108 109 110 111 112 113 114 115 116 117 118 119 120 121 122 123 124 125 126 127 128 129 130 131 131	70 (> 7) (> 7) (> 7) (> 7) (> 7) (> 7) (> 7) (> 7) (> 7) (> 7) (> 7) (> 7) (> 7) (> 7) (> 7) (> 7) (> 7) (> 7) (> 7) (> 7) (> 7) (> 7) (> 7) (> 7) (> 7) (> 7) (> 7) (> 7) (> 7) (> 7) (> 7) (> 7) (> 7) (> 7) (> 7) (> 7) (> 7) (> 7) (> 7) (> 7) (> 7) (> 7) (> 7) (> 7) (> 7) (> 7) (> 7) (> 7) (> 7) (> 7) (> 7) (> 7) (> 7) (> 7) (> 7) (> 7) (> 7) (> 7) (> 7) (> 7) (> 7) (> 7) (> 7) (> 7) (> 7) (> 7) (> 7) (> 7) (> 7) (> 7) (> 7) (> 7) (> 7) (> 7) (> 7) (> 7) (> 7) (> 7) (> 7) (> 7) (> 7) (> 7) (> 7) (> 7) (> 7) (> 7) (> 7) (> 7) (> 7) (> 7) (> 7) (> 7) (> 7) (> 7) (> 7) (> 7) (> 7) (> 7) (> 7) (> 7) (> 7) (> 7) (> 7) (> 7) (> 7) (> 7) (> 7) (> 7) (> 7) (> 7) (> 7) (> 7) (> 7) (> 7) (> 7) (> 7) (> 7) (> 7) (> 7) (> 7) (> 7) (> 7) (> 7) (> 7) (> 7) (> 7) (> 7) (> 7) (> 7) (> 7) (> 7) (> 7) (> 7) (> 7) (> 7) (> 7) (> 7) (> 7) (> 7) (> 7) (> 7) (> 7) (> 7) (> 7) (> 7) (> 7) (> 7) (> 7) (> 7) (> 7) (> 7) (> 7) (> 7) (> 7) (> 7) (> 7) (> 7) (> 7) (> 7) (> 7) (> 7) (> 7) (> 7) (> 7) (> 7) (> 7) (> 7) (> 7) (> 7) (> 7) (> 7) (> 7) (> 7) (> 7) (> 7) (> 7) (> 7) (> 7) (> 7) (> 7) (> 7) (> 7) (> 7) (> 7) (> 7) (> 7) (> 7) (> 7) (> 7) (> 7) (> 7) (> 7) (> 7) (> 7) (> 7) (> 7) (> 7) (> 7) (> 7) (> 7) (> 7) (> 7) (> 7) (> 7) (> 7) (> 7) (> 7) (> 7) (> 7) (> 7) (> 7) (> 7) (> 7) (> 7) (> 7) (> 7) (> 7) (> 7) (> 7) (> 7) (> 7) (> 7) (> 7) (> 7) (> 7) (> 7) (> 7) (> 7) (> 7) (> 7) (> 7) (> 7) (> 7) (> 7) (> 7) (> 7) (> 7) (> 7) (> 7) (> 7) (> 7) (> 7) (> 7) (> 7) (> 7) (> 7) (> 7) (> 7) (> 7) (> 7) (> 7) (> 7) (> 7) (> 7) (> 7) (> 7) (> 7) (> 7) (> 7) (> 7) (> 7) (> 7) (> 7) (> 7) (> 7) (> 7) (> 7) (> 7) (> 7) (> 7) (> 7) (> 7) (> 7) (> 7) (> 7) (> 7) (> 7) (> 7) (> 7) (> 7) (> 7) (> 7) (> 7) (> 7) (> 7) (> 7) (> 7) (> 7) (> 7) (> 7) (> 7) (> 7) (> 7) (> 7) (> 7) (> 7) (> 7) (> 7) (> 7) (> 7) (> 7) (> 7) (> 7) (> 7) (> 7) (> 7) (> 7) (> 7) (> 7) (> 7) (> 7) (> 7) (> 7) (> 7) (> 7) (> 7) (> 7) (> 7) (> 7) (> 7) (> 7) (> 7) (> 7) (> 7) (> 7) (> 7) (> 7) (> 7) (> 7) (> 7) (> 7) (> 7) (> 7) (> 7) (> 7) (> 7) (> 7) (> 7) (> 7) (> 7) (>	347 522 481 361 446 395 457 682 5716 716 507 6681 335 335 471 335 471 335 471 335 471 335 471 335 471 335 471 335 471 335 471 335 471 335 471 335 471 335 471 335 471 471 471 471 471 471 471 471 471 471	Calen Howley Ryan Zawacki Ethan Lewandowski John Cunningham Nick Tsiones Jukian Bendy Higinio Hernandez Jack Dejulius Matt Ketchen Tyler McMahon Tyler Owsianiak Nicholas Rucker Ben Rodriguez Anthony Pilny Kyle Rodriguez Corey Thomas Brady Moore Brendan Conroy Ethan Buckley Michael Crespo Gavin Burns Henry Dilger Eddie Oh Max Gilmore Kyle Barbalic Xzavier Neal Mike Clarken Manav Patel Moneeb Malik Dan Vamvaskas Ryan Feyen	Amos Alonzo Stagg Lincoln-Way East Lincoln-Way East Sandburg Amos Alonzo Stagg Lincoln-Way East Bolingbrook High School Lincoln-Way East Lincoln-Way East Lincoln-Way Central HS Victor J. Andrew Thornwood Lincoln-Way East Victor J. Andrew Lincoln-Way East Victor J. Andrew Lincoln-Way East Thornridge Victor J. Andrew Amos Alonzo Stagg Bolingbrook High School Sandburg Lincoln-Way East Amos Alonzo Stagg Lincoln-Way East Lincoln-Way West	21:40.9 21:45.2 21:45.3 21:55.3 21:59.0 21:59.0 22:01.8 22:03.8 22:04.2 22:05.2 22:06.6 22:27.7 22:16.4 22:23.6 22:27.7 22:36.6 22:41.3 22:41.8 22:41.9 22:45.5 22:57.2 23:02.2 23:03.8 23:11.9 23:33.8 23:48.9 23:35.9 24:03.5	7:13/M 7:15/M 7:15/M 7:15/M 7:15/M 7:18/M 7:20/M 7:20/M 7:20/M 7:21/M 7:21/M 7:21/M 7:22/M 7:22/M 7:22/M 7:22/M 7:22/M 7:28/M 7:28/M 7:28/M 7:34/M 7:34/M 7:34/M 7:34/M 7:34/M 7:37/M 7:37/M 7:37/M 7:37/M 7:39/M 7:41/M 7:41/M 7:44/M 7:551/M 7:56/M 8:00/M 8:01/M
102 103 104 105 106 107 108 109 110 111 112 113 114 115 116 117 118 119 120 121 122 123 124 125 126 127 128 129 130 131 132 133	70 (> 7) (> 7) (> 7) (> 7) (> 7) (> 7) (> 7) (> 7) (> 7) (> 7) (> 7) (> 7) (> 7) (> 7) (> 7) (> 7) (> 7) (> 7) (> 7) (> 7) (> 7) (> 7) (> 7) (> 7) (> 7) (> 7) (> 7) (> 7) (> 7) (> 7) (> 7) (> 7) (> 7) (> 7) (> 7) (> 7) (> 7) (> 7) (> 7) (> 7) (> 7) (> 7) (> 7) (> 7) (> 7) (> 7) (> 7) (> 7) (> 7) (> 7) (> 7) (> 7) (> 7) (> 7) (> 7) (> 7) (> 7) (> 7) (> 7) (> 7) (> 7) (> 7) (> 7) (> 7) (> 7) (> 7) (> 7) (> 7) (> 7) (> 7) (> 7) (> 7) (> 7) (> 7) (> 7) (> 7) (> 7) (> 7) (> 7) (> 7) (> 7) (> 7) (> 7) (> 7) (> 7) (> 7) (> 7) (> 7) (> 7) (> 7) (> 7) (> 7) (> 7) (> 7) (> 7) (> 7) (> 7) (> 7) (> 7) (> 7) (> 7) (> 7) (> 7) (> 7) (> 7) (> 7) (> 7) (> 7) (> 7) (> 7) (> 7) (> 7) (> 7) (> 7) (> 7) (> 7) (> 7) (> 7) (> 7) (> 7) (> 7) (> 7) (> 7) (> 7) (> 7) (> 7) (> 7) (> 7) (> 7) (> 7) (> 7) (> 7) (> 7) (> 7) (> 7) (> 7) (> 7) (> 7) (> 7) (> 7) (> 7) (> 7) (> 7) (> 7) (> 7) (> 7) (> 7) (> 7) (> 7) (> 7) (> 7) (> 7) (> 7) (> 7) (> 7) (> 7) (> 7) (> 7) (> 7) (> 7) (> 7) (> 7) (> 7) (> 7) (> 7) (> 7) (> 7) (> 7) (> 7) (> 7) (> 7) (> 7) (> 7) (> 7) (> 7) (> 7) (> 7) (> 7) (> 7) (> 7) (> 7) (> 7) (> 7) (> 7) (> 7) (> 7) (> 7) (> 7) (> 7) (> 7) (> 7) (> 7) (> 7) (> 7) (> 7) (> 7) (> 7) (> 7) (> 7) (> 7) (> 7) (> 7) (> 7) (> 7) (> 7) (> 7) (> 7) (> 7) (> 7) (> 7) (> 7) (> 7) (> 7) (> 7) (> 7) (> 7) (> 7) (> 7) (> 7) (> 7) (> 7) (> 7) (> 7) (> 7) (> 7) (> 7) (> 7) (> 7) (> 7) (> 7) (> 7) (> 7) (> 7) (> 7) (> 7) (> 7) (> 7) (> 7) (> 7) (> 7) (> 7) (> 7) (> 7) (> 7) (> 7) (> 7) (> 7) (> 7) (> 7) (> 7) (> 7) (> 7) (> 7) (> 7) (> 7) (> 7) (> 7) (> 7) (> 7) (> 7) (> 7) (> 7) (> 7) (> 7) (> 7) (> 7) (> 7) (> 7) (> 7) (> 7) (> 7) (> 7) (> 7) (> 7) (> 7) (> 7) (> 7) (> 7) (> 7) (> 7) (> 7) (> 7) (> 7) (> 7) (> 7) (> 7) (> 7) (> 7) (> 7) (> 7) (> 7) (> 7) (> 7) (> 7) (> 7) (> 7) (> 7) (> 7) (> 7) (> 7) (> 7) (> 7) (> 7) (> 7) (> 7) (> 7) (> 7) (> 7) (> 7) (> 7) (> 7) (> 7) (> 7) (> 7) (> 7) (> 7) (> 7) (> 7) (> 7) (> 7) (> 7) (> 7) (> 7) (> 7) (> 7) (> 7) (> 7) (> 7) (> 7) (> 7) (> 7) (> 7) (> 7) (> 7) (> 7) (> 7) (> 7) (> 7) (> 7) (> 7) (>	347 522 481 610 361 446 395 454 434 715 506 716 82 506 711 335 471 335 471 335 471 335 471 335 471 335 471 335 471 335 471 335 471 345 471 345 471 471 471 471 471 471 471 471 471 471	Calen Howley Ryan Zawacki Ethan Lewandowski John Cunningham Nick Tsiones Jukian Bendy Higinio Hernandez Jack Dejulius Matt Ketchen Tyler McMahon Tyler Owsianiak Nicholas Rucker Ben Rodriguez Anthony Pilny Kyle Rodriguez Corey Thomas Brady Moore Brendan Conroy Ethan Buckley Michael Crespo Gavin Burns Henry Dilger Eddie Oh Max Gilmore Kyle Barbalic Xzavier Neal Mike Clarken Manav Patel Moneeb Malik Dan Vamvaskas Ryan Feyen Connor Boudreau	Amos Alonzo Stagg Lincoln-Way East Lincoln-Way East Sandburg Amos Alonzo Stagg Lincoln-Way East Bolingbrook High School Lincoln-Way East Lincoln-Way East Lincoln-Way Central HS Victor J. Andrew Thornwood Lincoln-Way East Victor J. Andrew Lincoln-Way East Victor J. Andrew Amos Alonzo Stagg Amos Alonzo Stagg Bolingbrook High School Sandburg Lincoln-Way East Amos Alonzo Stagg Lincoln-Way East	21:40.9 21:45.2 21:45.3 21:55.3 21:59.0 21:59.6 22:01.8 22:03.8 22:04.2 22:06.6 22:07.0 22:16.4 22:23.6 22:27.7 22:36.6 22:41.3 22:41.8 22:41.9 22:47.5 22:52.5 22:52.8 22:57.2 23:02.2 23:03.8 23:41.9 23:33.8 23:48.9 23:59.2 24:03.5 24:04.7	7:13/M 7:15/M 7:15/M 7:15/M 7:15/M 7:18/M 7:20/M 7:20/M 7:20/M 7:21/M 7:21/M 7:21/M 7:22/M 7:22/M 7:22/M 7:22/M 7:25/M 7:28/M 7:28/M 7:34/M 7:34/M 7:34/M 7:34/M 7:34/M 7:37/M 7:37/M 7:37/M 7:37/M 7:37/M 7:37/M 7:51/M 7:51/M 7:56/M 8:00/M 8:01/M
102 103 104 105 106 107 108 109 110 111 112 113 114 115 116 117 118 119 120 121 122 123 124 125 126 127 128 129 130 131	70 (> 7) (> 7) (> 7) (> 7) (> 7) (> 7) (> 7) (> 7) (> 7) (> 7) (> 7) (> 7) (> 7) (> 7) (> 7) (> 7) (> 7) (> 7) (> 7) (> 7) (> 7) (> 7) (> 7) (> 7) (> 7) (> 7) (> 7) (> 7) (> 7) (> 7) (> 7) (> 7) (> 7) (> 7) (> 7) (> 7) (> 7) (> 7) (> 7) (> 7) (> 7) (> 7) (> 7) (> 7) (> 7) (> 7) (> 7) (> 7) (> 7) (> 7) (> 7) (> 7) (> 7) (> 7) (> 7) (> 7) (> 7) (> 7) (> 7) (> 7) (> 7) (> 7) (> 7) (> 7) (> 7) (> 7) (> 7) (> 7) (> 7) (> 7) (> 7) (> 7) (> 7) (> 7) (> 7) (> 7) (> 7) (> 7) (> 7) (> 7) (> 7) (> 7) (> 7) (> 7) (> 7) (> 7) (> 7) (> 7) (> 7) (> 7) (> 7) (> 7) (> 7) (> 7) (> 7) (> 7) (> 7) (> 7) (> 7) (> 7) (> 7) (> 7) (> 7) (> 7) (> 7) (> 7) (> 7) (> 7) (> 7) (> 7) (> 7) (> 7) (> 7) (> 7) (> 7) (> 7) (> 7) (> 7) (> 7) (> 7) (> 7) (> 7) (> 7) (> 7) (> 7) (> 7) (> 7) (> 7) (> 7) (> 7) (> 7) (> 7) (> 7) (> 7) (> 7) (> 7) (> 7) (> 7) (> 7) (> 7) (> 7) (> 7) (> 7) (> 7) (> 7) (> 7) (> 7) (> 7) (> 7) (> 7) (> 7) (> 7) (> 7) (> 7) (> 7) (> 7) (> 7) (> 7) (> 7) (> 7) (> 7) (> 7) (> 7) (> 7) (> 7) (> 7) (> 7) (> 7) (> 7) (> 7) (> 7) (> 7) (> 7) (> 7) (> 7) (> 7) (> 7) (> 7) (> 7) (> 7) (> 7) (> 7) (> 7) (> 7) (> 7) (> 7) (> 7) (> 7) (> 7) (> 7) (> 7) (> 7) (> 7) (> 7) (> 7) (> 7) (> 7) (> 7) (> 7) (> 7) (> 7) (> 7) (> 7) (> 7) (> 7) (> 7) (> 7) (> 7) (> 7) (> 7) (> 7) (> 7) (> 7) (> 7) (> 7) (> 7) (> 7) (> 7) (> 7) (> 7) (> 7) (> 7) (> 7) (> 7) (> 7) (> 7) (> 7) (> 7) (> 7) (> 7) (> 7) (> 7) (> 7) (> 7) (> 7) (> 7) (> 7) (> 7) (> 7) (> 7) (> 7) (> 7) (> 7) (> 7) (> 7) (> 7) (> 7) (> 7) (> 7) (> 7) (> 7) (> 7) (> 7) (> 7) (> 7) (> 7) (> 7) (> 7) (> 7) (> 7) (> 7) (> 7) (> 7) (> 7) (> 7) (> 7) (> 7) (> 7) (> 7) (> 7) (> 7) (> 7) (> 7) (> 7) (> 7) (> 7) (> 7) (> 7) (> 7) (> 7) (> 7) (> 7) (> 7) (> 7) (> 7) (> 7) (> 7) (> 7) (> 7) (> 7) (> 7) (> 7) (> 7) (> 7) (> 7) (> 7) (> 7) (> 7) (> 7) (> 7) (> 7) (> 7) (> 7) (> 7) (> 7) (> 7) (> 7) (> 7) (> 7) (> 7) (> 7) (> 7) (> 7) (> 7) (> 7) (> 7) (> 7) (> 7) (> 7) (> 7) (> 7) (> 7) (> 7) (> 7) (> 7) (> 7) (> 7) (> 7) (> 7) (> 7) (> 7) (> 7) (> 7) (> 7) (> 7) (> 7) (> 7) (> 7) (> 7) (> 7) (>	347 522 481 310 346 395 454 4715 506 711 335 4517 335 4517 335 4517 351 452 351 351 351 351 351 351 351 351 351 351	Calen Howley Ryan Zawacki Ethan Lewandowski John Cunningham Nick Tsiones Jukian Bendy Higinio Hernandez Jack Dejulius Matt Ketchen Tyler McMahon Tyler Owsianiak Nicholas Rucker Ben Rodriguez Anthony Pilny Kyle Rodriguez Corey Thomas Brady Moore Brendan Conroy Ethan Buckley Michael Crespo Gavin Burns Henry Dilger Eddie Oh Max Gilmore Kyle Barbalic Xzavier Neal Mike Clarken Manav Patel Moneeb Malik Dan Vamvaskas Ryan Feyen Connor Boudreau Jacob Karp	Amos Alonzo Stagg Lincoln-Way East Lincoln-Way East Sandburg Amos Alonzo Stagg Lincoln-Way East Bolingbrook High School Lincoln-Way East Lincoln-Way East Lincoln-Way East Lincoln-Way Central HS Victor J. Andrew Thornwood Lincoln-Way East Victor J. Andrew Lincoln-Way East Victor J. Andrew Lincoln-Way East Victor J. Andrew Lincoln-Way East Thornridge Victor J. Andrew Amos Alonzo Stagg Bolingbrook High School Sandburg Lincoln-Way East Amos Alonzo Stagg Lincoln-Way East Amos Alonzo Stagg Thornridge Lincoln-Way East Amos Alonzo Stagg Lincoln-Way East Amos Alonzo Stagg Lincoln-Way East Lincoln-Way Ea	21:40.9 21:45.2 21:45.3 21:59.0 21:59.6 22:01.8 22:03.8 22:04.2 22:05.2 22:06.6 22:27.7 22:36.6 22:27.7 22:34.3 22:41.9 22:41.9 22:41.9 22:41.9 22:41.9 22:41.9 22:52.5 22:57.2 23:03.8 22:57.2 23:03.8 22:41.9 22:41.9 22:41.9 22:41.9 22:41.9 22:41.9 22:41.9 22:41.9	7:13/M 7:15/M 7:15/M 7:15/M 7:15/M 7:17/M 7:20/M 7:20/M 7:20/M 7:21/M 7:21/M 7:22/M 7:22/M 7:22/M 7:22/M 7:22/M 7:22/M 7:28/M 7:28/M 7:34/M 7:34/M 7:34/M 7:34/M 7:34/M 7:34/M 7:34/M 7:37/M 7:39/M 7:39/M 7:39/M 7:31/M 7:
102 103 104 105 106 107 108 109 110 111 112 113 114 115 116 117 118 119 120 121 122 123 124 125 126 127 128 129 130 131 131 131 131 131 131 131 131 131	70 (> 7) (> 7) (> 7) (> 7) (> 7) (> 7) (> 7) (> 7) (> 7) (> 7) (> 7) (> 7) (> 7) (> 7) (> 7) (> 7) (> 7) (> 7) (> 7) (> 7) (> 7) (> 7) (> 7) (> 7) (> 7) (> 7) (> 7) (> 7) (> 7) (> 7) (> 7) (> 7) (> 7) (> 7) (> 7) (> 7) (> 7) (> 7) (> 7) (> 7) (> 7) (> 7) (> 7) (> 7) (> 7) (> 7) (> 7) (> 7) (> 7) (> 7) (> 7) (> 7) (> 7) (> 7) (> 7) (> 7) (> 7) (> 7) (> 7) (> 7) (> 7) (> 7) (> 7) (> 7) (> 7) (> 7) (> 7) (> 7) (> 7) (> 7) (> 7) (> 7) (> 7) (> 7) (> 7) (> 7) (> 7) (> 7) (> 7) (> 7) (> 7) (> 7) (> 7) (> 7) (> 7) (> 7) (> 7) (> 7) (> 7) (> 7) (> 7) (> 7) (> 7) (> 7) (> 7) (> 7) (> 7) (> 7) (> 7) (> 7) (> 7) (> 7) (> 7) (> 7) (> 7) (> 7) (> 7) (> 7) (> 7) (> 7) (> 7) (> 7) (> 7) (> 7) (> 7) (> 7) (> 7) (> 7) (> 7) (> 7) (> 7) (> 7) (> 7) (> 7) (> 7) (> 7) (> 7) (> 7) (> 7) (> 7) (> 7) (> 7) (> 7) (> 7) (> 7) (> 7) (> 7) (> 7) (> 7) (> 7) (> 7) (> 7) (> 7) (> 7) (> 7) (> 7) (> 7) (> 7) (> 7) (> 7) (> 7) (> 7) (> 7) (> 7) (> 7) (> 7) (> 7) (> 7) (> 7) (> 7) (> 7) (> 7) (> 7) (> 7) (> 7) (> 7) (> 7) (> 7) (> 7) (> 7) (> 7) (> 7) (> 7) (> 7) (> 7) (> 7) (> 7) (> 7) (> 7) (> 7) (> 7) (> 7) (> 7) (> 7) (> 7) (> 7) (> 7) (> 7) (> 7) (> 7) (> 7) (> 7) (> 7) (> 7) (> 7) (> 7) (> 7) (> 7) (> 7) (> 7) (> 7) (> 7) (> 7) (> 7) (> 7) (> 7) (> 7) (> 7) (> 7) (> 7) (> 7) (> 7) (> 7) (> 7) (> 7) (> 7) (> 7) (> 7) (> 7) (> 7) (> 7) (> 7) (> 7) (> 7) (> 7) (> 7) (> 7) (> 7) (> 7) (> 7) (> 7) (> 7) (> 7) (> 7) (> 7) (> 7) (> 7) (> 7) (> 7) (> 7) (> 7) (> 7) (> 7) (> 7) (> 7) (> 7) (> 7) (> 7) (> 7) (> 7) (> 7) (> 7) (> 7) (> 7) (> 7) (> 7) (> 7) (> 7) (> 7) (> 7) (> 7) (> 7) (> 7) (> 7) (> 7) (> 7) (> 7) (> 7) (> 7) (> 7) (> 7) (> 7) (> 7) (> 7) (> 7) (> 7) (> 7) (> 7) (> 7) (> 7) (> 7) (> 7) (> 7) (> 7) (> 7) (> 7) (> 7) (> 7) (> 7) (> 7) (> 7) (> 7) (> 7) (> 7) (> 7) (> 7) (> 7) (> 7) (> 7) (> 7) (> 7) (> 7) (> 7) (> 7) (> 7) (> 7) (> 7) (> 7) (> 7) (> 7) (> 7) (> 7) (> 7) (> 7) (> 7) (> 7) (> 7) (> 7) (> 7) (> 7) (> 7) (> 7) (> 7) (> 7) (> 7) (> 7) (> 7) (> 7) (> 7) (> 7) (> 7) (> 7) (> 7) (> 7) (> 7) (> 7) (> 7) (> 7) (> 7) (> 7) (>	347 522 481 610 346 395 454 4715 506 711 335 668 711 335 452 365 452 365 452 365 453 454 454 454 454 454 454 454 454 45	Calen Howley Ryan Zawacki Ethan Lewandowski John Cunningham Nick Tsiones Jukian Bendy Higinio Hernandez Jack Dejulius Matt Ketchen Tyler McMahon Tyler Owsianiak Nicholas Rucker Ben Rodriguez Anthony Pilny Kyle Rodriguez Corey Thomas Brady Moore Brendan Conroy Ethan Buckley Michael Crespo Gavin Burns Henry Dilger Eddie Oh Max Gilmore Kyle Barbalic Xzavier Neal Mike Clarken Manav Patel Moneeb Malik Dan Vamvaskas Ryan Feyen Connor Boudreau Jacob Karp Justin Kwiecinski	Amos Alonzo Stagg Lincoln-Way East Lincoln-Way East Sandburg Amos Alonzo Stagg Lincoln-Way East Bolingbrook High School Lincoln-Way East Lincoln-Way East Lincoln-Way Central HS Victor J. Andrew Thornwood Lincoln-Way East Victor J. Andrew Lincoln-Way East Victor J. Andrew Lincoln-Way East Victor J. Andrew Lincoln-Way East Stagg Amos Alonzo Stagg Amos Alonzo Stagg Lincoln-Way East Lincoln-Way	21:40.9 21:45.2 21:45.3 21:51.4 21:55.3 21:59.0 22:01.8 22:03.8 22:04.2 22:05.2 22:06.6 22:07.0 22:16.4 22:23.6 22:41.3 22:41.3 22:41.8 22:41.9 22:52.5 22:52.8 22:57.2 23:03.8 22:41.8 22:57.2 23:03.8 23:11.9 23:33.8 23:11.9 23:33.8 23:41.8 24:03.5 24:03.5 24:03.5 24:03.5 24:03.5	7:13/M 7:15/M 7:15/M 7:15/M 7:18/M 7:20/M 7:20/M 7:20/M 7:21/M 7:21/M 7:21/M 7:22/M 7:22/M 7:22/M 7:22/M 7:22/M 7:22/M 7:22/M 7:32/M 7:32/M 7:34/M 7:34/M 7:34/M 7:34/M 7:34/M 7:37/M 7:37/M 7:37/M 7:37/M 7:37/M 7:31/M 7:41/M 7:41/M 7:41/M 7:56/M 8:00/M 8:01/M 8:01/M 8:01/M 8:06/M 8:07/M
102 103 104 105 106 107 108 109 110 111 112 113 114 115 116 117 118 119 120 121 122 123 124 125 126 127 128 129 130 131 131 131 131 131 131 131 131 131	70 (> 7) (> 7) (> 7) (> 7) (> 7) (> 7) (> 7) (> 7) (> 7) (> 7) (> 7) (> 7) (> 7) (> 7) (> 7) (> 7) (> 7) (> 7) (> 7) (> 7) (> 7) (> 7) (> 7) (> 7) (> 7) (> 7) (> 7) (> 7) (> 7) (> 7) (> 7) (> 7) (> 7) (> 7) (> 7) (> 7) (> 7) (> 7) (> 7) (> 7) (> 7) (> 7) (> 7) (> 7) (> 7) (> 7) (> 7) (> 7) (> 7) (> 7) (> 7) (> 7) (> 7) (> 7) (> 7) (> 7) (> 7) (> 7) (> 7) (> 7) (> 7) (> 7) (> 7) (> 7) (> 7) (> 7) (> 7) (> 7) (> 7) (> 7) (> 7) (> 7) (> 7) (> 7) (> 7) (> 7) (> 7) (> 7) (> 7) (> 7) (> 7) (> 7) (> 7) (> 7) (> 7) (> 7) (> 7) (> 7) (> 7) (> 7) (> 7) (> 7) (> 7) (> 7) (> 7) (> 7) (> 7) (> 7) (> 7) (> 7) (> 7) (> 7) (> 7) (> 7) (> 7) (> 7) (> 7) (> 7) (> 7) (> 7) (> 7) (> 7) (> 7) (> 7) (> 7) (> 7) (> 7) (> 7) (> 7) (> 7) (> 7) (> 7) (> 7) (> 7) (> 7) (> 7) (> 7) (> 7) (> 7) (> 7) (> 7) (> 7) (> 7) (> 7) (> 7) (> 7) (> 7) (> 7) (> 7) (> 7) (> 7) (> 7) (> 7) (> 7) (> 7) (> 7) (> 7) (> 7) (> 7) (> 7) (> 7) (> 7) (> 7) (> 7) (> 7) (> 7) (> 7) (> 7) (> 7) (> 7) (> 7) (> 7) (> 7) (> 7) (> 7) (> 7) (> 7) (> 7) (> 7) (> 7) (> 7) (> 7) (> 7) (> 7) (> 7) (> 7) (> 7) (> 7) (> 7) (> 7) (> 7) (> 7) (> 7) (> 7) (> 7) (> 7) (> 7) (> 7) (> 7) (> 7) (> 7) (> 7) (> 7) (> 7) (> 7) (> 7) (> 7) (> 7) (> 7) (> 7) (> 7) (> 7) (> 7) (> 7) (> 7) (> 7) (> 7) (> 7) (> 7) (> 7) (> 7) (> 7) (> 7) (> 7) (> 7) (> 7) (> 7) (> 7) (> 7) (> 7) (> 7) (> 7) (> 7) (> 7) (> 7) (> 7) (> 7) (> 7) (> 7) (> 7) (> 7) (> 7) (> 7) (> 7) (> 7) (> 7) (> 7) (> 7) (> 7) (> 7) (> 7) (> 7) (> 7) (> 7) (> 7) (> 7) (> 7) (> 7) (> 7) (> 7) (> 7) (> 7) (> 7) (> 7) (> 7) (> 7) (> 7) (> 7) (> 7) (> 7) (> 7) (> 7) (> 7) (> 7) (> 7) (> 7) (> 7) (> 7) (> 7) (> 7) (> 7) (> 7) (> 7) (> 7) (> 7) (> 7) (> 7) (> 7) (> 7) (> 7) (> 7) (> 7) (> 7) (> 7) (> 7) (> 7) (> 7) (> 7) (> 7) (> 7) (> 7) (> 7) (> 7) (> 7) (> 7) (> 7) (> 7) (> 7) (> 7) (> 7) (> 7) (> 7) (> 7) (> 7) (> 7) (> 7) (> 7) (> 7) (> 7) (> 7) (> 7) (> 7) (> 7) (> 7) (> 7) (> 7) (> 7) (> 7) (> 7) (> 7) (> 7) (> 7) (> 7) (> 7) (> 7) (> 7) (> 7) (> 7) (> 7) (> 7) (> 7) (> 7) (> 7) (> 7) (> 7) (> 7) (> 7) (> 7) (> 7) (> 7) (>	347 522 4810 361 446 395 457 682 716 7338 335 4715 335 4713 335 4713 485 353 485 364 3487 3643 487 3643 487	Calen Howley Ryan Zawacki Ethan Lewandowski John Cunningham Nick Tsiones Jukian Bendy Higinio Hernandez Jack Dejulius Matt Ketchen Tyler McMahon Tyler Owsianiak Nicholas Rucker Ben Rodriguez Anthony Pilny Kyle Rodriguez Corey Thomas Brady Moore Brendan Conroy Ethan Buckley Michael Crespo Gavin Burns Henry Dilger Eddie Oh Max Gilmore Kyle Barbalic Xzavier Neal Mike Clarken Manav Patel Moneeb Malik Dan Vamvaskas Ryan Feyen Connor Boudreau Jacob Karp	Amos Alonzo Stagg Lincoln-Way East Lincoln-Way East Sandburg Amos Alonzo Stagg Lincoln-Way East Bolingbrook High School Lincoln-Way East Lincoln-Way East Lincoln-Way East Lincoln-Way East Lincoln-Way East Lincoln-Way East Victor J. Andrew Thornwood Lincoln-Way East Victor J. Andrew Lincoln-Way East Victor J. Andrew Lincoln-Way East Thornridge Victor J. Andrew Amos Alonzo Stagg Bolingbrook High School Sandburg Lincoln-Way East Amos Alonzo Stagg Lincoln-Way East Amos Alonzo Stagg Thornridge Lincoln-Way East Amos Alonzo Stagg Lincoln-Way East Linc	21:40.9 21:45.2 21:45.3 21:55.3 21:59.0 21:59.0 21:59.0 22:01.8 22:03.8 22:04.2 22:05.2 22:06.6 22:27.7 22:16.4 22:23.6 22:27.7 22:36.6 22:41.3 22:41.8 22:41.9 22:57.2 23:02.2 23:03.8 22:41.9 23:33.8 23:41.9 23:33.8 23:41.9 23:33.8 23:41.9 23:33.8 23:41.9 23:43.8 23:48.9 24:03.5 24:04.7 24:18.2 24:27.9	7:13/M 7:15/M 7:15/M 7:15/M 7:18/M 7:20/M 7:20/M 7:20/M 7:21/M 7:21/M 7:21/M 7:22/M 7:22/M 7:22/M 7:22/M 7:22/M 7:22/M 7:28/M 7:34/M 7:34/M 7:34/M 7:34/M 7:34/M 7:37/M 7:37/M 7:37/M 7:37/M 7:37/M 7:31/M 7:41/M 7:41/M 7:41/M 7:41/M 7:41/M 8:01/M 8:01/M 8:01/M 8:01/M 8:01/M 8:09/M
102 103 104 105 106 107 108 109 110 111 112 113 114 115 116 117 118 119 120 121 122 123 124 125 126 127 128 129 130 131 131 131 131 131 131 131 131 131	70 (> 7) (> 7) (> 7) (> 7) (> 7) (> 7) (> 7) (> 7) (> 7) (> 7) (> 7) (> 7) (> 7) (> 7) (> 7) (> 7) (> 7) (> 7) (> 7) (> 7) (> 7) (> 7) (> 7) (> 7) (> 7) (> 7) (> 7) (> 7) (> 7) (> 7) (> 7) (> 7) (> 7) (> 7) (> 7) (> 7) (> 7) (> 7) (> 7) (> 7) (> 7) (> 7) (> 7) (> 7) (> 7) (> 7) (> 7) (> 7) (> 7) (> 7) (> 7) (> 7) (> 7) (> 7) (> 7) (> 7) (> 7) (> 7) (> 7) (> 7) (> 7) (> 7) (> 7) (> 7) (> 7) (> 7) (> 7) (> 7) (> 7) (> 7) (> 7) (> 7) (> 7) (> 7) (> 7) (> 7) (> 7) (> 7) (> 7) (> 7) (> 7) (> 7) (> 7) (> 7) (> 7) (> 7) (> 7) (> 7) (> 7) (> 7) (> 7) (> 7) (> 7) (> 7) (> 7) (> 7) (> 7) (> 7) (> 7) (> 7) (> 7) (> 7) (> 7) (> 7) (> 7) (> 7) (> 7) (> 7) (> 7) (> 7) (> 7) (> 7) (> 7) (> 7) (> 7) (> 7) (> 7) (> 7) (> 7) (> 7) (> 7) (> 7) (> 7) (> 7) (> 7) (> 7) (> 7) (> 7) (> 7) (> 7) (> 7) (> 7) (> 7) (> 7) (> 7) (> 7) (> 7) (> 7) (> 7) (> 7) (> 7) (> 7) (> 7) (> 7) (> 7) (> 7) (> 7) (> 7) (> 7) (> 7) (> 7) (> 7) (> 7) (> 7) (> 7) (> 7) (> 7) (> 7) (> 7) (> 7) (> 7) (> 7) (> 7) (> 7) (> 7) (> 7) (> 7) (> 7) (> 7) (> 7) (> 7) (> 7) (> 7) (> 7) (> 7) (> 7) (> 7) (> 7) (> 7) (> 7) (> 7) (> 7) (> 7) (> 7) (> 7) (> 7) (> 7) (> 7) (> 7) (> 7) (> 7) (> 7) (> 7) (> 7) (> 7) (> 7) (> 7) (> 7) (> 7) (> 7) (> 7) (> 7) (> 7) (> 7) (> 7) (> 7) (> 7) (> 7) (> 7) (> 7) (> 7) (> 7) (> 7) (> 7) (> 7) (> 7) (> 7) (> 7) (> 7) (> 7) (> 7) (> 7) (> 7) (> 7) (> 7) (> 7) (> 7) (> 7) (> 7) (> 7) (> 7) (> 7) (> 7) (> 7) (> 7) (> 7) (> 7) (> 7) (> 7) (> 7) (> 7) (> 7) (> 7) (> 7) (> 7) (> 7) (> 7) (> 7) (> 7) (> 7) (> 7) (> 7) (> 7) (> 7) (> 7) (> 7) (> 7) (> 7) (> 7) (> 7) (> 7) (> 7) (> 7) (> 7) (> 7) (> 7) (> 7) (> 7) (> 7) (> 7) (> 7) (> 7) (> 7) (> 7) (> 7) (> 7) (> 7) (> 7) (> 7) (> 7) (> 7) (> 7) (> 7) (> 7) (> 7) (> 7) (> 7) (> 7) (> 7) (> 7) (> 7) (> 7) (> 7) (> 7) (> 7) (> 7) (> 7) (> 7) (> 7) (> 7) (> 7) (> 7) (> 7) (> 7) (> 7) (> 7) (> 7) (> 7) (> 7) (> 7) (> 7) (> 7) (> 7) (> 7) (> 7) (> 7) (> 7) (> 7) (> 7) (> 7) (> 7) (> 7) (> 7) (> 7) (> 7) (> 7) (> 7) (> 7) (> 7) (> 7) (> 7) (> 7) (> 7) (> 7) (> 7) (> 7) (> 7) (> 7) (> 7) (> 7) (>	347 522 481 310 361 446 395 454 434 715 506 716 335 471 335 471 335 471 335 471 335 471 335 471 348 351 471 348 348 348 348 348 348 348 348 348 348	Calen Howley Ryan Zawacki Ethan Lewandowski John Cunningham Nick Tsiones Jukian Bendy Higinio Hernandez Jack Dejulius Matt Ketchen Tyler McMahon Tyler Owsianiak Nicholas Rucker Ben Rodriguez Anthony Pilny Kyle Rodriguez Corey Thomas Brady Moore Brendan Conroy Ethan Buckley Michael Crespo Gavin Burns Henry Dilger Eddie Oh Max Gilmore Kyle Barbalic Xzavier Neal Mike Clarken Manav Patel Moneeb Malik Dan Vamvaskas Ryan Feyen Connor Boudreau Jacob Karp Justin Kwiecinski Shane Figura	Amos Alonzo Stagg Lincoln-Way East Lincoln-Way East Sandburg Amos Alonzo Stagg Lincoln-Way East Bolingbrook High School Lincoln-Way East Lincoln-Way East Lincoln-Way Central HS Victor J. Andrew Thornwood Lincoln-Way East Victor J. Andrew Lincoln-Way East Victor J. Andrew Lincoln-Way East Victor J. Andrew Lincoln-Way East Stagg Amos Alonzo Stagg Amos Alonzo Stagg Lincoln-Way East Lincoln-Way	21:40.9 21:45.2 21:45.3 21:51.4 21:55.3 21:59.0 22:01.8 22:03.8 22:04.2 22:05.2 22:06.6 22:07.0 22:16.4 22:23.6 22:41.3 22:41.3 22:41.8 22:41.9 22:52.5 22:52.8 22:57.2 23:03.8 22:41.8 22:57.2 23:03.8 23:11.9 23:33.8 23:11.9 23:33.8 23:41.8 24:03.5 24:03.5 24:03.5 24:03.5 24:03.5	7:13/M 7:15/M 7:15/M 7:15/M 7:18/M 7:20/M 7:20/M 7:20/M 7:21/M 7:21/M 7:21/M 7:22/M 7:22/M 7:22/M 7:22/M 7:22/M 7:22/M 7:22/M 7:32/M 7:32/M 7:34/M 7:34/M 7:34/M 7:34/M 7:34/M 7:37/M 7:37/M 7:37/M 7:37/M 7:37/M 7:31/M 7:41/M 7:41/M 7:41/M 7:56/M 8:00/M 8:01/M 8:01/M 8:01/M 8:06/M 8:07/M
102 103 104 105 106 107 108 109 110 111 112 113 114 115 116 117 118 119 120 121 122 123 124 125 126 127 128 129 130 131 132 133 134 135 136 137	70 (> 7) (> 7) (> 7) (> 7) (> 7) (> 7) (> 7) (> 7) (> 7) (> 7) (> 7) (> 7) (> 7) (> 7) (> 7) (> 7) (> 7) (> 7) (> 7) (> 7) (> 7) (> 7) (> 7) (> 7) (> 7) (> 7) (> 7) (> 7) (> 7) (> 7) (> 7) (> 7) (> 7) (> 7) (> 7) (> 7) (> 7) (> 7) (> 7) (> 7) (> 7) (> 7) (> 7) (> 7) (> 7) (> 7) (> 7) (> 7) (> 7) (> 7) (> 7) (> 7) (> 7) (> 7) (> 7) (> 7) (> 7) (> 7) (> 7) (> 7) (> 7) (> 7) (> 7) (> 7) (> 7) (> 7) (> 7) (> 7) (> 7) (> 7) (> 7) (> 7) (> 7) (> 7) (> 7) (> 7) (> 7) (> 7) (> 7) (> 7) (> 7) (> 7) (> 7) (> 7) (> 7) (> 7) (> 7) (> 7) (> 7) (> 7) (> 7) (> 7) (> 7) (> 7) (> 7) (> 7) (> 7) (> 7) (> 7) (> 7) (> 7) (> 7) (> 7) (> 7) (> 7) (> 7) (> 7) (> 7) (> 7) (> 7) (> 7) (> 7) (> 7) (> 7) (> 7) (> 7) (> 7) (> 7) (> 7) (> 7) (> 7) (> 7) (> 7) (> 7) (> 7) (> 7) (> 7) (> 7) (> 7) (> 7) (> 7) (> 7) (> 7) (> 7) (> 7) (> 7) (> 7) (> 7) (> 7) (> 7) (> 7) (> 7) (> 7) (> 7) (> 7) (> 7) (> 7) (> 7) (> 7) (> 7) (> 7) (> 7) (> 7) (> 7) (> 7) (> 7) (> 7) (> 7) (> 7) (> 7) (> 7) (> 7) (> 7) (> 7) (> 7) (> 7) (> 7) (> 7) (> 7) (> 7) (> 7) (> 7) (> 7) (> 7) (> 7) (> 7) (> 7) (> 7) (> 7) (> 7) (> 7) (> 7) (> 7) (> 7) (> 7) (> 7) (> 7) (> 7) (> 7) (> 7) (> 7) (> 7) (> 7) (> 7) (> 7) (> 7) (> 7) (> 7) (> 7) (> 7) (> 7) (> 7) (> 7) (> 7) (> 7) (> 7) (> 7) (> 7) (> 7) (> 7) (> 7) (> 7) (> 7) (> 7) (> 7) (> 7) (> 7) (> 7) (> 7) (> 7) (> 7) (> 7) (> 7) (> 7) (> 7) (> 7) (> 7) (> 7) (> 7) (> 7) (> 7) (> 7) (> 7) (> 7) (> 7) (> 7) (> 7) (> 7) (> 7) (> 7) (> 7) (> 7) (> 7) (> 7) (> 7) (> 7) (> 7) (> 7) (> 7) (> 7) (> 7) (> 7) (> 7) (> 7) (> 7) (> 7) (> 7) (> 7) (> 7) (> 7) (> 7) (> 7) (> 7) (> 7) (> 7) (> 7) (> 7) (> 7) (> 7) (> 7) (> 7) (> 7) (> 7) (> 7) (> 7) (> 7) (> 7) (> 7) (> 7) (> 7) (> 7) (> 7) (> 7) (> 7) (> 7) (> 7) (> 7) (> 7) (> 7) (> 7) (> 7) (> 7) (> 7) (> 7) (> 7) (> 7) (> 7) (> 7) (> 7) (> 7) (> 7) (> 7) (> 7) (> 7) (> 7) (> 7) (> 7) (> 7) (> 7) (> 7) (> 7) (> 7) (> 7) (> 7) (> 7) (> 7) (> 7) (> 7) (> 7) (> 7) (> 7) (> 7) (> 7) (> 7) (> 7) (> 7) (> 7) (> 7) (> 7) (> 7) (> 7) (> 7) (> 7) (> 7) (> 7) (> 7) (> 7) (> 7) (> 7) (> 7) (>	347 522 481 310 346 345 454 434 715 506 711 335 471 335 471 335 471 335 471 335 471 335 471 335 471 335 471 335 471 335 471 335 471 345 471 471 471 471 471 471 471 471 471 471	Calen Howley Ryan Zawacki Ethan Lewandowski John Cunningham Nick Tsiones Jukian Bendy Higinio Hernandez Jack Dejulius Matt Ketchen Tyler McMahon Tyler Owsianiak Nicholas Rucker Ben Rodriguez Anthony Pilny Kyle Rodriguez Corey Thomas Brady Moore Brendan Conroy Ethan Buckley Michael Crespo Gavin Burns Henry Dilger Eddie Oh Max Gilmore Kyle Barbalic Xzavier Neal Mike Clarken Manav Patel Moneeb Malik Dan Vamvaskas Ryan Feyen Connor Boudreau Jacob Karp Justin Kwiecinski Shane Figura Ben Evanoff	Amos Alonzo Stagg Lincoln-Way East Lincoln-Way East Sandburg Amos Alonzo Stagg Lincoln-Way East Bolingbrook High School Lincoln-Way East Lincoln-Way East Lincoln-Way Central HS Victor J. Andrew Thornwood Lincoln-Way East Victor J. Andrew Lincoln-Way East Victor J. Andrew Lincoln-Way East Thornridge Victor J. Andrew Amos Alonzo Stagg Rolingbrook High School Sandburg Lincoln-Way East Amos Alonzo Stagg Lincoln-Way East Amos Alonzo Stagg Lincoln-Way East Amos Alonzo Stagg Lincoln-Way East Amos Alonzo Stagg Lincoln-Way East Amos Alonzo Stagg Lincoln-Way East Lincoln	21:40.9 21:45.2 21:45.3 21:55.3 21:59.0 21:59.6 22:01.8 22:04.2 22:05.2 22:06.6 22:27.7 22:16.4 22:23.6 22:27.7 22:41.8 22:41.8 22:41.8 22:41.9 22:47.5 22:52.5 22:52.8 22:57.2 23:02.2 23:03.8 23:11.9 23:33.8 23:48.9 23:59.2 24:04.7 24:18.2 24:22.2 24:22.2	7:13/M 7:15/M 7:15/M 7:15/M 7:15/M 7:17/M 7:18/M 7:20/M 7:20/M 7:20/M 7:21/M 7:21/M 7:21/M 7:22/M 7:22/M 7:22/M 7:22/M 7:22/M 7:22/M 7:22/M 7:32/M 7:34/M 7:34/M 7:34/M 7:34/M 7:34/M 7:34/M 7:34/M 7:37/M 7:37/M 7:37/M 7:37/M 7:37/M 7:41/M 7:41/M 7:51/M 7:56/M 8:00/M 8:01/M 8:01/M 8:01/M 8:09/M 8:09/M 8:09/M 8:10/M
102 103 104 105 106 107 108 109 110 111 112 113 114 115 116 117 118 119 120 121 122 123 124 125 126 127 128 129 130 131 131 131 131 131 131 131 131 131	70 (> 7) (> 7) (> 7) (> 7) (> 7) (> 7) (> 7) (> 7) (> 7) (> 7) (> 7) (> 7) (> 7) (> 7) (> 7) (> 7) (> 7) (> 7) (> 7) (> 7) (> 7) (> 7) (> 7) (> 7) (> 7) (> 7) (> 7) (> 7) (> 7) (> 7) (> 7) (> 7) (> 7) (> 7) (> 7) (> 7) (> 7) (> 7) (> 7) (> 7) (> 7) (> 7) (> 7) (> 7) (> 7) (> 7) (> 7) (> 7) (> 7) (> 7) (> 7) (> 7) (> 7) (> 7) (> 7) (> 7) (> 7) (> 7) (> 7) (> 7) (> 7) (> 7) (> 7) (> 7) (> 7) (> 7) (> 7) (> 7) (> 7) (> 7) (> 7) (> 7) (> 7) (> 7) (> 7) (> 7) (> 7) (> 7) (> 7) (> 7) (> 7) (> 7) (> 7) (> 7) (> 7) (> 7) (> 7) (> 7) (> 7) (> 7) (> 7) (> 7) (> 7) (> 7) (> 7) (> 7) (> 7) (> 7) (> 7) (> 7) (> 7) (> 7) (> 7) (> 7) (> 7) (> 7) (> 7) (> 7) (> 7) (> 7) (> 7) (> 7) (> 7) (> 7) (> 7) (> 7) (> 7) (> 7) (> 7) (> 7) (> 7) (> 7) (> 7) (> 7) (> 7) (> 7) (> 7) (> 7) (> 7) (> 7) (> 7) (> 7) (> 7) (> 7) (> 7) (> 7) (> 7) (> 7) (> 7) (> 7) (> 7) (> 7) (> 7) (> 7) (> 7) (> 7) (> 7) (> 7) (> 7) (> 7) (> 7) (> 7) (> 7) (> 7) (> 7) (> 7) (> 7) (> 7) (> 7) (> 7) (> 7) (> 7) (> 7) (> 7) (> 7) (> 7) (> 7) (> 7) (> 7) (> 7) (> 7) (> 7) (> 7) (> 7) (> 7) (> 7) (> 7) (> 7) (> 7) (> 7) (> 7) (> 7) (> 7) (> 7) (> 7) (> 7) (> 7) (> 7) (> 7) (> 7) (> 7) (> 7) (> 7) (> 7) (> 7) (> 7) (> 7) (> 7) (> 7) (> 7) (> 7) (> 7) (> 7) (> 7) (> 7) (> 7) (> 7) (> 7) (> 7) (> 7) (> 7) (> 7) (> 7) (> 7) (> 7) (> 7) (> 7) (> 7) (> 7) (> 7) (> 7) (> 7) (> 7) (> 7) (> 7) (> 7) (> 7) (> 7) (> 7) (> 7) (> 7) (> 7) (> 7) (> 7) (> 7) (> 7) (> 7) (> 7) (> 7) (> 7) (> 7) (> 7) (> 7) (> 7) (> 7) (> 7) (> 7) (> 7) (> 7) (> 7) (> 7) (> 7) (> 7) (> 7) (> 7) (> 7) (> 7) (> 7) (> 7) (> 7) (> 7) (> 7) (> 7) (> 7) (> 7) (> 7) (> 7) (> 7) (> 7) (> 7) (> 7) (> 7) (> 7) (> 7) (> 7) (> 7) (> 7) (> 7) (> 7) (> 7) (> 7) (> 7) (> 7) (> 7) (> 7) (> 7) (> 7) (> 7) (> 7) (> 7) (> 7) (> 7) (> 7) (> 7) (> 7) (> 7) (> 7) (> 7) (> 7) (> 7) (> 7) (> 7) (> 7) (> 7) (> 7) (> 7) (> 7) (> 7) (> 7) (> 7) (> 7) (> 7) (> 7) (> 7) (> 7) (> 7) (> 7) (> 7) (> 7) (> 7) (> 7) (> 7) (> 7) (> 7) (> 7) (> 7) (> 7) (> 7) (> 7) (> 7) (> 7) (> 7) (> 7) (> 7) (> 7) (> 7) (> 7) (> 7) (> 7) (> 7) (>	347 522 4810 361 446 395 457 680 716 7507 661 3335 4715 335 4713 335 4713 4713 4713 4713 4713 4713 4713 4713	Calen Howley Ryan Zawacki Ethan Lewandowski John Cunningham Nick Tsiones Jukian Bendy Higinio Hernandez Jack Dejulius Matt Ketchen Tyler McMahon Tyler Owsianiak Nicholas Rucker Ben Rodriguez Anthony Pilny Kyle Rodriguez Corey Thomas Brady Moore Brendan Conroy Ethan Buckley Michael Crespo Gavin Burns Henry Dilger Eddie Oh Max Gilmore Kyle Barbalic Xzavier Neal Mike Clarken Manav Patel Moneeb Malik Dan Vamvaskas Ryan Feyen Connor Boudreau Jacob Karp Justin Kwiecinski Shane Figura Ben Evanoff Armando Ramirez Treyvaughn Heard Dylan Williams	Amos Alonzo Stagg Lincoln-Way East Lincoln-Way East Sandburg Amos Alonzo Stagg Lincoln-Way East Bolingbrook High School Lincoln-Way East Lincoln-Way East Lincoln-Way East Lincoln-Way East Lincoln-Way East Lincoln-Way East Victor J. Andrew Thornwood Lincoln-Way East Victor J. Andrew Lincoln-Way East Victor J. Andrew Lincoln-Way East Thornridge Victor J. Andrew Amos Alonzo Stagg Bolingbrook High School Sandburg Lincoln-Way East Amos Alonzo Stagg Lincoln-Way East Amos Alonzo Stagg Thornridge Lincoln-Way East Amos Alonzo Stagg Lincoln-Way East	21:40.9 21:45.2 21:45.3 21:55.3 21:59.0 21:59.0 22:01.8 22:03.8 22:04.2 22:05.2 22:06.6 22:16.4 22:23.6 22:27.7 22:16.4 22:241.3 22:41.8 22:41.9 22:41.9 22:57.2 22:57.2 22:57.2 22:57.2 22:57.2 22:41.8 22:41.9 22:41.9 23:33.8 23:11.9 23:33.8 23:41.9 23:33.8 23:41.9 23:43.8 23:41.9 24:22.2 24:27.9 24:28.2 24:27.9 24:28.2 24:27.9 24:28.2 24:27.9 24:28.2 24:27.5 24:41.2	7:13/M 7:15/M 7:15/M 7:15/M 7:15/M 7:18/M 7:20/M 7:20/M 7:20/M 7:21/M 7:21/M 7:21/M 7:22/M 7:22/M 7:22/M 7:22/M 7:22/M 7:22/M 7:32/M 7:34/M 7:34/M 7:34/M 7:34/M 7:34/M 7:34/M 7:37/M 8:09/M 8:00/M 8:00/M 8:09/M 8:09/M 8:09/M 8:10/M 8:12/M 8:14/M
102 103 104 105 106 107 108 109 110 111 112 113 114 115 116 117 118 119 120 121 122 123 124 125 126 127 128 129 130 131 132 133 134 135 136 137 138 138 139 130 131 131 132 133 134 135 136 137 137 138 138 138 138 138 138 138 138 138 138	70 (> 7) (> 7) (> 7) (> 7) (> 7) (> 7) (> 7) (> 7) (> 7) (> 7) (> 7) (> 7) (> 7) (> 7) (> 7) (> 7) (> 7) (> 7) (> 7) (> 7) (> 7) (> 7) (> 7) (> 7) (> 7) (> 7) (> 7) (> 7) (> 7) (> 7) (> 7) (> 7) (> 7) (> 7) (> 7) (> 7) (> 7) (> 7) (> 7) (> 7) (> 7) (> 7) (> 7) (> 7) (> 7) (> 7) (> 7) (> 7) (> 7) (> 7) (> 7) (> 7) (> 7) (> 7) (> 7) (> 7) (> 7) (> 7) (> 7) (> 7) (> 7) (> 7) (> 7) (> 7) (> 7) (> 7) (> 7) (> 7) (> 7) (> 7) (> 7) (> 7) (> 7) (> 7) (> 7) (> 7) (> 7) (> 7) (> 7) (> 7) (> 7) (> 7) (> 7) (> 7) (> 7) (> 7) (> 7) (> 7) (> 7) (> 7) (> 7) (> 7) (> 7) (> 7) (> 7) (> 7) (> 7) (> 7) (> 7) (> 7) (> 7) (> 7) (> 7) (> 7) (> 7) (> 7) (> 7) (> 7) (> 7) (> 7) (> 7) (> 7) (> 7) (> 7) (> 7) (> 7) (> 7) (> 7) (> 7) (> 7) (> 7) (> 7) (> 7) (> 7) (> 7) (> 7) (> 7) (> 7) (> 7) (> 7) (> 7) (> 7) (> 7) (> 7) (> 7) (> 7) (> 7) (> 7) (> 7) (> 7) (> 7) (> 7) (> 7) (> 7) (> 7) (> 7) (> 7) (> 7) (> 7) (> 7) (> 7) (> 7) (> 7) (> 7) (> 7) (> 7) (> 7) (> 7) (> 7) (> 7) (> 7) (> 7) (> 7) (> 7) (> 7) (> 7) (> 7) (> 7) (> 7) (> 7) (> 7) (> 7) (> 7) (> 7) (> 7) (> 7) (> 7) (> 7) (> 7) (> 7) (> 7) (> 7) (> 7) (> 7) (> 7) (> 7) (> 7) (> 7) (> 7) (> 7) (> 7) (> 7) (> 7) (> 7) (> 7) (> 7) (> 7) (> 7) (> 7) (> 7) (> 7) (> 7) (> 7) (> 7) (> 7) (> 7) (> 7) (> 7) (> 7) (> 7) (> 7) (> 7) (> 7) (> 7) (> 7) (> 7) (> 7) (> 7) (> 7) (> 7) (> 7) (> 7) (> 7) (> 7) (> 7) (> 7) (> 7) (> 7) (> 7) (> 7) (> 7) (> 7) (> 7) (> 7) (> 7) (> 7) (> 7) (> 7) (> 7) (> 7) (> 7) (> 7) (> 7) (> 7) (> 7) (> 7) (> 7) (> 7) (> 7) (> 7) (> 7) (> 7) (> 7) (> 7) (> 7) (> 7) (> 7) (> 7) (> 7) (> 7) (> 7) (> 7) (> 7) (> 7) (> 7) (> 7) (> 7) (> 7) (> 7) (> 7) (> 7) (> 7) (> 7) (> 7) (> 7) (> 7) (> 7) (> 7) (> 7) (> 7) (> 7) (> 7) (> 7) (> 7) (> 7) (> 7) (> 7) (> 7) (> 7) (> 7) (> 7) (> 7) (> 7) (> 7) (> 7) (> 7) (> 7) (> 7) (> 7) (> 7) (> 7) (> 7) (> 7) (> 7) (> 7) (> 7) (> 7) (> 7) (> 7) (> 7) (> 7) (> 7) (> 7) (> 7) (> 7) (> 7) (> 7) (> 7) (> 7) (> 7) (> 7) (> 7) (> 7) (> 7) (> 7) (> 7) (> 7) (> 7) (> 7) (> 7) (> 7) (> 7) (> 7) (> 7) (> 7) (> 7) (> 7) (> 7) (> 7) (> 7) (>	347 522 4810 3611 4466 3954 4715 6681 3355 7138 3351 6452 4353 4354 3487 3487 3487 3487 3487 3487 3487 348	Calen Howley Ryan Zawacki Ethan Lewandowski John Cunningham Nick Tsiones Jukian Bendy Higinio Hernandez Jack Dejulius Matt Ketchen Tyler McMahon Tyler Owsianiak Nicholas Rucker Ben Rodriguez Anthony Pilny Kyle Rodriguez Corey Thomas Brady Moore Brendan Conroy Ethan Buckley Michael Crespo Gavin Burns Henry Dilger Eddie Oh Max Gilmore Kyle Barbalic Xzavier Neal Mike Clarken Manav Patel Moneeb Malik Dan Vamvaskas Ryan Feyen Connor Boudreau Jacob Karp Justin Kwiecinski Shane Figura Ben Evanoff Armando Ramirez Treyvaughn Heard Dylan Williams Sam Roh	Amos Alonzo Stagg Lincoln-Way East Lincoln-Way East Sandburg Amos Alonzo Stagg Lincoln-Way East Bolingbrook High School Lincoln-Way East Lincoln-Way East Lincoln-Way Central HS Victor J. Andrew Thornwood Lincoln-Way East Victor J. Andrew Lincoln-Way East Victor J. Andrew Lincoln-Way East Thornridge Victor J. Andrew Amos Alonzo Stagg Bolingbrook High School Sandburg Lincoln-Way East Amos Alonzo Stagg Lincoln-Way East Amos Alonzo Stagg Lincoln-Way East Lincoln-Way East Amos Alonzo Stagg Lincoln-Way East Amos Alonzo Stagg Lincoln-Way East Lincoln-Way East Amos Alonzo Stagg Lincoln-Way East	21:40.9 21:45.2 21:45.3 21:55.3 21:59.0 21:59.0 21:59.0 22:01.8 22:03.8 22:04.2 22:05.2 22:06.6 22:27.7 22:16.4 22:23.6 22:216.4 22:27.7 22:36.6 22:41.3 22:41.8 22:41.9 22:45.5 22:57.2 23:02.2 23:03.8 22:41.9 22:47.5 22:47.5 22:59.8 22:47.5 22:47.5 22:47.5 22:47.5 22:47.5 22:47.5 22:47.5 22:47.5 22:47.5 22:47.5 22:47.5 22:47.5 22:47.5 22:47.5 22:47.5 22:47.5 22:47.5 22:47.5 22:47.5 22:47.5 22:47.5 22:47.5 22:47.5 22:47.5 22:47.5 22:47.5 22:47.5 22:47.5 22:47.5 22:47.5 22:47.5 22:47.5 22:47.5 22:47.5 22:47.5 22:47.5 22:47.5 22:47.5 22:47.5 22:47.5 22:47.5 22:47.5 22:47.5 22:47.5 22:47.5 22:47.5 22:47.5 22:47.5 22:47.5 22:47.5 22:47.5 22:47.5 22:47.5 22:47.5 22:47.5 22:47.5 22:47.5 22:47.5 22:47.5 22:47.5 22:47.5 22:47.5 22:47.5 22:47.5 22:47.5 22:47.5 22:47.5 22:47.5 22:47.5 22:47.5 22:47.5 22:47.5 22:47.5 22:47.5 22:47.5 22:47.5 22:47.5 22:47.5 22:47.5 22:47.5 22:47.5 22:47.5 22:47.5 22:47.5 22:47.5 22:47.5 22:47.5 22:47.5 22:47.5 22:47.5 22:47.5 22:47.5 22:47.5 22:47.5 22:47.5 22:47.5 22:47.5 22:47.5 22:47.5 22:47.5 22:47.5 22:47.5 22:47.5 22:47.5 22:47.5 22:47.5 22:47.5 22:47.5 22:47.5 22:47.5 22:47.5 22:47.5 22:47.5 22:47.5 22:47.5 22:47.5 22:47.5 22:47.5 22:47.5 22:47.5 22:47.5 22:47.5 22:47.5 22:47.5 22:47.5 22:47.5 22:47.5 22:47.5 22:47.5 22:47.5 22:47.5 22:47.5 22:47.5 22:47.5 22:47.5 22:47.5 22:47.5 22:47.5 22:47.5 22:47.5 22:47.5 22:47.5 22:47.5 22:47.5 22:47.5 22:47.5 22:47.5 22:47.5 22:47.5 22:47.5 22:47.5 22:47.5 22:47.5 22:47.5 22:47.5 22:47.5 22:47.5 22:47.5 22:47.5 22:47.5 22:47.5 22:47.5 22:47.5 22:47.5 22:47.5 22:47.5 22:47.5 22:47.5 22:47.5 22:47.5 23:47.5 24:47.5 24:47.5 24:47.5 24:47.5 25:47.5 26:47.5 27:47.5 27:47.5 27:47.5 27:47.5 27:47.5 27:47.5 27:47.5 27:47.5 27:47.5 27:47.5 27:47.5 27:47.5 27:47.5 27:47.5 27:47.5 27:47.5 27:47.5 27:47.5 27:47.5 27:47.5 27:47.5 27	7:13/M 7:15/M 7:15/M 7:15/M 7:15/M 7:17/M 7:18/M 7:20/M 7:20/M 7:20/M 7:21/M 7:21/M 7:21/M 7:22/M 7:22/M 7:22/M 7:22/M 7:22/M 7:22/M 7:28/M 7:28/M 7:28/M 7:34/M 7:34/M 7:34/M 7:34/M 7:34/M 7:34/M 7:34/M 7:34/M 7:37/M 7:37/M 7:37/M 7:37/M 7:37/M 7:37/M 7:37/M 7:37/M 7:37/M 7:31/M 7:31/M 7:44/M 7:41/M 7:44/M 8:01/M 8:01/M 8:01/M 8:09/M 8:09/M 8:09/M 8:10/M 8:12/M 8:12/M 8:21/M
102 103 104 105 106 107 108 109 110 111 112 113 114 115 116 117 118 119 120 121 122 123 124 125 126 127 128 129 130 131 132 133 134 135 136 137 138 139 139 130 131 131 132 133 134 135 136 137 137 138 138 139 130 130 130 130 130 130 130 130 130 130	70 (> 7) (> 7) (> 7) (> 7) (> 7) (> 7) (> 7) (> 7) (> 7) (> 7) (> 7) (> 7) (> 7) (> 7) (> 7) (> 7) (> 7) (> 7) (> 7) (> 7) (> 7) (> 7) (> 7) (> 7) (> 7) (> 7) (> 7) (> 7) (> 7) (> 7) (> 7) (> 7) (> 7) (> 7) (> 7) (> 7) (> 7) (> 7) (> 7) (> 7) (> 7) (> 7) (> 7) (> 7) (> 7) (> 7) (> 7) (> 7) (> 7) (> 7) (> 7) (> 7) (> 7) (> 7) (> 7) (> 7) (> 7) (> 7) (> 7) (> 7) (> 7) (> 7) (> 7) (> 7) (> 7) (> 7) (> 7) (> 7) (> 7) (> 7) (> 7) (> 7) (> 7) (> 7) (> 7) (> 7) (> 7) (> 7) (> 7) (> 7) (> 7) (> 7) (> 7) (> 7) (> 7) (> 7) (> 7) (> 7) (> 7) (> 7) (> 7) (> 7) (> 7) (> 7) (> 7) (> 7) (> 7) (> 7) (> 7) (> 7) (> 7) (> 7) (> 7) (> 7) (> 7) (> 7) (> 7) (> 7) (> 7) (> 7) (> 7) (> 7) (> 7) (> 7) (> 7) (> 7) (> 7) (> 7) (> 7) (> 7) (> 7) (> 7) (> 7) (> 7) (> 7) (> 7) (> 7) (> 7) (> 7) (> 7) (> 7) (> 7) (> 7) (> 7) (> 7) (> 7) (> 7) (> 7) (> 7) (> 7) (> 7) (> 7) (> 7) (> 7) (> 7) (> 7) (> 7) (> 7) (> 7) (> 7) (> 7) (> 7) (> 7) (> 7) (> 7) (> 7) (> 7) (> 7) (> 7) (> 7) (> 7) (> 7) (> 7) (> 7) (> 7) (> 7) (> 7) (> 7) (> 7) (> 7) (> 7) (> 7) (> 7) (> 7) (> 7) (> 7) (> 7) (> 7) (> 7) (> 7) (> 7) (> 7) (> 7) (> 7) (> 7) (> 7) (> 7) (> 7) (> 7) (> 7) (> 7) (> 7) (> 7) (> 7) (> 7) (> 7) (> 7) (> 7) (> 7) (> 7) (> 7) (> 7) (> 7) (> 7) (> 7) (> 7) (> 7) (> 7) (> 7) (> 7) (> 7) (> 7) (> 7) (> 7) (> 7) (> 7) (> 7) (> 7) (> 7) (> 7) (> 7) (> 7) (> 7) (> 7) (> 7) (> 7) (> 7) (> 7) (> 7) (> 7) (> 7) (> 7) (> 7) (> 7) (> 7) (> 7) (> 7) (> 7) (> 7) (> 7) (> 7) (> 7) (> 7) (> 7) (> 7) (> 7) (> 7) (> 7) (> 7) (> 7) (> 7) (> 7) (> 7) (> 7) (> 7) (> 7) (> 7) (> 7) (> 7) (> 7) (> 7) (> 7) (> 7) (> 7) (> 7) (> 7) (> 7) (> 7) (> 7) (> 7) (> 7) (> 7) (> 7) (> 7) (> 7) (> 7) (> 7) (> 7) (> 7) (> 7) (> 7) (> 7) (> 7) (> 7) (> 7) (> 7) (> 7) (> 7) (> 7) (> 7) (> 7) (> 7) (> 7) (> 7) (> 7) (> 7) (> 7) (> 7) (> 7) (> 7) (> 7) (> 7) (> 7) (> 7) (> 7) (> 7) (> 7) (> 7) (> 7) (> 7) (> 7) (> 7) (> 7) (> 7) (> 7) (> 7) (> 7) (> 7) (> 7) (> 7) (> 7) (> 7) (> 7) (> 7) (> 7) (> 7) (> 7) (> 7) (> 7) (> 7) (> 7) (> 7) (> 7) (> 7) (> 7) (> 7) (> 7) (> 7) (> 7) (> 7) (>	347 522 4810 3611 3466 3454 4345 5506 7138 3351 6452 4353 4354 3465 3465 3465 3465 3465 3465	Calen Howley Ryan Zawacki Ethan Lewandowski John Cunningham Nick Tsiones Jukian Bendy Higinio Hernandez Jack Dejulius Matt Ketchen Tyler McMahon Tyler Owsianiak Nicholas Rucker Ben Rodriguez Anthony Pilny Kyle Rodriguez Corey Thomas Brady Moore Brendan Conroy Ethan Buckley Michael Crespo Gavin Burns Henry Dilger Eddie Oh Max Gilmore Kyle Barbalic Xzavier Neal Mike Clarken Manav Patel Moneeb Malik Dan Vamvaskas Ryan Feyen Connor Boudreau Jacob Karp Justin Kwiecinski Shane Figura Ben Evanoff Armando Ramirez Treyvaughn Heard Dylan Williams Sam Roh Matt Makowski	Amos Alonzo Stagg Lincoln-Way East Lincoln-Way East Sandburg Amos Alonzo Stagg Lincoln-Way East Bolingbrook High School Lincoln-Way East Lincoln-Way East Lincoln-Way Central HS Victor J. Andrew Thornwood Lincoln-Way East Victor J. Andrew Lincoln-Way East Victor J. Andrew Amos Alonzo Stagg Amos Alonzo Stagg Bolingbrook High School Sandburg Lincoln-Way East Amos Alonzo Stagg Lincoln-Way East Lincoln-Way East Amos Alonzo Stagg Lincoln-Way East Amos Alonzo Stagg Lincoln-Way East Lincoln-Way East Amos Alonzo Stagg Lincoln-Way East Amos Alonzo Stagg Lincoln-Way East Amos Alonzo Stagg Lincoln-Way East Lincoln-Way E	21:40.9 21:45.2 21:45.3 21:55.3 21:59.0 21:59.6 22:01.8 22:04.2 22:06.6 22:06.6 22:27.7 22:36.6 22:27.7 22:36.6 22:41.3 22:41.8 22:41.9 22:41.9 22:41.9 22:41.9 22:47.5 22:52.5 22:52.8 22:57.2 23:02.2 23:03.8 24:41.9 24:23.6	7:13/M 7:15/M 7:15/M 7:15/M 7:15/M 7:18/M 7:20/M 7:20/M 7:20/M 7:21/M 7:21/M 7:21/M 7:22/M 7:22/M 7:22/M 7:22/M 7:22/M 7:22/M 7:28/M 7:28/M 7:34/M 7:34/M 7:34/M 7:34/M 7:34/M 7:34/M 7:37/M 7:39/M 8:01/M 8:01/M 8:01/M 8:01/M 8:01/M 8:01/M 8:09/M 8:09/M 8:10/M 8:12/M 8:12/M 8:22/M
102 103 104 105 106 107 108 109 110 111 112 113 114 115 116 117 118 120 121 122 123 124 125 126 127 128 129 130 131 132 133 134 135 137 138 139 130 131 131 132 133 134 135 136 137 137 138 139 139 130 130 130 130 130 130 130 130 130 130	70 (> 7) (> 7) (> 7) (> 7) (> 7) (> 7) (> 7) (> 7) (> 7) (> 7) (> 7) (> 7) (> 7) (> 7) (> 7) (> 7) (> 7) (> 7) (> 7) (> 7) (> 7) (> 7) (> 7) (> 7) (> 7) (> 7) (> 7) (> 7) (> 7) (> 7) (> 7) (> 7) (> 7) (> 7) (> 7) (> 7) (> 7) (> 7) (> 7) (> 7) (> 7) (> 7) (> 7) (> 7) (> 7) (> 7) (> 7) (> 7) (> 7) (> 7) (> 7) (> 7) (> 7) (> 7) (> 7) (> 7) (> 7) (> 7) (> 7) (> 7) (> 7) (> 7) (> 7) (> 7) (> 7) (> 7) (> 7) (> 7) (> 7) (> 7) (> 7) (> 7) (> 7) (> 7) (> 7) (> 7) (> 7) (> 7) (> 7) (> 7) (> 7) (> 7) (> 7) (> 7) (> 7) (> 7) (> 7) (> 7) (> 7) (> 7) (> 7) (> 7) (> 7) (> 7) (> 7) (> 7) (> 7) (> 7) (> 7) (> 7) (> 7) (> 7) (> 7) (> 7) (> 7) (> 7) (> 7) (> 7) (> 7) (> 7) (> 7) (> 7) (> 7) (> 7) (> 7) (> 7) (> 7) (> 7) (> 7) (> 7) (> 7) (> 7) (> 7) (> 7) (> 7) (> 7) (> 7) (> 7) (> 7) (> 7) (> 7) (> 7) (> 7) (> 7) (> 7) (> 7) (> 7) (> 7) (> 7) (> 7) (> 7) (> 7) (> 7) (> 7) (> 7) (> 7) (> 7) (> 7) (> 7) (> 7) (> 7) (> 7) (> 7) (> 7) (> 7) (> 7) (> 7) (> 7) (> 7) (> 7) (> 7) (> 7) (> 7) (> 7) (> 7) (> 7) (> 7) (> 7) (> 7) (> 7) (> 7) (> 7) (> 7) (> 7) (> 7) (> 7) (> 7) (> 7) (> 7) (> 7) (> 7) (> 7) (> 7) (> 7) (> 7) (> 7) (> 7) (> 7) (> 7) (> 7) (> 7) (> 7) (> 7) (> 7) (> 7) (> 7) (> 7) (> 7) (> 7) (> 7) (> 7) (> 7) (> 7) (> 7) (> 7) (> 7) (> 7) (> 7) (> 7) (> 7) (> 7) (> 7) (> 7) (> 7) (> 7) (> 7) (> 7) (> 7) (> 7) (> 7) (> 7) (> 7) (> 7) (> 7) (> 7) (> 7) (> 7) (> 7) (> 7) (> 7) (> 7) (> 7) (> 7) (> 7) (> 7) (> 7) (> 7) (> 7) (> 7) (> 7) (> 7) (> 7) (> 7) (> 7) (> 7) (> 7) (> 7) (> 7) (> 7) (> 7) (> 7) (> 7) (> 7) (> 7) (> 7) (> 7) (> 7) (> 7) (> 7) (> 7) (> 7) (> 7) (> 7) (> 7) (> 7) (> 7) (> 7) (> 7) (> 7) (> 7) (> 7) (> 7) (> 7) (> 7) (> 7) (> 7) (> 7) (> 7) (> 7) (> 7) (> 7) (> 7) (> 7) (> 7) (> 7) (> 7) (> 7) (> 7) (> 7) (> 7) (> 7) (> 7) (> 7) (> 7) (> 7) (> 7) (> 7) (> 7) (> 7) (> 7) (> 7) (> 7) (> 7) (> 7) (> 7) (> 7) (> 7) (> 7) (> 7) (> 7) (> 7) (> 7) (> 7) (> 7) (> 7) (> 7) (> 7) (> 7) (> 7) (> 7) (> 7) (> 7) (> 7) (> 7) (> 7) (> 7) (> 7) (> 7) (> 7) (> 7) (> 7) (> 7) (> 7) (> 7) (> 7) (> 7) (> 7) (> 7) (> 7) (> 7) (>	347 522 481 310 346 345 451 451 506 451 335 451 335 451 335 451 335 451 345 451 365 451 365 451 365 451 365 451 451 451 451 451 451 451 451 451 45	Calen Howley Ryan Zawacki Ethan Lewandowski John Cunningham Nick Tsiones Jukian Bendy Higinio Hernandez Jack Dejulius Matt Ketchen Tyler McMahon Tyler Owsianiak Nicholas Rucker Ben Rodriguez Anthony Pilny Kyle Rodriguez Corey Thomas Brady Moore Brendan Conroy Ethan Buckley Michael Crespo Gavin Burns Henry Dilger Eddie Oh Max Gilmore Kyle Barbalic Xzavier Neal Mike Clarken Manav Patel Moneeb Malik Dan Vamvaskas Ryan Feyen Connor Boudreau Jacob Karp Justin Kwiecinski Shane Figura Ben Evanoff Armando Ramirez Treyvaughn Heard Dylan Williams Sam Roh Matt Makowski Matt Logan	Amos Alonzo Stagg Lincoln-Way East Lincoln-Way East Sandburg Amos Alonzo Stagg Lincoln-Way East Bolingbrook High School Lincoln-Way East Lincoln-Way East Lincoln-Way East Lincoln-Way Central HS Victor J. Andrew Thornwood Lincoln-Way East Victor J. Andrew Lincoln-Way East Victor J. Andrew Lincoln-Way East Thornridge Victor J. Andrew Amos Alonzo Stagg Amos Alonzo Stagg Bolingbrook High School Sandburg Lincoln-Way East Amos Alonzo Stagg Lincoln-Way East Amos Alonzo Stagg Lincoln-Way East Amos Alonzo Stagg Lincoln-Way East Lincoln-Way East Lincoln-Way East Amos Alonzo Stagg Lincoln-Way East Lincoln-Way East Amos Alonzo Stagg Lincoln-Way East	21:40.9 21:45.2 21:45.3 21:55.3 21:59.0 21:59.6 22:01.8 22:04.2 22:05.2 22:06.6 22:27.7 22:36.6 22:27.7 22:36.3 22:41.8 22:41.9 22:41.9 22:41.9 22:41.9 22:41.9 22:41.9 22:41.9 22:41.9 22:41.9 22:41.9 22:41.9 22:41.9 22:41.9 22:41.9 22:41.9 22:41.9 22:41.9 22:41.9 22:41.9 22:41.9 22:41.9 22:41.9 22:41.9 22:41.9 22:41.9 22:41.9 22:41.9 22:41.9 22:41.9 22:41.9 22:41.9 22:41.9 22:41.9 22:41.9 22:41.9 22:41.9 22:41.9 22:41.9 22:41.9 22:41.9 22:41.9 22:41.9 23:03.8 23:13.8 23:13.8 23:41.9 23:59.2 24:28.2 24:29.1 24:28.2 24:29.1 24:37.5 24:41.2 25:03.0 25:06.7 25:15.5	7:13/M 7:15/M 7:15/M 7:15/M 7:15/M 7:15/M 7:15/M 7:20/M 7:20/M 7:20/M 7:21/M 7:21/M 7:21/M 7:22/M 7:22/M 7:22/M 7:22/M 7:22/M 7:22/M 7:22/M 7:28/M 7:28/M 7:34/M 7:35/M 7:39/M 7:39/M 7:39/M 7:31/M 7:39/M 7:31/M 8:01/M
102 103 104 105 106 107 108 109 110 111 112 113 114 115 116 117 118 119 120 121 122 123 124 125 126 127 128 129 130 131 132 133 134 135 136 137 138 139 139 130 131 131 132 133 134 135 136 137 137 138 138 139 130 130 130 130 130 130 130 130 130 130	70 (> 7) (> 7) (> 7) (> 7) (> 7) (> 7) (> 7) (> 7) (> 7) (> 7) (> 7) (> 7) (> 7) (> 7) (> 7) (> 7) (> 7) (> 7) (> 7) (> 7) (> 7) (> 7) (> 7) (> 7) (> 7) (> 7) (> 7) (> 7) (> 7) (> 7) (> 7) (> 7) (> 7) (> 7) (> 7) (> 7) (> 7) (> 7) (> 7) (> 7) (> 7) (> 7) (> 7) (> 7) (> 7) (> 7) (> 7) (> 7) (> 7) (> 7) (> 7) (> 7) (> 7) (> 7) (> 7) (> 7) (> 7) (> 7) (> 7) (> 7) (> 7) (> 7) (> 7) (> 7) (> 7) (> 7) (> 7) (> 7) (> 7) (> 7) (> 7) (> 7) (> 7) (> 7) (> 7) (> 7) (> 7) (> 7) (> 7) (> 7) (> 7) (> 7) (> 7) (> 7) (> 7) (> 7) (> 7) (> 7) (> 7) (> 7) (> 7) (> 7) (> 7) (> 7) (> 7) (> 7) (> 7) (> 7) (> 7) (> 7) (> 7) (> 7) (> 7) (> 7) (> 7) (> 7) (> 7) (> 7) (> 7) (> 7) (> 7) (> 7) (> 7) (> 7) (> 7) (> 7) (> 7) (> 7) (> 7) (> 7) (> 7) (> 7) (> 7) (> 7) (> 7) (> 7) (> 7) (> 7) (> 7) (> 7) (> 7) (> 7) (> 7) (> 7) (> 7) (> 7) (> 7) (> 7) (> 7) (> 7) (> 7) (> 7) (> 7) (> 7) (> 7) (> 7) (> 7) (> 7) (> 7) (> 7) (> 7) (> 7) (> 7) (> 7) (> 7) (> 7) (> 7) (> 7) (> 7) (> 7) (> 7) (> 7) (> 7) (> 7) (> 7) (> 7) (> 7) (> 7) (> 7) (> 7) (> 7) (> 7) (> 7) (> 7) (> 7) (> 7) (> 7) (> 7) (> 7) (> 7) (> 7) (> 7) (> 7) (> 7) (> 7) (> 7) (> 7) (> 7) (> 7) (> 7) (> 7) (> 7) (> 7) (> 7) (> 7) (> 7) (> 7) (> 7) (> 7) (> 7) (> 7) (> 7) (> 7) (> 7) (> 7) (> 7) (> 7) (> 7) (> 7) (> 7) (> 7) (> 7) (> 7) (> 7) (> 7) (> 7) (> 7) (> 7) (> 7) (> 7) (> 7) (> 7) (> 7) (> 7) (> 7) (> 7) (> 7) (> 7) (> 7) (> 7) (> 7) (> 7) (> 7) (> 7) (> 7) (> 7) (> 7) (> 7) (> 7) (> 7) (> 7) (> 7) (> 7) (> 7) (> 7) (> 7) (> 7) (> 7) (> 7) (> 7) (> 7) (> 7) (> 7) (> 7) (> 7) (> 7) (> 7) (> 7) (> 7) (> 7) (> 7) (> 7) (> 7) (> 7) (> 7) (> 7) (> 7) (> 7) (> 7) (> 7) (> 7) (> 7) (> 7) (> 7) (> 7) (> 7) (> 7) (> 7) (> 7) (> 7) (> 7) (> 7) (> 7) (> 7) (> 7) (> 7) (> 7) (> 7) (> 7) (> 7) (> 7) (> 7) (> 7) (> 7) (> 7) (> 7) (> 7) (> 7) (> 7) (> 7) (> 7) (> 7) (> 7) (> 7) (> 7) (> 7) (> 7) (> 7) (> 7) (> 7) (> 7) (> 7) (> 7) (> 7) (> 7) (> 7) (> 7) (> 7) (> 7) (> 7) (> 7) (> 7) (> 7) (> 7) (> 7) (> 7) (> 7) (> 7) (> 7) (> 7) (> 7) (> 7) (> 7) (> 7) (> 7) (> 7) (> 7) (> 7) (> 7) (> 7) (>	347 522 481 310 346 345 451 451 506 451 335 451 335 451 335 451 335 451 345 451 365 451 365 451 365 451 365 451 451 451 451 451 451 451 451 451 45	Calen Howley Ryan Zawacki Ethan Lewandowski John Cunningham Nick Tsiones Jukian Bendy Higinio Hernandez Jack Dejulius Matt Ketchen Tyler McMahon Tyler Owsianiak Nicholas Rucker Ben Rodriguez Anthony Pilny Kyle Rodriguez Corey Thomas Brady Moore Brendan Conroy Ethan Buckley Michael Crespo Gavin Burns Henry Dilger Eddie Oh Max Gilmore Kyle Barbalic Xzavier Neal Mike Clarken Manav Patel Moneeb Malik Dan Vamvaskas Ryan Feyen Connor Boudreau Jacob Karp Justin Kwiecinski Shane Figura Ben Evanoff Armando Ramirez Treyvaughn Heard Dylan Williams Sam Roh Matt Makowski	Amos Alonzo Stagg Lincoln-Way East Lincoln-Way East Sandburg Amos Alonzo Stagg Lincoln-Way East Bolingbrook High School Lincoln-Way East Lincoln-Way East Lincoln-Way Central HS Victor J. Andrew Thornwood Lincoln-Way East Victor J. Andrew Lincoln-Way East Victor J. Andrew Amos Alonzo Stagg Amos Alonzo Stagg Bolingbrook High School Sandburg Lincoln-Way East Amos Alonzo Stagg Lincoln-Way East Lincoln-Way East Amos Alonzo Stagg Lincoln-Way East Amos Alonzo Stagg Lincoln-Way East Lincoln-Way East Amos Alonzo Stagg Lincoln-Way East Amos Alonzo Stagg Lincoln-Way East Amos Alonzo Stagg Lincoln-Way East Lincoln-Way E	21:40.9 21:45.2 21:45.3 21:55.3 21:59.0 21:59.6 22:01.8 22:04.2 22:06.6 22:06.6 22:27.7 22:36.6 22:27.7 22:36.6 22:41.3 22:41.8 22:41.9 22:41.9 22:41.9 22:41.9 22:47.5 22:52.5 22:52.8 22:57.2 23:02.2 23:03.8 24:41.9 24:23.6	7:13/M 7:15/M 7:15/M 7:15/M 7:15/M 7:15/M 7:15/M 7:20/M 7:20/M 7:20/M 7:21/M 7:21/M 7:21/M 7:22/M 7:22/M 7:22/M 7:22/M 7:22/M 7:22/M 7:22/M 7:28/M 7:28/M 7:34/M 7:35/M 7:39/M 7:39/M 7:39/M 7:31/M 7:39/M 7:31/M 8:01/M

. .

145	(> 7)	483	Kyle Long	Lincoln-Way East	25:37.7	8:32/M
146	(> 7)	472	Chris Hahn	Lincoln-Way East	25:37.8	8:32/M
147	(> 7)	470	Tyler Gill	Lincoln-Way East	25:48.7	8:36/M
148	(> 7)	331	Dave Albano	Amos Alonzo Stagg	26:03.8	8:41/M
149	(> 7)	710	Ethan Mikulec	Victor J. Andrew	26:18.4	8:46/M
150	(> 7)	595	Areeb Abubaker	Sandburg	26:43.2	8:54/M
151	(> 7)	493	Derek Milosovic	Lincoln-Way East	26:47.0	8:56/M
152	(> 7)	573	Noah Colon	Lockport Township	26:51.9	8:57/M
153	(> 7)	376	Logan Harrington	BBCHS	27:19.9	9:06/M
154	77	663	Tajuan Johnson	Thornridge	28:42.1	9:34/M
155	78	664	Markus Jordan	Thornridge	29:35.2	9:52/M
156	(> 7)	702	Dave Laird	Victor J. Andrew	29:50.1	9:57/M

Team Summary Report - Boys

Boys Varsity

All Runners

		Top 5			Fin	isho	rs -		
Place	Team	Places	1	<u>2</u>	3	4		<u>6*</u>	<u>7*</u>
1	Sandburg Top 5 Times: 1:21:53.7	29	3	4	5	7	10	12	13
2	Lockport Township Top 5 Times: 1:26:18.6	84	9	14	17	18	26	28	39
3	Lincoln-Way Central HS Top 5 Times: 1:26:55.8	102	2	11	23	29	37	61	67
4	Lincoln-Way East Top 5 Times: 1:28:49.0	125	8	19	31	33	34	36	41
5	Lincoln-Way West Top 5 Times: 1:29:17.1	130	6	20	22	38	44	49	62
6	BBCHS Top 5 Times: 1:31:26.9	147	16	25	27	32	47	56	65
7	Amos Alonzo Stagg Top 5 Times: 1:33:11.1	176	15	30	40	45	46	55	70
8	Bolingbrook High School Top 5 Times: 1:35:21.0	201	1	35	43	53	69	, 71	74
9	Victor J. Andrew Top 5 Times: 1:36:43.8	206	21	24	50	54	57	64	68
10	Homewood FLossmoor Top 5 Times: 1:42:22.2	277	42	51	58	60	66		
11	Thornwood Top 5 Times: 1:44:08.5	294	48	52	59	63	72		
12	Thornridge Top 5 Times: 2:08:26.5	379	73	75	76	77	78		٠
Inc.	Thornton Township	1 finishers							

Detail Team Results - Boys

Boys Varsity

All Runners

Sandburg Finish Position - 1

Team Score (places): 29 Team Score (times): 1:21:53.7 Average Time: 16:22.7

				Overall	Cum.		Cum.	Time
Place	Bib No	Name	*	Place	Place	Time	<u>Time</u>	Back
1	615	Ben Giblin		3	3	16:13.2	16:13.2	0:39.0
2	616	Will Giblin		4	7	16:13.9	32:27.1	0:39.6

3	640	Sam Rodriguez	5		12	16:19.1	48:46.3	0:44.9
4	601	Nico Calderon	7		19	16:21.4		0:47.1
5	629	Griffin Lehnhardt	10		29	16:45.9		1:11.7
6	645	Eddie Slack	12		41	16:53.9		1:19.6
7	611	Connor Devlin	13		54	17:00.4		1:26.2
8	652	Ben Walter	More Than	7	•	17:18.8	2:13:06.8	1:44.5
9	634	Alex Miller	More Than	7		17:27.4	2:30:34.3	1:53.2
10	632	Ian McGrath	More Than	7		17:54.0	2:48:28.4	2:19.8
11	609	Tj Cosler	More Than	7		18:14.4	3:06:42.9	2:40.2
12	648	Jeffrey Spaargaren	More Than	7		18:17.8	3:25:00.8	2:43.6
13	642	Matt Sak	More Than	7		18:49.6	3:43:50.4	3:15.4
14	619	Diego Hernandez	More Than	7		18:53.5	4:02:44.0	3:19.3
15	638	Sean Pittacora	More Than	7		19:11.3	4:21:55.3	3:37.0
16	631	Kyle Mathas	More Than	7		19:19.5	4:41:14.8	3:45.3
17	636	Chris Pearson	More Than	7		19:33.6	5:00:48.5	3:59.4
18	599	Carson Bruce	More Than	7		20:16.2	5:21:04.7	4:41.9
19	607	Marcelo Claure	More Than	7		20:17.2	5:41:21.9	4:43.0
20	628	Sam Lane	More Than	7		20:19.7	6:01:41.6	4:45.4
21	602	Matt Carlson	More Than	7		20:31.0	6:22:12.7	4:56.8
22	655	Ben Williams	More Than	7		20:48.6	6:43:01.4	5:14.4
23	603	Andrew Carollo	More Than	7		21:12.3	7:04:13.7	5:38.1
24	646	Jon Slack	More Than	7		21:19.2	7:25:32.9	5:44.9
25	624	Eric Kenes	More Than	7		21:27.7	7:47:00.7	5:53.5
26	610	John Cunningham	More Than	7		21:51.4	8:08:52.2	6:17.2
27	600	Gavin Burns	More Than	7		22:47.5	8:31:39.8	7:13.3
28	623	Jacob Karp	More Than	7		24:18.2	8:55:58.0	8:44.0
29	595	Areeb Abubaker	More Than	7		26:43.2	9:22:41.2	11:08.9

Lockport Township Finish Position -

Team Score (places): 84 Team Score (times): 1:26:18.6 Average Time: 17:15.7

		•	Overall	Cum.		Cum.	Time
Place	Bib No	Name	Place	Place	Time	Time	Back
1	742	Donvan Paske	9		16:37.0	16:37.0	1:02.8
2	744	Marc Schelli	14	23	17:04.7	33:41.8	1:30.5
3	580	Jacob Hinchley	17	40	17:17.8	50:59.6	1:43.6
4	594	Aidan Pajeau	18	58	17:19.1	1:08:18.7	1:44.8
5	586	Alexander Kistinger	26	84	17:59.9	1:26:18.6	2:25.6
6	561	Michael Barber	28	112	18:03.9	1:44:22.6	2:29.7
. 7	745	Josh Scholl	39	151	18:41.7	2:03:04.3	3:07.4
8	749	Michael Walkosz	More Than	7	19:13.2	2:22:17.5	3:39.0
9	560	Kaelum Alvarez	More Than	7	19:15.2	2:41:32.7	3:40.9
10	747	Jonathan Sulich	More Than	7	19:56.6	3:01:29.4	4:22.3
11	583	Thomas Jesse	More Than	7	20:06.4	3:21:35.8	4:32.2
12	746	Colin Stapleton	More Than	7	20:21.1	3:41:56.9	4:46.8
13	566	Joshua Boyd	More Than	7	21:40.4	4:03:37.3	6:06.1
14	573	Noah Colon	More Than	7	26:51.9	4:30:29.2	11:17.6

Lincoln-Way Central HS Finish Position -

Team Score (places): 102 Team Score (times): 1:26:55.8 Average Time: 17:23.1

3

			Overall	Cum.		Cum.	Time
Place	Bib No	Name	Place	Place	Time	Time	Back
1	431	Jared Kreis	2		15:36.6	15:36.6	0:02.4
2	424	Andrew Englert	~ 11	13	16:53.1	32:29.8	1:18.9
3	421	Jackson Burriss	23	36	17:43.6	50:13.4	2:09.3
4	429	Erik Johnson	29	65	18:07.2	1:08:20.7	2:32.9
5	423	Lucas Dion	37	102	18:35.1	1:26:55.8	3:00.9
6	430	Kyle Kissinger	61	163	20:52.8	1:47:48.6	5:18.5
7	426	Matthew Flais	67	230	21:24.6	2:09:13.3	5:50.4
8	428	Charlie Gillund	More Than	7	21:32.0	2:30:45.4	5:57.8
9	434	Tyler McMahon	More Than	7	22:04.2	2:52:49.7	6:30.0

Lincoln-Way East Finish Position -

Team Score (places): 125 Team Score (times): 1:28:49.0 Average Time: 17:45.8

			Overatt	cum.		Cum.	Time
Place	Bib No	Name	Place	Place	Time	Time	Back
1	468	Brett Gardner	8		. 16:23.7	16:23.7	0:49.5
2	501	Aj Pulido	19	27	17:19.5	33:43.3	1:45.3
3	475	Jake Heimlich	31	58	18:14.7	51:58.1	2:40.5
4	444	Tom Arndt	33	91	18:24.4	1:10:22.5	2:50.2
5	515	Cam Taylor	34 .	125	18:26.4	1:28:49.0	2:52.2
6	523	Ben Zinsky	36	161	18:35.0	1:47:24.0	3:00.8
7	497	Joe Pasyk	41	202	18:47.7	2:06:11.8	3:13.5
8	477	Cam Kavanaugh	More Than	7	19:23.0	2:25:34.8	3:48.7
9	469	Noah Gehl	More Than	7	19:50.8	2:45:25.6	4:16.5
10	502	Joel Ravetto	More Than	7	20:09.3	3:05:35.0	4:35.1
11	489	Ryan McEldowny	More Than	7	20:15.2	3:25:50.2	4:40.9
12	465	Luke Fitzgerald	More Than	7	20:22.7	3:46:12.9	4:48.5



BOLD RUNNERS OF THE WEEK: Ahmed Alhayek, Indy Hauter, Jonathan Slack

Reavis Invitational Saturday, Sept. 8, 2018 Mid 60s. windy, overcast, soft course

COACH'S COMMENTS:

After being forced to wait another week for our first invitational, we were ready to roll. It was a joy to see the focus and competitiveness of our group as we headed into Reavis.

Our F/S group was eager to get our invitational season started. They looked tough and together all throughout the day. They were clearly building success. This is a key performance indicator for me. We talk a lot about the process of building success. It doesn't just show up. You need to build victory. 3:00 Fridays, we start the process of small wins until we reach success Saturday morning and early afternoon. The F/S crew exemplified this really well. The seven guys were cohesive and were attentive to detail. They were feeding off of each other's positive mentality and no excuses narrative. Ahmed Alhayek came into the meet sick. He didn't mention it to me. I was detecting that something was off and asked Ahmed about it, but he didn't reveal anything. Despite is illness, Ahmed committed to the big effort right from the gun. What do I mean by "committed to the big effort"? When you establish a hard effort and fast pace, and you display a mentality that the hard effort and pace is not just a fleeting thing, you are committing to the big effort. If you aren't ready to do that, you are wasting your time and your team's time. Nothing good comes from that. After a solid opening that established himself at the front, Ahmed made a big move after the mile that separated him for the remainder of the race. What's so great bout this is that Ahmed put this effort in at the most difficult spot of the race. So here is a guy who is feeling less than 100% who decides to make the most difficult part of the race more difficult. Yes. Thank you, Ahmed. That is inspiring. That's why I get up early on a Saturday and get on a school bus and go to a cross country meet. Behind Ahmed, Tommy Sieczkowski had enabled a small gap to form after the mile. The question was, how would Tommy respond? He managed some impressive coping strategies. He forced himself to stay on the razor's edge. He fought as hard as if he was leading the race. Ahmed's gap did not change. He was as motivated as the guy in the lead. What an impressive mentality. Sean Marquardt, in his first invitational of his high school career, showed phenomenal composure we he continually chipped away at competitors and moved from 12th to 6th place. He showed a lot of emotional and physical strength. Indy Hauter was one of my favorite parts of the day as he went all in 1.5 miles into the race and took a big risk at a difficult portion of the race course. This move ignited his teammates and got them moving. I love that. We are not running together to make each other comfortable; we are running together to make sure we don't get comfortable. This is exactly what Indy did at a point in the race that would have been easy to settle. The varsity got their turn next and picked up right where the competitive F/S left off. We went straight to the front and took control and then continually competed among each other. A perfect score is the least of my excitement in this race. Our low split off of the Gibs conveys the sense of competitiveness that was going on out there. You don't produce a low split from 1 to 5 like that unless everyone is fighting. Now...we need to take that same level of confidence and relentless effort to a more challenging competitive environment. Will we show that kind of bold running in the face of 500 other runners? I sure hope so. Ismail Tineh continues to ascend and was simply devouring the hill. Rodriuez, Lehnhardt and Tineh all ran strong races—we just need to close better. We gave away a lot of time in the final 400. Ian McGrath was also a big highlight, stepping up and showing he knows how to be a competitor. Kyle Mathas had a big day as well. He looked strong and tough out there. I was also really impressed with our freshmen in this race. Oliver Durkin turned in a great performance that would have

been right with our F/S group in the sophomore level race. We had four freshmen place in the top 14 in the Open: **Durkin, Rice, Harty and Fornek**. That's phenomenal, racing against juniors and seniors. We talked Friday about seeing it through and bringing certainty to your effort in the face of stuff that tells you to back down, whether that be expectations, racing a senior when you're a freshman, the difficulty of the effort and asking yourself if you can keep pushing and more. Those freshmen showed that they weren't intimidated. This was a great first invitational and now we take our team to a big test in Peoria. This is why we do it. We aim to continually challenge ourselves and this next Saturday will be a great one. I don't want to see a "response to the challenge." I don't want response—I want us to take action, not form a response. Others will need to respond to our boldness.

Those who have a 'why' to love can bear with almost any 'how'.—Victor Frankl

TIDBITS:

- ✓ Saturday is the Peoria Notre Dame Inv. Travel time is approx. 2.5 hours. We will also be spending a little time on state meet strategy after the race, so we will not be getting back until early evening (more precise timeline is forthcoming). We can only take 50 of our 65 guys due to bus restrictions.
- ✓ Great job with the finish line—you guys were a great sight at the finish chute.

WHAT'S NEXT: Goals for Peoria: Some of the best runners in the state are there. Tear em up and send them home. **PR's for everyone**. Sub 16:30 Club for F/S and Sub 15:30 Club for juniors/seniors.

```
Sophomore Team Totals: 1. Sandburg—31 2. Brother Rice--76 3. Eisenhower--78 4. Marist--129 5. Reavis—143
```

1 Alhayek	17:16
2. Sieczkowski	17:33
6. Marquardt	18:05
10. Chaudhry	18:24
12. Molloy	18:26
13. Hauter	18:27
15. Coleman	18:36

Varsity:	1. Sandburg—15	2. Brother Rice—94	3. Reavis—120	4. Stagg—125	5. Oak
----------	----------------	--------------------	---------------	--------------	--------

Lawn—10/		
1. B Giblin	16:02	
2. W Giblin	16:02	
3. Rodriguez	16:26	
4. Tineh		16:27
5. Lehnhardt	16:35	
8. Walter	16:43	
10. Miller	17:19	

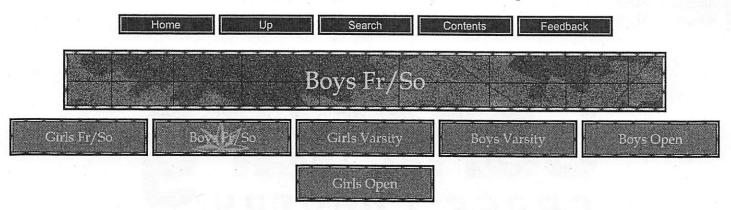
1. McGrath 17:20 24. Sak 19:51 2. Cosler 17:37 27. J Durkin 20:02 3. E Slack 17:46 30. Carlson 20:07 4. Spaargaren 17:59 31. J Slack 20:07 5. Hernandez 18:15 36. Kirby 20:27 6. Mathas 18:24 38. Williams 20:30 7. Pittacora 18:41 43. Hester 20:46 8. O Durkin 18:42 52. Kircher 21:15 9. Ch Pearson 18:42 56. Kupczyk 21:28 11. Rice 19:10 59. Small 21:31
3. E Slack 17:46 30. Carlson 20:07 4. Spaargaren 17:59 31. J Slack 20:07 5. Hernandez 18:15 36. Kirby 20:27 6. Mathas 18:24 38. Williams 20:30 7. Pittacora 18:41 43. Hester 20:46 8. O Durkin 18:42 52. Kircher 21:15 9. Ch Pearson 18:42 56. Kupczyk 21:28
4. Spaargaren 17:59 31. J Slack 20:07 5. Hernandez 18:15 36. Kirby 20:27 6. Mathas 18:24 38. Williams 20:30 7. Pittacora 18:41 43. Hester 20:46 8. O Durkin 18:42 52. Kircher 21:15 9. Ch Pearson 18:42 56. Kupczyk 21:28
5. Hernandez 18:15 36. Kirby 20:27 6. Mathas 18:24 38. Williams 20:30 7. Pittacora 18:41 43. Hester 20:46 8. O Durkin 18:42 52. Kircher 21:15 9. Ch Pearson 18:42 56. Kupczyk 21:28
6. Mathas 18:24 38. Williams 20:30 7. Pittacora 18:41 43. Hester 20:46 8. O Durkin 18:42 52. Kircher 21:15 9. Ch Pearson 18:42 56. Kupczyk 21:28
7. Pittacora 18:41 43. Hester 20:46 8. O Durkin 18:42 52. Kircher 21:15 9. Ch Pearson 18:42 56. Kupczyk 21:28
8. O Durkin 18:42 52. Kircher 21:15 9. Ch Pearson 18:42 56. Kupczyk 21:28
9. Ch Pearson 18:42 56. Kupczyk 21:28
· · · · · · · · · · · · · · · · · · ·
11. Rice 19:10 59. Small 21:31
12. Harty 19:19 62. Karp 21:37
14. Fornek 19:24 69. Skrocki 22:10
15. Cunningham 19:24 80. M Hladish 22:45
16. Claure 19:29 82, J Hladish 22:51
17. Bruce 19:29 83. Rohan 22:52
18. Tunney 19:30 84. Carroll 22:53
19. Co Pearson 19:34 94. Vales 23:10
20. Carollo 19:35 100. Bhan 23:28
23. White 19:42 112. Haenke 23:56

128. Smolenski **24:36** 130. Weiss **24:38** 139. Abubaker **24:57** 172. Weigel **32:20**

Sanchurg CROSS COUNTRY

KCEPPER KOMPUSPOR SOLUTION OF SOLUTION OF

Computerized Sports Timing & Scoring





And our Flag was still there, o'er the Land of the Free, and the Home of the Brave. God Bless America!

<u>View detail info about the meet.</u>
GPS coordinates, meet schedule, participating teams, course map, etc.

Individual Results
Final Team Standings (by points)
Final Team Standings (by time)

54th Annual Reavis Rams Invitational

September 8, 2018 Boys Fr/So 3.0 Miles

RACE RESULTS

Place

Course record is 0:17:20.5 by Xavier Morales of Solorio on Sept. 9, 2017

0vra]	l Scor	e School	Name	Time
1	1	Sandburg	Ahmad Alhayek (So)	0:17:16.5
2	2	Sandburg	Tommy Sieczkowski (So)	0:17:33.2
3	3	Brother Rice	Eddie Burke (So)	0:17:44.7
4	4	Eisenhower	Josiah Sianez (So)	0:18:02.3
5	5	Oak Lawn	Eric Reyes (So)	0:18:05.4
6	6	Sandburg	Sean Marquardt (Fr)	0:18:05.9
7	7	Eisenhower	Jonathan Jacobo (So)	0:18:15.1
8	8	Brother Rice	Mikey Corcoran (So)	0:18:17.3
9	9	Brother Rice	MAtt Quattrocchi (So)	0:18:20.8
10	10	Sandburg	Naail Chaudhry (So)	0:18:24.4
11	11	Eisenhower	Ivan Garcia (So)	0:18:25.2
12	12	Sandburg	Michael Molloy (So)	0:18:26.8
13	13	Sandburg	Indy Hauter (So)	0:18:27.6
14	14	Marist	Jonathan Rivera (So)	0:18:29.5
15	15	Sandburg	Jacob Coleman (So)	0:18:36.5

16	16	Thornton Fractional Sout	h Daniel Kooi (So)	0:18:54.0
16 17	16 17	Leo	Rich'ard Coleman (So)	0:18:56.0
18	18	Eisenhower	Elder Trujillo (So)	0:19:06.5
19	19	Brother Rice	Sean Deane (So)	0:19:07.2
20	20	Argo	Leo Esparza (Fr)	0:19:09.3
21	21	Marist	Brendan Geary (Fr)	0:19:12.1
22	22	Leo	Damen Ward (So)	0:19:12.7
23	23	Leo	Edward Harris (So)	0:19:26.0
24	24	Reavis	Brian Medina (So)	0:19:28.8
25	25	Marist	Tommy Kavanaugh (So)	0:19:35.4
26	26	Reavis	Thomas Dziwisz (So)	0:19:38.8
27	27	Reavis	Nomar Carillo (So)	0:19:44.3
28		Kennedy	Julian Mendez (So)	0:19:47.6
29	28	Richards	Jack Weiland (Fr)	0:19:48.1
30	29	Marist	Luke Malzone (Fr)	0:19:48.4
31	30	Stagg	Gabe Duda (So)	0:19:49.3
32	31	Reavis	Matt Guzman (Śo)	0:19:49.6
33	32	Homewood-Flossmoor	William Brooks (Fr)	0:19:51.0
· 34	33	Richards	Louie Leahy (Fr)	0:19:51.4
35	34	Oak Lawn	Dominic Niceforo (So)	0:19:52.1
36	35	Reavis	Ricardo Garcia (Fr)	0:19:53.0
37	36	Stagg	Luisse Iringan (So)	0:20:09.2
38	37	Brother Rice	Kyle Gallagher (So)	0:20:13.1
39		Eisenhower	Miguel Barrera (So)	0:20:13.8
40		Oak Lawn	Gavin Hampton (So)	0:20:14.6
41		Kennedy	Julio Martinez (So)	0:20:15.0
42	40	Marist	Andrew Kerlin (Fr)	0:20:22.0
43		Thornton Township	Brian Jordan (So)	0:20:27.3
44	41	Argo	Pedro Rangel (So)	0:20:29.0
45	42	Stagg	Nick Skweres (Fr)	0:20:30.6
46	43	Argo	Juan Cruz (So)	0:20:41.7
47	44	Oak Lawn	Robert Cook (So)	0:20:42.3
48	45	Thornton Fractional Sout		0:20:44.2
49	46	Richards	Josh Fernandez (So)	0:20:44.5
50	47	Stagg	Aidan Baker (Fr)	0:20:45.1
51	48	Brother Rice	Jack Finnell (Fr)	0:20:47.0
52	49	Stagg	Bart Kolosa (So)	0:20:55.9
53	50	Richards	Luke Vana (So)	0:20:59.2
54	51	Eisenhower	Eduardo Lozano (So)	0:21:05.2
55	52	Eisenhower	Alex Montalvo (Fr)	0:21:06.7
56	53	Thornton Fractional Sout		0:21:11.2
57	54	Leo	Joshua Carey (So)	0:21:14.9
58	55	Brother Rice	Kevin Lynch (So)	0:21:17.0
59	56	Reavis	Mohamed Omer (So)	0:21:18.3
60	57	Reavis	Alex Kaszuk (So)	0:21:20.0
61	58	Thornton Fractional Sout	• • • • • • • • • • • • • • • • • • • •	0:21:20.6
62	59	Thornton Fractional Sout	<u> </u>	0:21:21.4
63	60	Argo	Jacob Hixon (So)	0:21:27.5
64	61	Oak Forest	Guiseppi Smith (So)	0:21:47.0
65	62	Homewood-Flossmoor	Michael Shelley (Fr)	0:21:53.7
66	63	Oak Forest	Smith Patel (Fr)	0:21:55.6
67 -	64	Leo	Joe'El Macklin (Fr)	0:22:03.6
68	65	Oak Lawn	Giovanni Rodriguez (So)	0:22:06.5
69	66	Thornton Fractional Sou	th Nate Kooi (Fr)	0:22:07.4
[.] 70	67	Marist	Michael Golden (Fr)	0:22:21.8
71	68	Oak Lawn	Michal Chowaiec (So)	0:22:29.2
72	69	Marist	Danny Enright (Fr)	0:22:32.7
73	70	Stagg	Curtis Roberts (Fr)	0:22:34.8
74	71	Homewood-Flossmoor	Adam Kramer (So)	0:22:35.7
75		Kennedy	Angelo Lazaro (So)	0:22:36.1
76	72	Stagg	Connor Gedmin (Fr)	0:22:41.9
77	73	Tinley Park	Adrian Izaguirre (So)	0:22:42.3
78	74	Homewood-Flossmoor	Umar Ryan (Fr)	0:22:42.8
79	75	Richards	Blake Attig (So)	0:22:47.3
80	76	Oak Lawn	Julian Gonzalez (Fr)	0:22:47.6
81		Kennedy	Romeo Villa (So)	0:22:48.0
82	77	•	Tristan Gonzales (Fr)	0:22:56.1
83	78	Argo	Brian Santizo (So)	0:22:58.5
		=		

.

84	79	Oak Forest	Andy Andersen (Fr)	0:23:05.3
85	80	Oak Forest	Liam McGoldrick (Fr)	0:23:11.5
86	81	Mt. Camel	Kolton Hall (So)	0:23:13.0
87		Rich Central	Daniel Culbertson (So)	0:23:20.1
88	82	Mt. Camel	Ryan Finn (Fr)	0:23:25.0
89	83	St. Laurence	Ryan Kosowski (Fr)	0:23:52.8
90	84	Tinley Park	Eddie Mankiewicz (Fr)	0:24:03.6
91	85	Richards	Nathan Bronsky (Fr)	0:24:04.8
92	86	Tinley Park	Jake Mrofka (So)	0:24:09.3
93	87	Leo	Henri Ford (Fr)	0:24:17.0
94		Solorio Academy	David Duran (Fr)	0:24:27.4
95	88	St. Laurence	Roh Bhattal (Fr)	0:24:36.4
96	89	Mt. Camel	Anthony Nicholson (Fr)	0:24:39.6
97		Solorio Academy	David Servin (Fr)	0:24:40.8
98		St. Rita	Bill Veugeler (Fr)	0:24:46.9
99		Rich Central	Montez Hall (So)	0:24:50.0
100	90	Mt. Camel	Ethan Bouley (So)	0:24:50.5
101		St. Rita	Colin Crowe (Fr)	0:24:52.7
102	91	Leo	Clifford Armstead (So)	0:24:55.6
103		St. Laurence	Elias Cahue (Fr)	0:24:58.8
104	93	St. Laurence	Mikel Garza (Fr)	0:25:05.1
105		Mt. Camel	Peter Navarre (Fr)	0:25:32.3
106		Oak Forest	Brandon Bagnera (Fr)	0:25:47.7
107	96	Tinley Park	Nitthian Gopi (So)	0:25:48.6
108	97	Mt. Camel	Jonathan Kuptel (Fr)	0:25:58.3
109	98		Andrew Campos (Fr)	0:26:07.1
110	99		Chris Guerrero (Fr)	0:26:30.0
111	100		Ben Fields (So)	0:26:41.3
112	•		Antonio Chambers (So)	0:26:49.9
113	102		Erich Wu (Fr)	0:27:19.3
114		Rich Central	Steffon Mays (Fr)	0:32:36.7
115		St. Rita	Julian Leanos (Fr)	0:33:08.4
116	103		Ray Johnson (So)	0:34:07.7
117		Marian Catholic	Jack Mulvihill (Fr)	0:34:58.3

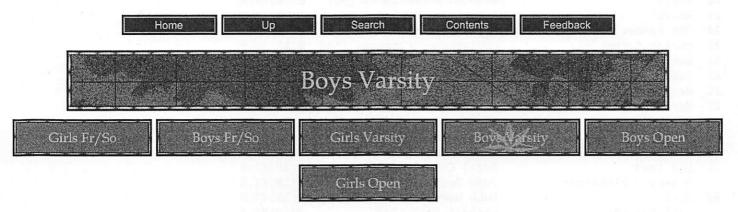
Program (C) 1985-2018 Fred Kreppert, Yorkville, IL (630) 882-2364 fred@kompusport.com Results by Kreppert Kompusport Software, Yorkville, IL http://www.kompusport.com

FINAL TEAM STANDINGS:

Place	School	Score	•		S	cori	ng Pla	aces		
1	Sandburg	31		 1,	2	6,	10	12	12	15
2	Brother Rice	76		, 3,	-			12,		15
				-	-	-		-		55
3	Eisenhower	78		4,	-	11,	-		-	52
4	Marist	129		14,	•		29,	-	•	69
5	Reavis	143		24,	-		-	-	-	57
6	Leo	180		17,		-		-		91
7	Oak Lawn	187		5,	34,	39,	44,	65,	68,	76
8	Stagg	204		30,	36,	42,	47,	49,	70,	72
9	Thornton Fractional South	231		16,	45,	53,	58,	59,	66	
10	Richards	232		28,	33,	46,	50,	75,	85	
11	Argo	242		20,	41,	43,	60,	78		
12	Homewood-Flossmoor	340		32,	62,	71,	74,	101		
13	Oak Forest	378		61,	63,		80,		98,	99
14	St. Laurence	433		-	83,	-	-	-		
15	Mt. Camel	436			82,				97.	100
16	Tinley Park	441			84,					
	Catalyst Maria	No Score	_							
	Hubbard	No Score								
	Kennedy	No Score			_					
	Marian Catholic	No Score								
	Rich Central	No Score								
	Solorio Academy	No Score								
	St. Rita	No Score								
•		No Score						•		
	Thornton Township	NO SCOLE	-	nau	OUTA I	LTU.	דפווהנ.			

2018 Reavis Invite Boys Varsit Result

Computerized Sports Timing & Scoring





And our Flag was still there, o'er the Land of the Free, and the Home of the Brave. God Bless America!

View detail info about the meet. GPS coordinates, meet schedule, participating teams, course map, etc.

> **Individual Results** Final Team Standings (by points) Final Team Standings (by time)

54th Annual Reavis Rams Invitational

September 8, 2018 Boys Varsity 3.0 Miles

RACE RESULTS

Course record is 0:16:02.3 by Thomas Leonard of Marrist on Sept. 9, 2017

P1	ace			
'Ovral	Scor	e School	Name	Time
1	1	Sandburg	Ben Giblin (Jr)	0:16:02.6
. 2	2	Sandburg	Will Giblin (Jr)	0:16:02.9
3	3	Sandburg	Sam Rodriguez (Jr)	0:16:26.5
4	4	Sandburg	Ismail Tineh (So)	0:16:27.6
5	5	Sandburg	Griffin Lehnhardt (So)	0:16:35.4
6	6	Brother Rice	Dan Spellman (Sr)	0:16:37.4
7	7	Oak Forest	Mike Reif (Jr)	0:16:43.0
8	8	Sandburg	Ben Walter (Sr)	0:16:43.3
9	9	Stagg	Grant Wright (Sr)	0:17:04.7
10	10	Sandburg	Alex Miller (Jr)	0:17:19.6
11	11	Oak Lawn	Jadon Pirkl (So)	0:17:25.0
12	12	Tinley Park	Nick Martin (Jr)	0:17:34.2
13	13	Richards	Dave Olmos (So)	0:17:39.3
14	14	Stagg	Brendan Conroy (Sr)	0:17:47.2
15	15	Brother Rice	Tommy Gleeson (Sr)	0:17:58.8

16	16	Brother Rice	Jimmy Maguire (Jr)	0:17:59.4
17	17	Eisenhower	Ricardo Infante (Jr)	0:17:59.7
18	18	Eisenhower	Angel Estrada (Jr)	0:18:05.2
19	19	Stagg	Colin Hobart (Jr)	0:18:06.0
20	20	Reavis	Brandon Aremendarez (So)	0:18:10.5
21	21	Reavis	Josue Lara (Sr)	0:18:14.5
22		Oak Forest	Raj Patel (Sr)	0:18:16.3
23		Marian Catholic	Christopher Kasperan (So)	0:18:16.8
24	24	Brother Rice	Harrison Morg (Jr)	0:18:17.1
25	25	Reavis	Gabe Rivera (Sr)	0:18:18.7
26	26	Reavis	Jesus Fulgencio (Sr)	0:18:20.7
27 28	27 28	Marist Reavis	Caleb Davis (Jr) Eduardo Garcia (So)	0:18:21.0
28 29		St. Laurence	Julian Marquez (Sr)	0:18:21.3 0:18:27.3
30		Marian Catholic	Nathan Kalvig (So)	0:18:29.3
31		Oak Lawn	Angel Corral (Sr)	0:18:32.5
32	-	Homewood-Flossmoor	Jose Justin Garcia (Sr)	0:18:32.8
33	32	Marist	Luke Hortsman (Jr)	0:18:33.9
34		Rich Central	Michael Bell (Jr)	0:18:34.4
35	33	Brother Rice	Alex MacFarlane (Jr)	0:18:38.3
36		Thornton Township	Andre Colbert (Sr)	0:18:42.4
37	34	Oak Forest	Zac Maher (Sr)	0:18:43.7
38	35	Stagg	Christian Gambotz (Jr)	0:18:44.1
39	36	Reavis	Miguel Aguinaga (Jr)	0:18:44.9
40	37 29	Reavis	Isaac Lunar (Jr)	0:18:45.6
41 42	38 39	Tinley Park Oak Lawn	Ishaan Patel (Jr) Zach Zobak (Sr)	0:18:57.3 0:18:58.0
42 _. 43	40	Oak Lawn		0:19:04.6
44	41		Josh Hartman (Sr)	0:19:06.5
45	42	Eisenhower	Anthony Herrera (Jr)	0:19:07.5
46	43	Richards	Liam Brennan (Sr)	0:19:09.8
47	44	Brother Rice	Zach Brosseau (Sr)	0:19:10.0
48	45	St. Rita	Lorenzo Alvarez (Sr)	0:19:10.8
- 49	46	Oak Lawn	Trinidad Arteaga (Sr)	0:19:11.1
50	47	Thornton Fractional South		0:19:13.1
51	48	Stagg	Moe Abuasab (Sr)	0:19:15.8
52	49	Oak Lawn	Angel Reyes (Jr)	0:19:26.5
53	50	Thornton Fractional South	Matt Pimentel (Sr) Juan Martinez (Sr)	0:19:26.8
54 55	51	Eisenhower Homewood-Flossmoor	Jose Julian Garcia (Sr)	0:19:27.7 0:19:28.8
55 56	52		Nick Leahy (Jr)	0:19:30.6
57	53		Keagan Morgan (Jr)	0:19:33.4
58	-	Rich Central	Terenz Bonner (Sr)	0:19:37.6
59	54		David Wolf (Sr)	0:19:44.1
60	55	Tinley Park	Nick Marfoe (Sr)	0:19:50.9
61	56	Oak Forest	Tim Moran (Jr)	0:19:57.1
62	57	Stagg	Nick Schab (Jr)	0:19:59.6
63	58	Eisenhower	Randy Montalvo (Jr)	0:20:00.9
64	59	Eisenhower	Mike Hill (Sr)	0:20:04.8
65 66	60	Oak Lawn	Fares Marzouk (So)	0:20:06.7
66 67	61 62	Thornton Fractional South	Justin Krueger (Sr) Dawid Chlebek (Jr)	0:20:09.2 0:20:11 0
68	62 63	Argo Marist	Josh Burns (Jr)	0:20:11.0 0:20:13.0
69	64	Argo	Jonathan Nino (Sr)	0:20:19.9
70	65	Richards	Will Granz (Jr)	0:20:20.3
71		Homewood-Flossmoor	Christian Van Voorhees(So	
72		Kennedy	Bryan Valdez (Jr)	0:20:25.1
73		Argo	Waleed Sammak (Sr)	0:20:27.7
74	67		Konrad Kozina (Sr)	0:20:28.5
75		Thornton Fractional South	• •	0:20:29.7
. 76	69 70	Eisenhower	Hugo Montes (Sr)	0:20:30.5
77 70	70 71	Thornton Fractional South	• •	0:20:35.6 a:2a:36.8
78 79	71 72	Richards Marian Catholic	Nick Bruno-Lind (Sr) Robert Grill (Jr)	0:20:36.8 0:20:37.7
79 80	72 73	Argo	Alex Martinez (Jr)	0:20:38.5
81		Homewood-Flossmoor	Matthew Piotrowski (Sr)	0:20:39.2
82	74	Thornton Fractional South		0:20:39.6
83	75	St. Laurence	Christian White (Jr)	0:20:42.4

84	76	Marian Catholic	Noah Deabel (Fr)	0:20:42.7
85	77	Tinley Park	Latrell Lloyd (So)	0:20:47.4
86	78	Richards	Martin Danaher (Sr)	0:20:48.9
87	79	Mt. Camel	Evan Madrigal (Jr)	0:20:51.5
88	80	Stagg	Peter Gordan (Jr)	0:20:54.1
89	81	Leo	Marcon Gonzalez (Sr)	0:20:57.3
90		St. Laurence	Tyler Jaimes (Jr)	0:20:57.6
91		Solorio Academy	Jose Renteria (Sr)	0:20:59.6
92	83	•	Melvin Toler (Sr)	0:21:06.3
93		Rich Central	Allen Baylock (Jr)	0:21:06.6
94	84	St. Laurence	Rocco Sarno (Jr)	0:21:15.1
95	85	Thornton Fractional South	Rey Rodriguez (Śr)	0:21:16.4
96	86	Marist	Brian Breslin (Sr)	0:21:16.7
97	87	Leo	Christian Johnson (Jr)	0:21:30.6
98	88	Marist	Joe Donnelly (Sr)	0:21:32.7
. 99	89	St. Laurence	Cristian Garza (Śr)	0:21:38.4
100	90	Mt. Camel	Devin Morgan (Sr)	0:21:53.9
101		Solorio Academy		0:21:54.3
102	91	Leo	Quavon Livous (Jr)	0:22:19.4
103	92	Mt. Camel		0:22:29.6
104		Rich Central	•	0:22:34.7
105	93	St. Rita	Mike Baniewicz (Fr)	0:22:57.1
106	94	Argo		0:23:06.1
107		Kennedy		0:23:07.4
108	95	Oak Forest	Mo Murrar (Jr)	0:23:17.9
109	96	Tinley Park	Ryan Franklin (Jr)	0:23:39.6
110	97	Mt. Camel	Xandru Borst (Jr)	0:23:49.0
111	98	Mt. Camel	Owen Madrigal (Sr)	0:23:50.9
112	99	Richards	Connor Pullido (Sr)	0:23:58.5
113	100	Mt. Camel	Aidan Rodgers (Jr)	0:24:12.6
114	101	Tinley Park		0:24:35.6
115	102	St. Rita	Padraig Flannery (Fr)	0:24:35.9
116	103	St. Rita	Thomas Rooney (So)	0:24:36.2
117	104	St. Rita	Conlan Angus (Jr)	0:24:38.9
118	105	Mt. Camel	Anthony Zralka (Sr)	0:25:08.8
119	106	St. Rita	Mike Meister (Jr)	0:25:19.0
120	107	St. Rita		0:25:41.7
121	108	Leo	Ethan Hudson (Jr)	0:26:25.8
122	109	Leo	Ronelle Johnson (Jr)	0:26:34.5

Program (C) 1985-2018 Fred Kreppert, Yorkville, IL (630) 882-2364 fred@kompusport.com Results by Kreppert Kompusport Software, Yorkville, IL http://www.kompusport.com

FINAL TEAM STANDINGS:

Place	School	Score			Scori	ng Pla	ices		
1	Sandburg	15	1	, 2,	3,	4,	5,	8,	10
2	Brother Rice	94	6		-	-	33,	44,	54
' 3	Reavis	120	20	, 21,	25,	26,	28,	36,	37
4	Stagg	125	9	, 14,	19,	35,	48,	57,	80
5	Oak Lawn	167	11	, 31,	39,	40,	46,	49,	60
. 6	Oak Forest	171	7	, 22,	34,	52,	56,	95	
7	Eisenhower	186	17	, 18,	42,	51,	58,	59,	69
8	Tinley Park	223	12	, 38,	41,	55,	77,	96,	101
9	Marian Catholic	254	23	, 30,	53,	72,	76		
10	Richards	270	13	, 43,	65,	71,	78,	[.] 99	
11	Thornton Fractional South	296	47	, 50,	61,	68,			85
12	Marist	296	27	, 32,	63,	86,	88		
13	St. Laurence	336	29	, 67,	75,	82,	83,	84,	89
14	Argo	359	62	, 64,	66,	73,	94		
15	St. Rita	447	45	, 93,	102,	103,	104,	106,	107
16	Mt. Camel	456	79	, 90,	92,	97,	98,	100,	105
17	Leo	476	81	, 87,	91,	108,	109		
	Catalyst Maria	No Score	- Had	only	0 fin	isher	5		
	Homewood-Flossmoor	No Score	- Had	only	4 fin	isher	S		

```
Hubbard No Score - Had only 0 tinishers
Kennedy No Score - Had only 2 finishers
Rich Central No Score - Had only 4 finishers
Solorio Academy No Score - Had only 2 finishers
Thornton Township No Score - Had only 1 finisher
```

Program (C) 1985-2018 Fred Kreppert, Yorkville, IL (630) 882-2364 fred@kompusport.com Results by Kreppert Kompusport Software, Yorkville, IL http://www.kompusport.com

FINAL TEAM STANDINGS: (by total team time)

Plac	e School	Score	Avg	Diff		Scoring Time	S	
1	Sandburg	81:37	16:19	0:33	16:03, 16:0	3, 16:27, 16:28	. 16:36.	16:44
2	Brother Rice	89:33	17:55	2:01		9, 18:00, 18:17		
3	Stagg	90:59	18:12	2:11		8, 18:06, 18:4 ⁴		
4	Reavis	91:28	18:18	0:11		5, 18:19, 18:21		
5	Oak Lawn	93:12	18:38	1:46		3, 18:58, 19:05		
6	Oak Forest	93:12	18:38	3:14		7, 18:44, 19:31		
7	Eisenhower	94:43	18:57	2:01		6, 19:08, 19:2 8		
8	Tinley Park	96:19	19:16	3:13		8, 19:07, 19:51		
9	Marian Catholic	97:42	19:32	2:26		0, 19:34, 20:38		
10	Richards	98:37	19:43	3:09		0, 20:21, 20:37		23:59
11	Thornton Fractional South	99:56	19:59	1:23		7, 20:10, 20:36		
12	Marist	99:58	19:60	3:12		4, 20:13, 21:17		
13	St. Laurence	101:45	20:21	2:39		9, 20:43, 20:58		21:15
14	Argo	104:44	20:57	2:55		a, 20:28, 20:39		
15	Mt. Camel	112:56	22:35	2:59		4, 22:30, 23:49		24:13
16	St. Rita	116:00	23:12	5:28		7, 24:36, 24:37		
17	Leo	117:50	23:34	5:37	-	1, 22:20, 26:26	-	
	Catalyst Maria	No Score	÷		•		•	
	Homewood-Flossmoor	No Score			18:33, 19:2	9, 20:25, 20:46	į	
	Hubbard	No Score			-	,		
	Kennedy	No Score			.20:25, 23:0	8		
	Rich Central	No Score			18:35, 19:3	8, <mark>21:07, 22:3</mark> 5	,	
	Solorio Academy	No Score			21:00, 21:5			
	Thornton Township	No Score	•		18:43			

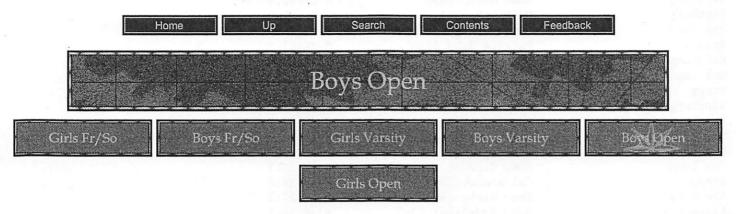
Program (C) 1985-2018 Fred Kreppert, Yorkville, IL (630) 882-2364 fred@kompusport.com Results by Kreppert Kompusport Software, Yorkville, IL http://www.kompusport.com

You are the visitor to this page since September 4, 2018.

Send mail to <u>fred@kompusport.com</u> with questions or comments about this web site. Copyright © 1998-2018 Kreppert Kompusport Software (www.kompusport.com) Last modified: Saturday, September 8, 2018

2018 Reavis Invite Boys Open Sesult

Computerized Sports Timing & Scoring





And our Flag was still there, o'er the Land of the Free, and the Home of the Brave. God Bless America!

View detail info about the meet.

GPS coordinates, meet schedule, participating teams, course map, etc.

Individual Results

54th Annual Reavis Rams Invitational

September 8, 2018 Boys Open 3.0 Miles

RACE RESULTS

Course record is 0:17:25.3 by Andrew Hogan of Lyons Township on Sept.

Place	S	chool	Name	Time
1	Sandburg		Ian McGrath (Jr)	0:17:20.9
. 2	Sandburg		Tj Cosler (Jr)	0:17:37.2
3	Sandburg		Eddie Slack (Sr)	0:17:46.7
4	Sandburg		Jeffrey Spaargaren (Sr)	0:17:59.9
5	Sandburg		Diego Hernandez (Jr)	0:18:15.9
6	Sandburg		Kyle Mathas (Sr)	0:18:24.5
7	Sandburg		Sean Pittacora (Sr)	0:18:41.5
8	Sandburg		Oliver Durkin (Fr)	0:18:42.6
9	Sandburg		Chris Pearson (Sr)	0:18:42.9
10	Stagg		Nick Tsiones (Jr)	0:18:51.4
11	Sandburg		Brock Rice (Fr)	0:19:10.1
12	Sandburg		Owen Harty (Fr)	0:19:19.7
13	Oak Lawn		Jose Rios (Jr)	0:19:21.9
14	Sandburg		Jackson Fornek (Fr)	0:19:24.5
15	Sandburg		John Cunningham (Sr)	0:19:28.7
16	Sandburg		Marcelo Claure (Sr)	0:19:29.5
17	Sandburg		Carson Bruce (Jr)	0:19:29.8
18	Sandburg	olina i i i	Declan Tunney (Fr)	0:19:30.2

19	Sandburg	Colin Pearson (So)	0:19:34.0
20	Sandburg	Andrew Carollo (Sr)	0:19:35.1
21	Reavis	Alejandro Zambrano (Sr)	0:19:40.6
22	Reavis	Cesar Espitia (Jr)	0:19:40.9
23	Sandburg	Noah White (So)	0:19:42.3
24		• •	
	Sandburg	Matt Sak (Sr)	0:19:51.5
25	Oak Lawn	James Enright (Sr)	0:19:58.0
26	Reavis	Patrick Boyd (Jr)	0:20:01.7
27	Sandburg	John Durkin (Fr)	0:20:02.0
28	Oak Lawn	Mogran Dykstra (Jr)	0:20:02.6
29	Stagg	Kyle Barbalic (Sr)	0:20:07.0
30	Sandburg	Matthew Carlson (Sr)	0:20:07.5
31	Sandburg	Jon Slack (Jr)	0:20:07.8
32			
	Oak Lawn	Cristian Salazar (Sr)	0:20:14.0
33	Oak Lawn	Anthony Raybould (Sr)	0:20:14.9
34	Oak Lawn	Muhy Jaradat (Jr)	0:20:21.3
35	Stagg	Cal Howley (Jr)	0:20:24.8
36	Sandburg	Sean Kirby (So)	0:20:27.3
37	Eisenhower	Omar Rodriguez (Jr)	0:20:30.1
38	Sandburg	Ben Williams (Sr)	0:20:30.4
39	Reavis	Jonathon Zdebski (Jr)	0:20:32.6
40	Brother Rice	Nelson Lopez (Fr)	
			0:20:44.0
41	Oak Lawn	Corbin Rupsch (So)	0:20:45.5
42	Eisenhower	Francisco Eudave (Jr)	0:20:45.8
43	Sandburg	Cameron Hester (Fr)	0:20:46.1
44	Reavis	Ali Alwan (Sr)	0:20:57.4
45	Reavis	Fernando Diaz (Sr)	0:20:57.8
46	Stagg	Ethan Buckley (Sr)	0:21:07.3
47	Stagg	Manav Patel (Jr)	0:21:08.1
48	Hubbard	Christian Martinez (Jr)	0:21:09.0
49	Reavis	Kris Sendecki (Sr)	0:21:10.6
50	Brother Rice	Dylan Warda (Fr)	0:21:13.3
51	Mt. Camel	Teddy Bracewell (Jr)	0:21:14.1
52	Sandburg	Tim Kircher (Fr)	0:21:15.3
53	Oak Lawn	Alan Prymon (So)	0:21:25.5
54	Stagg	Kamil Bartoszek (Jr)	0:21:27.1
55	Thornton Fractional South	Jeremiah Agyakye (Sr)	0:21:27.5
56			
	Sandburg	Will Kupczyk (Fr)	0:21:28.0
57	Oak Lawn	Amin Al-Ashqar (Jr)	0:21:29.8
58	Reavis	Jose Santos (Sr)	0:21:30.4
59	Sandburg	Shane Brosnan (Fr)	0:21:31.0
60	Eisenhower	Miguel Fernandez (Sr)	0:21:31.6
61	St. Laurence	Antonio Loaiza (Jr)	0:21:34.1
62	Sandburg	Jake Karp (Sr)	0:21:37.1
63	Reavis	Eduardo Morlaes (Sr)	0:21:45.0
		• •	•
64	Reavis	Lawrence Butnariu (Jr)	0:21:49.3
65	Oak Lawn	Tyler Fear (Sr)	0:21:49.7
66	Eisenhower	Julian Ivin (Jr)	0:21:54.9
67	Richards	Kamil Majerczyk (Sr)	0:22:05.3
68	Stagg	John Farley (Fr)	0:22:05.8
69	Sandburg	Bobby Skrocki (Fr)	0:22:10.9
70	Marist	Nick Vallie (So)	0:22:13.3
71	Brother Rice	Tom Skrypkun (So)	0:22:19.3
72	Reavis	Ian Csoke (Fr)	
			0:22:24.0
73	Oak Lawn	Demani Montoya (Fr)	0:22:28.5
74	Marist	Lester Scott (Fr)	0:22:30.1
75	St. Laurence	Martin Tolentino (Jr)	0:22:30.4
76	St. Laurence	Ethan Pehler (Jr)	0:22:31.4
77	Thornton Fractional South	Rusty Jabaay (Jr)	0:22:34.5
78	Eisenhower	Edgar Martinez (So)	0:22:39.1
79	Oak Lawn	Matthew Arndt (Sr)	0:22:40.3
80	Sandburg	Micāh Hladish (Fr)	
		* *	0:22:45.1
81	Eisenhower	Brandon Moreno (So)	0:22:45.9
82	Sandburg	Jonah Hladish (Fr)	0:22:51.4
83	Sandburg	Andrew Rohan (Jr)	0:22:52.0
84	Sandburg	Dan Carroll (Fr)	0:22:53.1
85	Reavis	Oscar Rodriguez (So)	0:22:54.5
86	Eisenhower	Jacob Guerrero (Fr)	0:22:54.8
00			

87	Reavis		Jose Pineda (Jr)	0:22:55.3
88	Marist		Gavin Carey (Fr)	0:22:55.9
89	Reavis		Isaac Casas (Fr)	0:22:58.6
90	Marist		Terrence Cox (Fr)	0:23:00.5
91	Eisenhower		Jovany Tapia (Fr)	0:23:03.2
92	Thornton Fractional S	South	Christian Hefner (So)	0:23:03.6
93	Mt. Camel	ou ci.	Liam Guest (Jr)	0:23:09.1
94	Sandburg		Jonathon Vales (Fr)	0:23:10.8
95	St. Laurence		Carlos Cortez Jr. (Sr)	0:23:12.3
96	Marist		Tyler Thomas (Jr)	0:23:14.3
97	St. Laurence		Matt Senerchia (Jr)	0:23:14.6
98	Oak Lawn		Gavin Sheehan (So)	0:23:15.9
99	St. Laurence		Jacob Krol (Sr)	0:23:21.1
100	Sandburg		Raghav Bhan (Jr)	0:23:28.0
101	Stagg		Shane Figura (Sr)	0:23:29.2
102	St. Laurence		Jesse Solis (Jr)	0:23:30.3
103	Thornton Fractional S	South	Aaron Calderon (Jr)	0:23:31.0
104	Oak Lawn		Matthew Rios (So)	0:23:31.4
105	Stagg		Omar Taha (Jr)	0:23:34.9
106	Reavis		Antonio Obregon (Fr)	0:23:42.4
107	Brother Rice		Connor Melean (Fr)	0:23:45.4
	Brother Rice		Pat Dumais (Sr)	0:23:45.8
109	Richards		Justin Trayweeks (Sr)	0:23:48.0
110	Oak Lawn		Leonardo Hernandez (Jr)	0:23:48.3
111	Reavis		Fehr Vergara (Sr)	0:23:52.4
112	Sandburg		Bryan Haenke (Fr)	0:23:56.6
113	Stagg		Devin Thielmann (So)	0:23:57.7
114	Richards		Jakub Czernik (Jr)	0:24:03.4
115	Marist		Nolan Light (So)	0:24:06.6
116	Reavis		Daniel Enriquez (So)	0:24:07.2
117	Brother Rice		Declan McGuire (Jr)	0:24:09.3
118	Richards		Julian Maldonado (Fr)	0:24:12.9
119	Thornton Fractional S	South	Emmanuel West (Sr)	0:24:13.5
120	Reavis		Gerardo Gonzalez (Sr)	0:24:13.8
121	Marist		Luis Esparza (Fr)	0:24:14.5
122	Stagg		Christian Jennings (Fr)	0:24:15.0
123	Thornton Fractional S	South	David Coronel (Jr)	0:24:21.1
124	Marist		Angel Ortiz (So)	0:24:23.6
125	Marist		John Paul Koss (So)	0:24:25.9
126	Brother Rice		Jack Antonsen (Fr)	0:24:30.1
127	Brother Rice		Connor Ivers (Fr)	0:24:31.5
128	Sandburg		Nick Smolenski (Fr)	0:24:36.0
129	Reavis		Bryan Suarez (So)	0:24:36.7
130	Sandburg		John Weiss (Fr)	0:24:38.6
131	Eisenhower .		Angel Verduzco (So)	0:24:39.0
132	Eisenhower		Felix Soto (Fr)	0:24:40.2
133	Reavis		Noel Rivera (Jr)	0:24:41.4
134	Oak Lawn		Wayne Sterling (So)	0:24:45.5
135	Reavis		Brian Sanchez (Fr)	0:24:47.4
136	Oak Lawn		Vincent Rinella (Fr)	0:24:48.1
137	Brother Rice		Sean McNally (Fr)	0:24:50.1
138	Marist		Nate Salvato (So)	0:24:53.1
139	Sandburg		Areeb Abubaker (Sr)	0:24:57.1
140	Oak Lawn		Cristian Zavala (Fr)	0:25:00.6
		+h	Manuel Lopez (Fr)	
· 141	Thornton Fractional S	South		0:25:02.0
142	Eisenhower		Jonathan Perez (Fr)	0:25:05.7
143	Reavis		Josue Diaz (So)	0:25:06.0
144	Marist		Mark Viz (Fr)	0:25:09.9
145	Reavis		Ivan Anaya (So)	0:25:10.2
146	Marist		Matthew Walsh (Fr)	0:25:27.3
147	Richards		Ovidio Montes (Fr)	0:25:29.7
148	Stagg		Devin Conroy (Fr)	0:25:52.1
149	Reavis		Armando Arietta (So)	0:25:59.7
150	Oak Lawn		Devin Sheehan (So)	0:26:10.3
151	Argo		Yazan Thabet (Sr)	0:26:36.9
152	Eisenhower		Ruben Martinez (So)	0:26:49.1
153	Stagg		Aidan Conroy (Fr)	0:26:57.8
154	Thornton Fractional S	South	Artis Gibson (Sr)	0:27:07.4

,

.

.

155	Reavis	Chris Nunez (So)	0:27:15.0
156	Stagg	Nick Buralli (So)	0:27:22.8
157	Richards	Kyle Miskevics (Fr)	0:27:27.3
158	Argo	Anthony Sanchez (Fr)	0:27:46.8
159	Mt. Camel	Owen Wilinski (Fr)	0:28:02.3
160	Argo	Adolfo Delgado Ramirez(Jr	0:28:08.6
161	St. Laurence	Oscar Villalobos (Jr)	0:28:09.0
162	Eisenhower	Diego Castaneda (Fr)	0:28:17.3
163	Reavis	Christian Marquez (So)	0:28:25.5
164	Stagg	Manny Ibarra (So)	0:28:47.6
165	Hubbard	Edgar Turincio (So)	0:28:48.0
166	Richards	Kevin Hofling (Sr)	0:29:29.8
167	Reavis	Adam Abed (So)	0:29:33.0
168	Reavis	Sean Perez (So)	0:29:40.0
169	Tinley Park	Julian Markevicius (Jr)	0:31:08.8
170	Eisenhower	Jyreh Badie (Fr)	0:31:10.0
171	Kennedy	Luis Reyna-Farje (Fr)	0:32:01.8
172	Sandburg	Cameron Weigel (Fr)	0:32:20.4
173	Reavis	Thomas Kozielski (So)	0:33:00.8
174	Argo	Moises Cornejo (Sr)	0:33:01.2

Program (C) 1985-2018 Fred Kreppert, Yorkville, IL (630) 882-2364 fred@kompusport.com Results by Kreppert Kompusport Software, Yorkville, IL http://www.kompusport.com

You are the visitor to this page since September 4, 2018.

Send mail to <u>fred@kompusport.com</u> with questions or comments about this web site. Copyright © 1998-2018 Kreppert Kompusport Software (www.kompusport.com) Last modified: Saturday, September 8, 2018



RUNNERS OF THE WEEK: Jackson Fornek, Sam Rodriguez, Not So Big Ben Walter
Peoria Notre Dame Invitational
Saturday, Sept.15, 2018
84 degrees and sunny

COACH'S COMMENTS:

We talked on Friday—and really, all summer—about taking some big risks, being ready for a big effort, and making each other better by challenging one another. We had a variety of responses to the opportunity of Peoria Notre Dame Invitational. Some of us were prepared for the big effort, some of us ran scared of the effort. Detweiller Park gives us a stage to utilize data from 15 years of observation of that course. It gives us powerful feedback. Starting with the varsity race, we had the Ben Giblin and Sammy take us out in a smart, aggressive way. We were far from over our heads at this point. 2:18 is a fast split, but considering it's down hill and the opening 800 in a field of 500, that is an aggressive but not overly aggressive opening. Nico Calderon for some reason placed himself behind those two and clearly had it in his head to allow them to open up for us and then maybe he'd pick them off throughout the race. Nico looked comfortable at 800. Indeed, he was slower than his opening from PND a year ago and it was 88 degrees in 2017. Coach Jonaitis turned to me after the 800 and said, "What is Nico thinking?" I said he'd be okay. It wasn't a good opening, but he had a reasonable position that he could use the next few minutes of racing to connect with the Giblins and Sammy. Unfortunately, I didn't see that. Following behind, Griffin Lehnhardt was in a good position to do some damage as our fifth; he was going it alone and was ready to do battle with the field. Following him, inexplicably, Connor Devlin and Ismail Tineh had taken themselves out of the race and had body language that they weren't going to compete today. Amazingly, a year after competing in the open race, Devlin went through 800 almost 10 seconds slower and Ismail hit the same split he did as a freshman. Except it is a year later and we were having the honor of competing for Sandburg varsity. We all talked a big game about having many number one runners on the team but our actions are not following through. The exact things we talked about on Friday were exactly the mistakes we were making as a team. Meanwhile, the Giblins kept battling and Sammy was sticking his nose in the top 25 as well. What I loved about Sam Rodriguez was that a week after getting dropped by a fairly big margin at Reavis, Sammy didn't hesitate to go right to the front again. He demonstrates an absolute key for everyone's season: there will be some down moments along the way. You can use these moments to fuel your doubt. It can be a bad workout, a bad week, a bad race, or stupid distractions that draw your focus away from your goal. You can manage these and realize that it's part of the journey or you can use these as excuses or reasons to doubt yourself. We need to manage the downs of the journey in a way that doesn't diminish your confidence. Continue to have faith. Sammy did just that this week.

Meanwhile, I was so looking forward to the sophomore race. It turned out in the end to be super competitive this year. That's the fastest I've ever seen a freshman run that race (15:24). York and Neuqua Valley and WWS were loaded. It was a tough race, but I expected us to handle it a little better. We were out pretty strong but then just went into survival. I'm not sure if we expected it to be easier than it turned out and the tough competition gave us some negative feedback. We weren't quite ready for it and that is my fault. We had some solid improvements on last year's times from several guys in this race and **Sean Marquardt** continues to be impressive.

In the open race, **Ben Walter** definitely had one of the most inspiring runs of the day. He went for the win and was leading that race for 2.5 miles and faded a little to grab 3rd but was one of our top times of the day

simply because he decided to be confident and compete hard for three miles. Take care of the process of competing like Ben Walter did and you'll be rewarded. On Friday he said he felt powerful and was going to run well. His actions followed through with that mentality and he never let himself off the hook or downplayed expectations. Then throughout the three miles, he simply kept competing. Sometimes we stop competing in the middle of a race. We need to be on top of our mentalities all throughout and keep focusing on what you can do to other competitors, not the other way around. **Eddie Slack** looks to be improving in health and has some issues solved. I could see a difference already in the way he looked. I know he'll continue to get stronger. **Jackson Fornek** was possibly the highlight of the day for me. I just loved his attitude on Saturday and the way he fought. He was trying to do something he'd never done before and that is exactly what we should be doing with our races. That's the whole point. He was so tough out there. It was inspiring to watch him. We also had some great improvements from **Colin Pearson and Noah White**: about two minutes a guy better than last year. That's the name of the game. Our open runners finished 3rd to two teams who had more runners in the open race than we have on our entire team.

So we had some ups and downs. I did not have us ready to roll on Saturday and for that, I apologize. I will make sure we are ready in two weeks when we hit some big challenges. But we had some positives: Sammy was one. The Giblins rolling with big PRs and getting into the top 25 was another. They've positioned themselves well to be well under 15 come November. Griffin was battling the entire race and took on the position of a varsity scorer very seriously. The data I gave you on Friday turned out to be as accurate of a predictor as you can get. You can trust we do our homework to give you as clear of a task as possible. Once you know what the task is, then you are more prepared to execute. We have a clear picture of our task. We are in the trophy hunt. St. Charles East will be ranked 2nd in state this week and deservedly so. Neuqua Valley will be ranked 3rd. Those teams are within reach and we have a ton of room for improvement. If we choose to run down a trophy, we will do it. But it will take exactly what I've been describing since June. We need to embrace risk taking, we need to be cage rattlers, we need to be ready for the big effort, and we need to be bold. If we aren't ready to do that in two weeks, we should not take another trip down to Peoria. We are wasting our time. If we choose to be bold, then I guarantee we will be infinitely more successful than we were on Saturday. The biggest takeaway from this is what I describe as the rejection of the high school world narrative. You are bombarded with all sorts of limitations of expectations. What is worthy of attention. What toughness looks like. What is popular or acceptable. All of these expectations limit you. We need to decide how to think, not allow someone else to decide for us. That's why I'm out at practice: to be a part of a process of teenagers forming identities in which they own their story. Why would we avoid talking to someone or doing something that others judge? Why might we not raise our hand in class and take a risk? Why might we choose to sit in the exact same seat at lunch for nine months even though there are no assigned seats at lunch? It's safe. It's comfortable. No fear of rejection or judgment or failure. When you start a race slow, when you assume someone or some team is better than you, when you start thinking of yourself as someone "with no kick" or "an 800 runner, not an XC runner" or someone who "can't be a varsity runner" or any of these types of thoughts...all of them...they are selfimposed limitations. But here's the lesson. You are guaranteed failure...or at least nothing new. So here is something to remember:

The biggest risk you can take is not taking a risk.

Not risking is the riskiest way to try to succeed.

TIDBITS: >>THANK YOU for the picnic!

WHAT'S NEXT: Big week of training. Next week we have a big week with our F/S hitting the Andrew F/S Invitational. Junior High Invitational Tuesday,

```
Sophomores: 1. York—44 2. NV—89 3. NN—112 4. WWS—148 5. SCE—15
                                                                               11. Sandburg—353
35. Sieczkowski 2:23-2:46/5:09-5:46/10:55-2:49/13:44-2:51/5:40
                                                            16:35
                                                                                16:49
44. Alhayek 2:25-2:42/5:07-5:48/10:55-2:55/13:50-2:55/5:50
                                                            16:45
                                                                                18:24
80. Hauter
             2:25-2:49/5:14-5:57/11:11-2:50/14:01-3:09/5:59
                                                            17:10
                                                                                19:34
89. Marquardt 2:26-2:51/5:17-5:57/11:14-2:55/14:09-3:05/6:00
                                                            17:14
105. Chaudhry 2:30-2:53/5:22-6:04/11:26-2:54/14:20-3:11/6:05
                                                            17:31
                                                                                19:16
118. Molloy 2:32-2:53/5:25-6:11/11:36-3:06/14:43-2:56/6:03
                                                            17:39
                                                                                20:08
125. Coleman 2:27-2:46/5:13-6:10/11:23-2:55/14:28-3:14/6:19
                                                            17:42
                                                                                17:39
Varsity:
                   2. St. Charles East—116 3. Neuqua Valley—145 4. Hersey—165 5. Sandburg—177
   1. WWS—42
```

```
7. Naperville Central—310
                                             8. O'Fallon—325 9. Barrington—375 10. Plainfield So-386
6. York—259
23. B Giblin 2:18-2:31/4:49-2:32/7:21-2:41/5:13/10:02-2:40/12:42-2:32/5:13
                                                                             15:15
                                                                                           16:00
25. W Giblin 2:20-2:28/4:48-2:33/7:21-2:41/5:14/10:02-2:40/12:42-2:34/5:12
                                                                             15:16
                                                                                           16:11
31. Rodriguez 2:18-2:31/4:49-2:33/7:22-2:41/5:14/10:03-2:42/12:45-2:39/5:21
                                                                             15:24
                                                                                           15:54
34. Calderon 2:21-2:34/4:55-2:33/7:28-2:41/5:14/10:09-2:43/12:52-2:38/5:25
                                                                             15:30
                                                                                           16:00
69. Lehnhardt 2:23-2:37/5:00-2:40/7:40-2:47/5:27/10:27-2:42/13:09-2:43/5:25
                                                                             15:52
                                                                                           16:32
91. Tineh
              2:28-2:37/5:05-2:45/7:50-2:47/5:32/10:37-2:45/13:23-2:41/5:27
                                                                             16:04
                                                                                           17:11
149. Devlin
             2:27-2:33/5:02-2:40/7:42-2:50/5:3/10:32-2:57/13:29-3:01/5:58
                                                                             16:30
                                                                                           17:27
```

OPEN: 1. NV—52 2. Naper Ctrl—66	3. Sandburg—72	4. WWS135
3. Walter 5:00—5:31/10:31—5:38	16:09	16:46
12. E Slack 5:05—5:38/10:43—5:46	16:29	
15. Miller 5:13—5:40/10:53—5:42	16:35	17:02
20. McGrath 5:15—5:44/10:59—5:44	16:43	17:24
22. Cosler 5:14—5:49/11:03—5:43	16:46	17:27
27. Spaargaren5:14—5:49/11:03—5:48	16:51	18:25
91. Hernandez 5:20—6:12/11:32—6:21	17:53	17:52
98. Ch Pearson5:31—6:19/11:50—6:11	18:01	18:41
102. Mathas 5:33—6:17/11:50—6:15	18:05	
108. Fornek 5:30—6:18/11:48—6:21	18:09	
148. White 5:37—6:28/12:05—6:31	18:36	20:34
149. Claure 5:38—6:30/12:08—6:29	18:37	
159. Bruce 5:44—6:27/12:11—6:32	18:43	18:03
166. Pittacora 5:46—6:32/12:18—6:32	18:50	19:25
171. Tunney 5:54—6:32/12:26—6:27	18:53	
190. Carollo 5:51—6:35/12:26—6:40	19:06	19:32
192. Co Pearson6:05—6:43/12:48—6:19	19:07	21:28
195. Sak	19:08	19:08
199. Cunningham 5:58—6:39/12:37—6:33	19:10	
201. Carlson 6:02—6:41/12:43—6:28	19:11	20:41
207. Harty 5:56—6:30/12:26—6:46	19:12	
214. Rice 5:55—6:44/12:39—6:39	19:18	•
230. Williams 5:55—6:44/12:39—6:50	19:29	19:42
269. Lane 6:00—6:57/12:576:54	19:51	19:30
277. J Slack 6:08—7:00/13:08—6:47	19:55	•
350. Kircher 6:08—7:10/13:18—7:23	20:41	
375. Kupczyk 6:25—7:15/13:40—7:17	20:57	
439. Burns 6:36—7:35/14:11—7:30	21:41	21:19
470. Hester 6:35—7:36/14:11—7:54	22:05	

502. Skrocki 6:09—7:30/13:39—8:40 **22:28** 585. Vales 7:34—8:23/15:57—7:58 **23:55**



Final Team Results

Boys Varsity Boys

				Overall	Cumulative		Cumulative	Time
	Bib No	<u>Name</u>	<u>Grade</u>	<u>Place</u>	<u>Place</u>	<u>Time</u>	<u>Time</u>	<u>Back</u>
Т	eam -	88 Wheaton Warre	nville Sou	th H.S.	Finish Positio	n - 1		
	Team S	Score (places):42				Avera	ge Time: 14:	56.2
1	9832	SCOTT MAISON	sr	4	4	14:48.6	14:48.6	0:00.0
2	9820	WILLIAM HAUENSTEIN	jr	7	11	14:56.1	29:44.7	0:07.5
3	9833	SEAN MAISON	sr	9	20	14:56.9	44:41.7	0:08.3
4	9828	JACOB KLUCKHOHN	jr	10	30	14:57.5	59:39.2	0:08.9
5	9855	DAVID ZELLER	jr	12	42	15:01.7	1:14:41.0	0:13.1
6	9839	JARED PEASLEE	jr	(23)	(65)	15:16.0	1:29:57.0	0:27.4
7	9848	ETHAN SENG	jr	(54)	(119)	15:42.1	1:45:39.1	0:53.5
T	eam -	76 St. Charles East	t		Finish Positio	n - 2		
	Team	Score (places):116				Avera	ge Time: 15:	12.7
1	9372	Bob Liking	jr	5	5	14:50.6	14:50.6	0:00.0
2	9374	Bennett Melone	sr	6	11	14:55.3	29:45.9	0:04.6
3	9371	Aidan King	jr	18	29	15:05.1	44:51.0	0:14.5
4	9373	Zack Loomis	so	34	63	15:30.7	1:00:21.7	0:40.0
5	9378	Luke Schildmeyer	so	53	116	15:41.8	1:16:03.6	0:51.2
6	9375	Charles Murphy	sr	(69)	(185)	15:52.6	1:31:56.2	1:01.9
7	9377	Johnny Olenek	jr	(120)	(305)	16:18.8	1:48:15.0	1:28.1
. 1	eam -	47 Neuqua Valley			Finish Positio	n - 3		
	Team	Score (places):145				Avera	ge Time: 15	:21.0
1	8084	Michael Madiol	sr	14	14	15:03.9	15:03.9	0:00.0
2	8072	Chris Keeley	Sr	15	29	15:04.0	30:08.0	0:00.0
3	8050	Nicolas Dovalovsky	so	31	60	15:27.4	45:35.5	0:23.5
4	8068	Matthew Jett	sr	42	102	15:34.5	1:01:10.0	0:30.5
5	8092	Michael O'Connor	sr	43	145	15:35.0	1:16:45.1	0:31.0
6	8051	Nicholas Drechsler	sr	(64)	(209)	15:47.2	1:32:32.3	0:43.2
7	8125	Spencer Teske	sr	(85)	(294)	16:01.4	1:48:33.8	0:57.5
7	Team -	23 John Hersey Hi	gh Schoo	i	Finish Position	on - 4		
	Team	Score (places):165				Avera	ge Time: 15	:20.5
1	7212	Josh Methner	jr	1	1	14:37.9	14:37.9	0:00.0
2	7202	Ryan Buch	sr	20	. 21	15:14.4	29:52.3	0:36.5
3	7221	Max Svienty	jr	26	. 47	15:19.8	45:12.1	0:41.8
4	7218	Colin Safford	jr	51	98	15:39.4	1:00:51.6	1:01.5
5	7211	Thomas McCarthy	sr	67	165	15:51.3	1:16:42.9	1:13.4
6	7214	Connor Oiler	fr	(122)	(287)	16:19.6	1:33:02.5	1:41.7
7	7207	Josh Harden	sr	(168)	(455)	16:41.4	1:49:44.0	2:03.4

Final Team Results

Boys Varsity Boys

				Overall	Cumulative		Cumulative	Time
	Bib No	<u>Name</u>	<u>Grade</u>	<u>Place</u>	<u>Place</u>	<u>Time</u>	<u>Time</u>	Back
Т	eam -	70 Sandburg			Finish Positio	n - 5		
	Team 9	Score (places):177				Avera	ge Time: 15:	27.7
1	9202	Ben Giblin	jr	22	22	15:15.9	15:15.9	0:00.0
2	9203	Will Giblin	jr	24	46	15:16.0	30:31.9	0:00.0
3	9229	Sam Rodriguez	jr	30	76	15:24.1	45:56.1	0:08.2
4	9188	Nico Calderon	sr	33	109	15:30.3	1:01:26.4	0:14.3
5	9218	Griffin Lehnhardt	so	68	177	15:52.1	1:17:18.6	0:36.1
6	9238	Ismail Tineh	SO	(89)	(266)	16:04.1	1:33:22.7	0:48.1
7	9197	Connor Devlin	sr	(145)	(411)	16:30.8	1:49:53.6	1:14.8
T	eam -	89 York Community	High So	hool	Finish Positio	n - 6		
	Team	Score (places):259				Avera	ge Time: 15:	32.2
1	9936	Ethan Kern	jr	2	2	14:41.7	14:41.7	0:00.0
2	9937	Daniel Klysh	jr	13	15	15:02.0	29:43.7	0:20.3
3	9940	Michael Moriarity	jr	74	. 89	15:54.3	45:38.1	1:12.6
4	9942	Brian Pratt	jr	76	165	15:56.2	1:01:34.4	1:14.5
5	9932	Johnny Brennan	jr	94	259	16:06.9	1:17:41.3	1:25.2
6	9950	Will Yasdick	jr	(135)	(394)	16:26.6	1:34:08.0	1:44.9
7	9938	Luke Montgomery	jr	(177)	(571)	16:46.4	1:50:54.4	2:04.7
Т	eam -	45 Naperville Centra	ı		Finish Positio	n - 7		
	Team :	Score (places):310				Avera	ge Time: 15	45.4
1	8002	Thomas Shilgalis	sr	27	27	15:20.2	15:20.2	0:00.0
2	7982	Jack McCowin	sr	35	62	15:31.8	30:52.0	0:11.6
3	7937	Aaron Benson	sr	36	98	15:32.6	46:24.7	0:12.4
4	8004	Patrick Spisak	jr	105	203	16:11.2	1:02:35.9	0:51.0
5	7990	Nethan Ramachandran	jr	107	310	16:11.3	1:18:47.2	0:51.1
6	7952	Jacob Frederick	sr	(127)	(437)	16:21.8	1:35:09.1	1:01.6
7	7972	Seth Klein-Collins	sr	(136)	(573)	16:26.7	1:51:35.8	1:06.5
T	eam -	51 O'Fallon Townshi	ip High	School	Finish Positio	n - 8		
	Team	Score (places):325			·	Avera	ge Time: 15	48.6
1	8311	Nick Edwards	so	40	40	15:34.0	15:34.0	0:00.0
2	8352	Will VanAlstine	sr	46	86	15:36.0	31:10.1	0:02.0
3	8341	William Ray	jr	61	147	15:45.1	46:55.2	0:11.0
4	8339	Jacob Ramirez	sr	. 86	233	16:02.4	1:02:57.7	0:28.4
5	8323	Brendan Krell	sr	92	325	16:05.4	1:19:03.1	0:31.3
6	8349	David Tady	jr	(189)	(514)	16:51.2	1:35:54.3	1:17.2
7	8313	Tristen Fornes	jr	(260)	(774)	17:23.4	1:53:17.8	1:49.4

Final Team Results

Boys

	Bib No	<u>Name</u>	<u>Grade</u>	Overall <u>Place</u>	Cumulative <u>Place</u>	<u>Time</u>	Cumulative <u>Time</u>	Time <u>Back</u>
Т	eam -	4 Barrington High	School		Finish Positio	n - 9		
		Score (places):375		٠		Avera	ge Time: 15:	54.0
1	6576	Paddy Furlong	jr	38	38	15:33.3	15:33.3	0:00.0
2	6585	Gregory Van Hollen	sr	45	83	15:35.0	31:08.4	0:01.7
3	6572	Ben DeWeerdt	so	73	156	15:54.0	47:02.5	0:20.7
4	6579	Matt Hargrave	so	102	258	16:10.2	1:03:12.7	0:36.8
5	6581	Michael Hendrickson	sr	117	375	16:17.5	1:19:30.3	0:44.2
6	6570	Aayush Agarwal	sr	(121)	(496)	16:19.3	1:35:49.6	0:45.9
7	6578	Trevor Giampa	jr	(211)	(707)	17:00.2	1:52:49.9	1:26.8
T	eam -	60 Plainfield South	Cougars		Finish Positio	n - 10		
•	Team	Score (places):386				Avera	ge Time: 15:	51.7
1	8869	Christian Knowlton	sr	8	8	14:56.5	14:56.5	0:00.0
2	8885	Timmy Wade	sr	75	83	15:55.0	30:51.5	0:58.5
3	8878	James Sottosanto	sr	78	161	15:57.1	46:48.7	1:00.6
4	8864	Austin Ivec	sr	100	261	16:08.7	1:02:57.5	1:12.2
5	8877	Jake Schoo	sr	125	386	16:21.1	1:19:18.6	1:24.5
6	8871	Will Lathrop	sr	(132)	(518)	16:24.2	1:35:42.8	1:27.6
7	8862	Cody Gleim	jr	(183)	(701)	16:49.7	1:52:32.5	1:53.2
Т	eam -	55 Palatine			Finish Position	on - 11		
,	Team	Score (places):395				Avera	ge Time: 15	:57.7
1	8591	Richard Jacobo	jr	37	37	15:32.9	15:32.9	0:00.0
2	8577	Joe Ahlgrim	sr	77	114	15:56.5	31:29.5	0:23.5
3	8581	lan Cameron	jr	91	205	16:04.5	47:34.0	0:31.5
4	8584	Andrew Duran	jr	93	. 298	16:06.7	1:03:40.7	0:33.7
5	8608	Luke Sauerland	sr	. 97	395	16:07.7	1:19:48.5	0:34.8
6	8592	Andrew Johns	so	(197)	(592)	16:54.7	1:36:43.2	1:21.7
7	8586	Malcolm Filichia	sr	(264)	(856)	17:25.5	1:54:08.7	1:52.5
T	eam -	46 Naperville Nortl	า		Finish Position	on - 12		
	Team	Score (places):417				Avera	ge Time: 15	:54.3
1	8033	Nicholas Trattner	sr	19	19	15:06.2	15:06.2	0:00.0
2	8022	Jake Allen	jr	39	58	15:33.4	30:39.7	0:27.1
3	8028	McLean Griffin	sr	56	114	15:43.9	46:23.6	0:37.6
4	8027	Ignacio Gamboa	sr	141	255	16:29.2	1:02:52.9	1:22.9
5	8023	Griffin Blecke	sr	162	417	16:38.8	1:19:31.7	1:32.5
6	8032	Josh Tong	jr	(167)	(584)	16:41.3	1:36:13.0	1:35.0
7	8026	Sasha Dresbach	sr	(216)	(800)	17:02.5	1:53:15.6	1:56.2

Final Team Results

Boys

	Bib No	<u>Name</u>	<u>Grade</u>	Overall <u>Place</u>	Cumulative <u>Place</u>	<u>Time</u>	Cumulative <u>Time</u>	Time <u>Back</u>
T	eam -	31 Lane Tech			Finish Positio	n - 13		
		Score (places):418			1 1111011 1 031110		ge Time: 15:	50.2
	· ouiii ·	50010 (pid000):410				Avera	ge rille. 15.	JJ.Z
1	7468	Julian Higueros	sr	50	50	15:39.0	15:39.0	0:00.0
2	7460	Jack Burns	jr	70	120	15:52.7	31:31.7	0:13.6
3	7459	Frank Burke-Olson	sr	79	199	15:57.3	47:29.1	0:18.3
4	7462	Jon Cattan	sr	108	307	16:12.0	1:03:41.1	0:32.9
5	7457	Jonathon Archer	so	111	418	16:15.2	1:19:56.4	0:36.1
6	7467	Nicholas Gloss	jr :-	(128)	(546)	16:22.0	1:36:18.5	0:43.0
7	7464	Tommy Donohoe	jr	(139)	(685)	16:28.2	1:52:46.7	0:49.1
T	eam -	15 Glenwood High S	chool		Finish Positio	n - 14		
7	Team :	Score (places):422				Avera	ge Time: 15:	52.6
1	6945	Dathan Maton	sr	17	17	15:04.9	15:04.9	0:00.0
2	6946	Drey Maton	sr	25	42	15:19.4	30:24.3	0:00.0
3	6958	Graham Turk	jr	63	105	15:45.6	46:10.0	0:40.7
4	6951	Cooper Peterson	sr	123	228	16:20.4	1:02:30.4	1:15.5
5	6944	Thomas Herbst	so	194	422	16:52.8	1:19:23.3	1:47.8
6	6955	Cameron Smith	so	(200)	(622)	16:57.6	1:36:20.9	1:52.7
· 7	6941	Grant Edwards	sr	(254)	(876)	17:21.2	1:53:42.2	2:16.3
T	eam -	87 Wheaton North			Finish Positio	n - 15		
-	Team	Score (places):449				Avera	ge Time: 15:	59.4
1	9806	Connor Zydek	sr	16	16	15:04.3	15:04.3	0:00.0
2	9768	Josh Gorup	jr	90	106	16:04.4	31:08.8	1:00.1
3	9800	Lucas Urchell	jr	98	204	16:07.8	47:16.6	1:03.4
4	9787	Will Roth	so	103	307	16:10.5	1:03:27.1	1:06.1
5	9804	Mauricio Xochitecal	jr	142	449	16:30.0	1:19:57.2	1:25.7
6	9782	Joseph Parker	jr	(155)	(604)	16:36.1	1:36:33.4	1:31.8
7	9751	Finn Askin	sr	(188)	(792)	16:50.9	1:53:24.3	1:46.6
T	eam -	30 Lake Zurich High	School		Finish Position	n - 16		
-	Team	Score (places):501				Avera	ge Time: 16:	04.8
1	7407	Jack Gilboy	so	28	28	15:20.4	15:20.4	0:00.0
2	7417	Jacob Myers	so	44	72	15:35.0	30:55.5	0:14.6
3	7402	Adam Cupples	jr	95	167	16:07.3	47:02.8	0:46.8
4	7410	Patrick Hart	jr	129	296	16:22.7	1:03:25.6	1:02.2
5	7430	Lukas Troutman	sr	205	501	16:58.5	1:20:24.2	1:38.1
6	7409	Sam Guinta	sr	(282)	(783)	17:34.7	1:37:58.9	2:14.2
7	7423	Mark Santi	jr	(301)	(1084)	17:50.1	1:55:49.1	2:29.7

Richard Spring XC Invitational <u>Overall Finish List</u>

Boys

<u>Place</u>	Score	Bib No	Name	Tea	ım	<u>Grade</u>	<u>Time</u>	<u>Pace</u>
1	1	7212	Josh Methner	23	John Hersey High	jr	14:37.9	4:52/M
2	2	9936	Ethan Kern	89	York Community	יر jr	14:41.7	4:54/M
3	3	7733	Mathias Powell	39	Mahomet-Seymou	-	14:44.1	4:55/M
4	4	9832	SCOTT MAISON	88	Wheaton	sr	14:48.6	4:56/M
. 5	5	9372	Bob Liking	76	St. Charles East	jr	14:50.6	4:57/M
6	6	9374	Bennett Melone	76	St. Charles East	ינ sr	14:55.3	4:58/M
. 7	7	9820	WILLIAM HAUENSTEIN	88	Wheaton	jr	14:56.1	4:59/M
. ,	8	8869	Christian Knowlton	60	Plainfield South	ינ sr	14:56.5	4:59/M
9	9	9833	SEAN MAISON	88	Wheaton	sr	14:56.9	4:59/M
10	10	9828	JACOB KLUCKHOHN	88	Wheaton	jr	14:57.5	4:59/M
11	11	7887	Garrett Dixon	43	Monticello	ינ sr	14:58.2	4:59/M
12	12	9855	DAVID ZELLER	88	Wheaton	j r	15:01.7	5:00/M
13	13	9937	Daniel Klysh	89	York Community	jr	15:02.0	5:01/M
14	14	8084	Michael Madiol	47	Neuqua Valley	sr	15:03.9	5:01/M
15	15	8072	Chris Keeley	47	Neuqua Valley	sr	15:04.0	5:01/M
16	16	9806	Connor Zydek	87	Wheaton North	sr	15:04.3	5:01/M
. 17	17	6945	Dathan Maton	15	Glenwood High	sr	15:04.9	5:01/M
18	18	9371	Aidan King	76	St. Charles East	jr	15:05.1	5:02/M
19	19	8033	Nicholas Trattner	46	Naperville North	sr	15:06.2	5:02/M
20	(< 5)	9040	Negus Bogard	66	Robinson High	jr	15:06.5	5:02/M
21	20	7202	Ryan Buch	23	John Hersey High	sr	15:14.4	5:05/M
22	21	9009	Fiker Rosen	64	Quincy Senior High		15:15.6	5:05/M
23	22	9202	Ben Giblin	70	Sandburg	jr	15:15.9	5:05/M
24	23	9839	JARED PEASLEE	88	Wheaton	jr	15:16.0	5:05/M
25	24	9203	Will Giblin	70	Sandburg	jr	15:16.0	5:05/M
26	25	6946	Drey Maton	15	Glenwood High	sr	15:19.4	5:06/M
27	26	7221	Max Svienty	23	John Hersey High	jr	15:19.8	5:06/M
28	27	8002	Thomas Shilgalis	45	Naperville Central	sr	15:20.2	5:07/M
29	28	7407	Jack Gilboy	30	Lake Zurich High	so	15:20.4	5:07/M
30	29	6672	Thomas Leonard	8	Chicago Marist	jr	15:23.4	5:08/M
31	30	9229	Sam Rodriguez	70	Sandburg	jr	15:24.1	5:08/M
32	31	8050	Nicolas Dovalovsky	47	Neuqua Valley	so	15:27.4	5:09/M
33	32	7001	Justin Splitt	16	Grant	jr	15:28.4	5:09/M
. 34	33	9188	Nico Calderon	70	Sandburg	sr	15:30.3	5:10/M
35	34	9373	Zack Loomis	76	St. Charles East	so	15:30.7	5:10/M
36	35	7982	Jack McCowin	45	Naperville Central	sr	15:31.8	5:10/M
· 37	36	7937	Aaron Benson	45	Naperville Central	sr	15:32.6	5:11/M
38	37	8591	Richard Jacobo	55	Palatine	jr	15:32.9	5:11/M
39	38	6576	Paddy Furlong	4	Barrington High	jr	15:33.3	5:11/M
40	39	8022	Jake Allen	46	Naperville North	jr	15:33.4	5:11/M
41	40	8311	Nick Edwards	51	O'Fallon Township	so so	15:34.0	5:11/M
42	41	7666	Spencer Dzyacky	37	Loyola Academy	so	15:34.2	5:11/M
43	42	8068	Matthew Jett	47	Neuqua Valley	sr	15:34.5	5:11/M
. 44	43	8092	Michael O'Connor	47	Neuqua Valley	sr	15:35.0	5:12/M
45	44	7417	Jacob Myers	30	Lake Zurich High	so	15:35.0	5:12/M
46	45	6585	Gregory Van Hollen	4	Barrington High	Sr	15:35.0	5:12/M

Richard Spring XC Invitational Overall Finish List

Boys

<u>Place</u>	Score	Bib No	· Name	Tea	ım	<u>Grade</u>	<u>Time</u>	<u>Pace</u>
47	46	8352	Will VanAlstine	51	— O'Fallon Township		15:36.0	5:12/M
48	47	8663	Brody Blackwell	56	Pekin Community	sr sr	15:36.7	5:12/M
49	48	9414	Ryan Arnold	77	St. Charles North	jr	15:38.2	5:13/M
50	49	9304	Will Formea	73	Springfield High	sr	15:38.4	5:13/M
51	50	7468	Julian Higueros	31	Lane Tech	sr	15:39.0	5:13/M
52	51	7218	Colin Safford	23	John Hersey High	jr	15:39.4	5:13/M
53	52	8700	Chris Gilbert	57	Peoria Notre Dame	•	15:40.9	5:13/M
54	53	9378	Luke Schildmeyer	76	St. Charles East	so	15:41.8	5:14/M
55	54	9848	ETHAN SENG	88	Wheaton	jr	15:42.1	5:14/M
56	55	7168	Spencer Hielkema	22	Hononegah	sr	15:42.8	5:14/M
57	56	8028	McLean Griffin	46	Naperville North	sr	15:43.9	5:14/M
58	57	8250	Cooper Wilken	48	Normal University	sr	15:44.1	5:15/M
59	58	7621	John Stiglic	36	Lincoln-Way West	sr	15:44.4	5:15/M
60	59	8205	Dane Alexander	48	Normal University	sr	15:44.7	5:15/M
61	60	6823	Ryan Kredell	12	Geneva High	sr	15:44.8	5:15/M
62	61	8341	William Ray	51	O'Fallon Township	jr	15:45.1	5:15/M
63	62	6813	Ben Calusinski	12	Geneva High	so	15:45.2	5:15/M
64	63	6958	Graham Turk	15	Glenwood High	jr	15:45.6	5:15/M
65	64	8051	Nicholas Drechsler	47	Neuqua Valley	sr	15:47.2	5:16/M
66	65	6830	Valdis Slokenbergs	12	Geneva High	jr	15:47.3	5:16/M
67	66	9297	Kyle Boughter	73	Springfield High	jr	15:47.8	5:16/M
68	67	7211	Thomas McCarthy	23	John Hersey High	sr	15:51.3	5:17/M
69	68	9218	Griffin Lehnhardt	70	Sandburg	so	15:52.1	5:17/M
70	69	9375	Charles Murphy	76	St. Charles East	sr	15:52.6	5:17/M
71	70	7460	Jack Burns	31	Lane Tech	jr	15:52.7	5:17/M
72	71	6649	Dan Spellman	7	Br. Rice	sr	15:53.6	5:18/M
73	72	8818	Eddie Cintron	59	Plainfield East	sr	15:53.9	5:18/M
74	73	6572	Ben DeWeerdt	4	Barrington High	so	15:54.0	5:18/M
75 70	74 7-	9940	Michael Moriarity	89	York Community	jr	15:54.3	5:18/M
76 .	75 70	8885	Timmy Wade	60	Plainfield South	sr	15:55.0	5:18/M
77 70	76	9942	Brian Pratt	89	York Community	jr	15:56.2	5:19/M
78 70	77 70	8577	Joe Ahlgrim	55	Palatine	sr	15:56.5	5:19/M
79	78 70	8878	James Sottosanto	60	Plainfield South	sr	15:57.1	5:19/M
80 84	79	7459	Frank Burke-Olson Jonathon Zambo	31	Lane Tech	sr	15:57.3	5:19/M
81 82	80 81	8542 9422	Ben Cook	54 77	Oswego High St. Charles North	sr :-	15:58.5	5:19/M
83	82	9276	Evan Jamrozy	72		jr i•	15:58.6	5:19/M
84	83	9030	Elijah Hall	65	Shepard Rantoul Township	jr or	16:00.0 16:00.2	5:20/M 5:20/M
85	84	8995	Kyle Bell	63	Providence	sr	16:00.2	5.20/M
86	85	8125	Spencer Teske	47	Neuqua Valley	sr sr	16:01.4	5:20/M
87	(< 5)	7395	Ethan Breen	29	Lake View High	sr	16:02.1	5:21/M
88	86	8339	Jacob Ramirez	51	O'Fallon Township		16:02.4	5:21/M
89	87	7667	lan Gallo .	37	Loyola Academy	sr	16:03.4	5:21/M
90	88	7682	Zachary Swanson	37	Loyola Academy	sr	16:03.6	5:21/M
91	89	9238	Ismail Tineh	70	Sandburg	so	16:04.1	5:21/M
92	90	9768	Josh Gorup	87	Wheaton North	jr	16:04.4	5:21/M
			•			•		

Race Date September 15, 2018

Richard Spring XC Invitational Overall Finish List

Boys

	Place	Score	Bib No	<u>Name</u>	Tea	ım	Grade	Time	<u>Pace</u>
	93	91	8581	lan Cameron	55	Palatine	jr	16:04.5	5:21/M
	93 94	91 92	8323	Brendan Krell	51	O'Fallon Township	-	16:05.4	5:22/M
		92 93	8584	Andrew Duran	55	Palatine	jr	16:06.7	5:22/M
	95 oc				89	York Community	jr jr	16:06.7	5.22/M
٠	96 07	94	9932	Johnny Brennan		· · · · · · · · · · · · · · · · · · ·	•	16:07.3	5.22/M
	97	95 06	7402	Adam Cupples	30	Lake Zurich High	jr - or	16:07.6	5.22/M
	98	96 07	6546	Grant Wright	3	Amos Alonzo Stage Palatine	-	16:07.6	5.22/M
•	99	97	8608	Luke Sauerland	55. 87	Wheaton North	sr :-	16:07.7	5.22/M
	100	98	9800	Lucas Urchell			jr :-		5.22/M
	101	99	7793	Ray Ure	41	Maine West High	jr 	16:07.9 16:09.7	
	102	100	8864	Austin Ivec	60	Plainfield South	sr	16:08.7	5:23/M
	103	(< 5)	9458	Isiah McCune	78	St. Joseph-Ogden		16:09.2	5:23/M
	104	101	9588	Julian Deleon	84	West Aurora High	sr	16:09.6	5:23/M
	105	102	6579	Matt Hargrave	4	Barrington High	SO	16:10.2	5:23/M
	106	103	9787	Will Roth	87	Wheaton North	so	16:10.5	5:23/M
	107	104	8233	Jackson McClure	48	Normal University	sr	16:10.7	5:23/M
	108	105	8004	Patrick Spisak	45	Naperville Central	•	16:11.2	5:24/M
	109	106	7186	Andrew Wilson	22	Hononegah	sr	16:11.2	5:24/M
	110	107	7990	Nethan Ramachandran	45	Naperville Central	jr	16:11.3	5:24/M
	111	108	7462	Jon Cattan	31	Lane Tech	sr	16:12.0	5:24/M
	112	(< 5)	6510	tony Delira	2	Alcott college prep		16:13.0	5:24/M
	113	109	9590	Jaron Gollwitzer	84	West Aurora High	sr	16:13.5	5:24/M
	114	110	8509	Jacob Bohnert	54	Oswego High	jr	16:14.0	5:25/M
	115	111	7457	Jonathon Archer	31	Lane Tech	SO .	16:15.2	5:25/M
	116	112	6589	Luke Jennes	5	Bartlett	jr	16:15.7	5:25/M
	117	113	9603	Jackson Morrill	84	West Aurora High	jr	16:16.5	5:25/M
	118	114	6616	Gabe Martinez	6	Bismarck Henning	jr	16:17.0	5:26/M
	119	115	7673	Eli Miller	37	Loyola Academy	sr	16:17.1	5:26/M
	120	116	8905	Steven Melin	61	Pleasant Plains	sr	16:17.2	5:26/M
	121	117	6581	Michael Hendrickson	4	Barrington High	Sr	16:17.5	5:26/M
	122	118	8445	Garrett Minich	52	Oak Park & River	sr	16:17.6	5:26/M
	123	119	6695	Colby Johnson	9	Dee-Mack High	jr	16:17.7	5:26/M
	124	120	9377	Johnny Olenek	76	St. Charles East	jr	16:18.8	5:26/M
	125	121	6570	Aayush Agarwal	4	Barrington High	sr	16:19.3	5:26/M
٠	126	122	7214	Connor Oiler	23	John Hersey High	fr	16:19.6	5:26/M
	127	123	6951	Cooper Peterson	15	Glenwood High	sr	16:20.4	5:27/M
	128	124	6723	Bradley Brodsky	10	Deerfield	sr	16:20.7	5:27/M
•	129	125	8877	Jake Schoo	60	Plainfield South	sr	16:21.1	5:27/M
	130	126	9605	Will Nicholas	84	West Aurora High		16:21.4	5:27/M
	131	127	7952	Jacob Frederick	45	Naperville Central		16:21.8	5:27/M
	132	128	7467	Nicholas Gloss	31	Lane Tech	jr	16:22.0	5:27/M
	133	129	7410	Patrick Hart	30	_	jr	16:22.7	5:27/M
	134	130	8706	Mickey Lawless	57	Peoria Notre Dam	e sr	16:23.4	5:28/M
	135	131	6814	Kellen Cesarone	12	•	sr	16:23.4	5:28/M
	136	132	8871	Will Lathrop	60	Plainfield South	sr	16:24.2	5:28/M
	137	133	8996	Jimmy Grill	63	Providence	sr	16:24.8	5:28/M
τ	138	134	8906	Braden Moore	61	Pleasant Plains	jr	16:25.1	5:28/M

Richard Spring XC Invitational Overall Finish List

Boys

<u>Place</u>	Score	Bib No	<u>Name</u>	Tea	ı <u>m</u>	<u>Grade</u>	<u>Time</u>	<u>Pace</u>
139	135	9950	Will Yasdick	89	York Community	jr	16:26.6	5:29/M
140	136	7972	Seth Klein-Collins	45	Naperville Central	sr	16:26.7	5:29/M
141	137	9427	Noah Eng	77	St. Charles North	so	16:26.8	5:29/M
142	138	7899	Luke Sokolowski	43	Monticello	so	16:26.9	5:29/M
143	139	7464	Tommy Donohoe	31	Lane Tech	jr	16:28.2	5:29/M
144	140	9511	Abraham Zelchenko	81	U-High	sr	16:28.3	5:29/M
145	141	8027	Ignacio Gamboa	46	Naperville North	sr	16:29.2	5:30/M
146	142	9804	Mauricio Xochitecal	87	Wheaton North	jr	16:30.0	5:30/M
147	143	8221	Alex Hess	48	Normal University	jr	16:30.1	5:30/M
148	144	8538	Kole Schramm	54	Oswego High	jr	16:30.5	5:30/M
149	145	9197	Connor Devlin	70	Sandburg	sr	16:30.8	5:30/M
150	146	8533	Nathan Miller	54	Oswego High	sr	16:31.7	5:30/M
151	147	6869	Aidan Ihms	13	Glenbard East H.S	. jr	16:31.7	5:30/M
152	148	8530	Brady Mello	54	Oswego High	sr	16:32.6	5:31/M
153	149	7185	Dominick Welte	22	Hononegah	jr	16:32.7	5:31/M
154	150	8780	Austin Emrath	58	Plainfield Central	jr	16:33.5	5:31/M
155	151	9435	Kaden Kirby	77	St. Charles North	jr	16:33.7	5:31/M
156	152	6590	Sam Jennes	5	Bartlett	jr	16:34.3	5:31/M
157	153	7608	Nolan Krol	36	Lincoln-Way West	jr	16:34.5	5:31/M
158	154	8246	Sean Supan	48	Normal University	sr	16:35.3	5:32/M
159	155	9782	Joseph Parker	87	Wheaton North	jr	16:36.1	5:32/M
160	156	8291	Matt Coath	50	Notre Dame	sr	16:36.8	5:32/M
161	157	7593	Ryan Bobby	36	Lincoln-Way West	so	16:37.7	5:32/M
162	158	9313	Zach Kinison	73	Springfield High	sr	16:37.7	5:32/M
163	159	8670	Seth Kasinger	56	Pekin Community	jr	16:38.1	5:33/M
164	160	8285	Aidan Dunaway	49	Northridge prep	sr	16:38.3	5:33/M
165	161	9606	Nicholas Rivera	84	West Aurora High	sr	16:38.6	5:33/M
166	162	8023	Griffin Blecke	46	Naperville North	sr	16:38.8	5:33/M
167	163	7612	William Motto	36	Lincoln-Way West	sr	16:38.9	5:33/M
168	164	8814	Emmanuel Angomas	59	Plainfield East	sr	16:39.3	5:33/M
169	165	9275	Dalvin Humphrey	72	Shepard	sr	16:39.8	5:33/M
170	166	9005	Noah Fleer	64	Quincy Senior High		16:41.0	5:34/M
171	167	8032	Josh Tong	46	Naperville North	jr	16:41.3	5:34/M
172	168	7207	Josh Harden	23	John Hersey High	sr	16:41.4	5:34/M
173	169	9328	Ryan Waldinger	73	Springfield High	sr	16:42.3	5:34/M
174	170	9448	Toby Strader	77	St. Charles North	jr	16:43.6	5:34/M
175	171	7176	Braden Meyers	22	Hononegah	sr	16:43.7	5:34/M
176	172	8907	Otis Sanders	61	Pleasant Plains	sr	16:43.8	5:34/M
177	173	8290	Brian Walsh	49	Northridge prep	sr	16:45.2	5:35/M
178	174	7888	Morgan Dixon	43	Monticello	SO :	16:45.4	5:35/M
179	175	6730	Ben Kraemer	10	Deerfield	jr :-	16:45.6	5:35/M
180 181	176 177	9063	Grant Sarnowski	68	Sacred	jr :-	16:45.9	5:35/M
181 182	177 178	9938 7880	Luke Montgomery	89 43	York Community	jr	16:46.4	5:35/M
183	179	9443	Josh Baysore Patrick Obernesser		Monticello St. Charles North	so ir	16:46.6	5:35/M
184	180	7138	Tim Rudolph	77 21	Hinsdale South	jr sr	16:48.6	5:36/M
104		1 130	rim Rudoipii	۲ ۱	i iii isuale Suulii	sr	16:48.8	5:36/M

Richard Spring XC Invitational Overall Finish List

Boys

<u>Place</u>	<u>Score</u>	Bib No	<u>Name</u>	Tea	<u>ım</u>	<u>Grade</u>	<u>Time</u>	<u>Pace</u>
185	181	7885	Keegan Davis	43	Monticello	sr	16:48.8	5:36/M
186	182	9305	Sam Forness	73	Springfield High	jr	16:49.0	5:36/M
187	183	8862	Cody Gleim	60	Plainfield South	jr	16:49.7	5:36/M
. 188	184	6595	Alan Michalek	5	Bartlett	sr	16:50.3	5:37/M
189	185	9525	Jeremie Bokata	82	Urbana High	jr	16:50.3	5:37/M
190	186	6636	Tommy Gleeson	7	Br. Rice	sr	16:50.3	5:37/M
191	187	8773	Tommy Adelmann	58	Plainfield Central	so	16:50.5	5:37/M
192	188	9751	Finn Askin	87	Wheaton North.	sr	16:50.9	5:37/M
193	189	8349	David Tady	51	O'Fallon Township	jr	16:51.2	5:37/M
194	190	9686	Rikson Naway	85	West Chicago High	n sr	16:51.2	5:37/M
195	191	9503	Nicky Edwards-Levin	81	U-High	so	16:51.6	5:37/M
196	192	7615	Reyes Nicolas	36	Lincoln-Way West	so	16:51.6	5:37/M
197	193	9718	Nate Bierly	86	Wheaton Academy	/ jr	16:52.3	5:37/M
198	194	6944	Thomas Herbst	15	Glenwood High	so	16:52.8	5:37/M
199	195	9029	Jonathan Gossett	65	Rantoul Township	jr	16:53.3	5:38/M
200	196	7730	Bryson Keeble	39	Mahomet-Seymou	r sr	16:54.1	5:38/M
201	197	8592	Andrew Johns	55	Palatine	so	16:54.7	5:38/M
202	198	9273	James Greene	72	Shepard	jr	16:55.8	5:38/M
203	199	9510	Luke Sikora	81	U-High	jr	16:56.2	5:39/M
204	200	6955	Cameron Smith	15	Glenwood High	so	16:57.6	5:39/M
205	201	8665	Bennett Custer	56	Pekin Community	sr	16:57.8	5:39/M
206	202	7058	Devon Butler	18	Heyworth High	sr	16:57.9	5:39/M
207	203	6983	Ryan Bishop	16	Grant	jr	16:58.3	5:39/M
208	204	8720	David Robison	57	Peoria Notre Dame	e jr	16:58.4	5:39/M
209	205	7430	Lukas Troutman	30	Lake Zurich High	sr	16:58.5	5:39/M
210	206	9001	Brock O'Neill	63	Providence	so	16:58.7	5:39/M
211	207	9283	Miguel Mora	72	Shepard	so	16:59.4	5:40/M
212	208	9012	Jacob Spooner	64	Quincy Senior Hig	h sr	16:59.5	5:40/M
213	209	8429	Jack Blatchford	52	Oak Park & River	jr	16:59.9	5:40/M
214	210	9697	Yassine Yakhoub	85	West Chicago High	h sr	17:00.2	5:40/M
215	211	6578	Trevor Giampa	4	Barrington High	jr	17:00.2	5:40/M
216	212	9425	Jack Dorrance	77	St. Charles North	sr	17:00.5	5:40/M
217	213	6735	Brett Needelman	10	Deerfield	· sr	17:02.0	5:41/M
. 218	214	8664	Jonny Blanchard	56	Pekin Community	fr	17:02.0	5:41/M
219	215	7273 ·	George Zavala	25	Joliet Central	sr	17:02.1	5:41/M
220	216	8026	Sasha Dresbach	46	Naperville North	sr	17:02.5	5:41/M
· 221	217	8210	CJ Bruns	48	Normal University	sr	17:02.9	5:41/M
222	218	6591	Isaac Johnson	5	Bartlett	sr	17:03.4	5:41/M
223	219	7883	Ryan Bright	43	Monticello	sr	17:03.7	5:41/M
224	220	7313	Julian Rosenbach	26	Joliet West	jr	17:04.4	5:41/M
225	221	9688	Peter Osieiski	85	West Chicago Hig	-	17:04.6	5:41/M
226	222	8298	Patrick Reinhofer	50	Notre Dame	sr	17:04.7	5:41/M
227	223	9618	Calvin Watts	84	West Aurora High	sr	17:04.7	5:41/M
228	224	7790	Jonathan Kang	41	Maine West High	jr	17:05.5	5:42/M
229	225	8999	John Morrison	63	Providence	sr	17:05.7	5:42/M
230	226	7165	Josh Crull	22	Hononegah	sr	17:07.2	5:42/M
					-			

Final Team Results

Boys F/S Boys

								•
			0	Overall	Cumulative		Cumulative	Time
•	Bib No	<u>Name</u>	<u>Grade</u>	<u>Place</u>	<u>Place</u>	<u>Time</u>	<u>Time</u>	<u>Back</u>
Т	eam -	89 York Community	High Sc	hool	Finish Positio	n - 1		
	Team	Score (places):44				Avera	ge Time: 15:	55.6
1	9934	Colin Hill	so	2	2	15:26.0	15:26.0	0:00.0
2	9931	Thomas Braun	so	5	7	15:52.1	31:18.1	0:26.0
3	9949	Mickey Vreeland	so	6	13	15:54.9	47:13.1	0:28.8
4	9930	Sam Ayers	so	8	. 21	15:59.1	1:03:12.2	0:33.0
5	9945	Eric Rutherford	fr	23	44	16:25.9	1:19:38.1	0:59.9
6	9933	Jackson Geiger	fr	(37)	(81)	16:37.2	1:36:15.4	1:11.2
7	9944	David Rosario	so	(75)	(156)	17:07.6	1:53:23.1	1:41.6
T	eam -	47 Neuqua Valley		•	Finish Positio	n - 2		
	Team	Score (places):89				Avera	ge Time: 16:	16.3
1	8055	Vasant Fong	so	7	7	15:56.2	15:56.2	0:00.0
2	8036	Leif Anderson	so	17	24	16:16.2	32:12.5	0:19.9
3	8067	Brian Jett	so	18	42	16:16.7	48:29.3	0:20.4
4	8064	Ryan Horn	so	19	61	16:20.7	1:04:50.0	0:24.4
5	8087	Luke Mennecke	so	28	89	16:31.5	1:21:21.6	0:35.2
6	8121	Luke Suman	so	(54)	(143)	16:53.1	1:38:14.8	0:56.8
· 7	8115	Stephen Smilie	so	(72)	(215)	17:06.6	1:55:21.4	1:10.3
T	eam -	46 Naperville North	,		Finish Positio	n - 3		
	Team	Score (places):112				Average Time: 16:18		
1	8031	gabriel ryan	fr	4	4	15:51.9	15:51.9	0:00.0
2	8025	chase burrell	so	10	14	16:00.4	31:52.3	0:08.5
3	8030	Tommy Paltzer	SO	15	29	16:14.8	48:07.2	0:22.9
4	8034	Nick Williiams	so	38	67	16:37.9	1:04:45.1	0:46.0
5	8024	harrison boelke	fr	45	112	16:45.2	1:21:30.3	0:53.3
6	8021	sulayman ahmed	fr	(109)	(221)	17:32.0	1:39:02.4	1:40.1
T	eam -	88 Wheaton Warren	/ille Sou	th H.S.	Finish Positio	n - 4		
	Team	Score (places):148				Avera	ge Time: 16:	29.6
1	9816	ALEXANDER GAZAREK	so	14	14	16:14.2	16:14.2	0:00.0
2	9837	MACABOBBY MICHAEL	fr	16	30	16:15.2	32:29.4	0:00.9
3	9841	CARSON REWISKI	so	24	54	16:26.5	48:55.9	0:12.3
4	9818	GABRIEL HAM	so	32	86	16:34.2	1:05:30.1	0:20.0
5	9831	MATTHEW LIFKA	so	62	148	16:58.0	1:22:28.2	0:43.8
6	9814	ROWAN FAHEY	so	(63)	(211)	16:59.3	1:39:27.6	0:45.1
7	9846	CHARLIE SANDERS	sọ	(135)	(346)	17:48.4	1:57:16.0	1:34.2
			•		` '			

Final Team Results

Boys F/S Boys

				Overell	O		Cumulative	Time
	Bib No	<u>Name</u>	<u>Grade</u>	Overall <u>Place</u>	Cumulative <u>Place</u>	<u>Time</u>	<u>Time</u>	Time <u>Back</u>
т		76 St. Charles East			Finish Positio	n - 5	٠.	
					1 1111011 1 001110	_	ao Timo: 16.	10.7
	ream .	Score (places):157				Avera	ge Time: 16:	19.7
1	9380	Micah Wilson	fr	1	1	15:24.1	15:24.1	0:00.0
2	9376	Connor Murphy	so	9	10	16:00.2	31:24.4	0:36.1
3	9369	Matt Connell	so	21	31	16:22.9	47:47.3	0:58.8
4	9379	Tyler Tobin	so	34	65	16:35.1	1:04:22.4	1:10.9
5	9381	Joseph Xotla	fr	92	157	17:16.4	1:21:38.9	1:52.3
6	9370	Michael Delsignore	so	(120)	(277)	17:39.9	1:39:18.8	2:15.7
T	eam -	45 Naperville Centra			Finish Positio	n - 6		•
•	Team	Score (places):233				Avera	ge Time: 16:	46.8
1	7969	Brandon Kamp	so	20	20	16:22.5	16:22.5	0:00.0
2	8003	Benjamin Smith	so	39	59	16:43.6	33:06.1	0:21.1
3	7970	Nicholas Keeling	fr	43	102	16:44.8	49:51.0	0:22.3
4	7963	Samir Hussain	 fr	65	167	17:00.8	1:06:51.8	0:38.3
5	8011	Paul Villasenor	fr	66	233	17:02.3	1:23:54.1	0:39.8
6	7956	Stelios Gerousis	so	(86)	(319)	17:12.3	1:41:06.4	0:49.8
7	8014	Christopher Wang	so.	(100)	(419)	17:28.2	1:58:34.7	1:05.7
T	eam -	4 Barrington High S	chool		Finish Positio	n - 7		
	Team	Score (places):267				Avera	ge Time: 16:	49.8
_	0575	F. tono	e .		40	40.40.0	40.40.0	0.00.0
1	6575	Joey Furlong	fr	13	13	16:10.2	16:10.2	0:00.0
2	6584	Logan Skidmore	so	47	60	16:46.4	32:56.7	0:36.1
3	6574	Jack Fitzpatrick	SO	67	127	17:02.5	49:59.2	0:52.2
4	6586	Greigh Wells	SO	69	196	17:04.4	1:07:03.6	0:54.1
5	6569	Grant Ackard	so	71	267	17:05.7	1:24:09.3	0:55.4
6	6580	Carter Hart	so	(117)	(384)	17:39.0	1:41:48.3	1:28.7
7	6577	Blake Garrells	so	(133)	(517)	17:48.0	1:59:36.3	1:37.7
T	eam -	37 Loyola Academy			Finish Positio	n - 8		
	Team	Score (places):313				Avera	ge Time: 16:	54.5
1	7684	Spencer Werner	fr	11	11	16:03.8	16:03.8	0:00.0
2	7680	Michael Solmos	so	30	41	16:33.6	32:37.4	0:29.7
3	7672	Cameron Matejka	so	61	102	16:57.0	49:34.5	0:53.2
4	7668	Jack Garrigus	so	82	184	17:11.3	1:06:45.9	1:07.5
5	7676	Daniel Riordan	so .	129	313	17:46.9	1:24:32.8	1:43.1
. 6	7679	Seichi Shinozaki	fr	(260)	(573)	19:11.9	1:43:44.8	3:08.1
7	7670	Matt Hjorth	fr	(287)	(860)	19:47.2	2:03:32.1	3:43.4

Final Team Results

Boys F/S Boys

	Dib No. Nome	<u>Grade</u>	Overall <u>Place</u>	Cumulative Place	<u>Time</u>	Cumulative <u>Time</u>	Time <u>Back</u>
	Bib No Name					IIIIC	Daux
T	eam - 23 John Hersey High	n Schoo		Finish Positio	n - 9		
	Team Score (places):331				Avera	ge Time: 17:	01.6
1	7201 Quinn Born	sọ	29	29	16:32.9	16:32.9	0:00.0
2	7209 Luke Linscott	so	36	65	16:36.4	33:09.4	0:03.5
3	7208 Remy Jankusky	so	57	122	16:56.1	50:05.6	0:23.2
4	7223 Luis Vazquez	so	103	225	17:30.8	1:07:36.4	0:57.9
5	7219 Sean Safford	fr	106	331	17:31.6	1:25:08.0	0:58.7
6	7210 Ethan Marunde	so	(126)	(457)	17:44.4	1:42:52.5	1:11.5
7	7216 Nick Paraskevas	so	(197)	(654)	18:23.3	2:01:15.9	1:50.4
T	eam - 10 Deerfield			Finish Positio	n - 10		
	Team Score (places):336				Avera	ge Time: 17:	02.1
1	6738 Josh Puyear	so	53	53	16:53.0	16:53.0	0:00.0
2	6731 Eric Lakemaker	fr	55	108	16:55.3	33:48.3	0:02.2
3	6720 Cole Bernstein	fr	64	172	16:59.9	50:48.3	0:06.8
4	6727 Charlie Hart	so	76 .	248	17:07.9	1:07:56.2	0:14.8
5	6737 Andrew Osborn	so	88	336	17:14.2	1:25:10.4	0:21.1
6	6721 Ryan Bernstein	fr	(91)	(427)	17:16.0	1:42:26.5	0:22.9
7	6740 Ben Zamler	so	(229)	(656)	18:52.4	2:01:18.9	1:59.3
T	eam - 70 Sandburg			Finish Positio	n - 11		
	Team Score (places):353				Avera	ge Time: 17:	03.3
1	9232 Tommy Sieczkowski	so	35	35	16:35.5	16:35.5	0:00.0
2	9183 Ahmad Alhayek	SO	44	79	16:45.2	33:20.7	0:09.6
3	9206 Indiana Hauter	so	80	159	17:10.0	50:30.7	0:34.5
4	9219. Sean Marquardt	fr	89	248	17:14.4	1:07:45.1	0:38.8
5	9192 Naail Chaudhry	SO	105	353	17:31.4	1:25:16.5	0:55.8
6	9223 Michael Molloy	so	(118)	(471)	17:39.1	1:42:55.7	1:03.6
7	9194 Jacob Coleman	so	(125)	(596)	17:42.5	2:00:38.3	1:07.0
7	Team - 31 Lane Tech	•		Finish Positio	n - 12		
	Team Score (places):378				Avera	ge Time: 17:	.08.5
1	7472 Aidan Pacius	so	58	58	16:56.4	16:56.4	0:00.0
2	7463 Denys Chelak	so	60	118	16:56.8	33:53.3	0:00.3
3	7461 Theo Canji	so	73	191	17:06.8	51:00.2	0:10.3
4	7473 Declan Toomey	so	85	276	17:12.2	1:08:12.5	0:15.8
5	7458 Isaac Blender	so	102	378	17:30.2	1:25:42.7	0:33.7
6	7471 Adam Neale	so	(110)	(488)	17:34.2	1:43:16.9	0:37.7
7	7466 Zach Genin	so	(156)	(644)	17:59.0	2:01:16.0	1:02.5

Final Team Results

Boys

	Bib No	<u>Name</u>	<u>Grade</u>	Overall Place	Cumulative <u>Place</u>	<u>Time</u>	Cumulative <u>Time</u>	Time <u>Back</u>
Т	eam -	30 Lake Zurich High	School		Finish Positio	n - 13		
		Score (places):502				Avera	ge Time: 17:	20.7
1	7416	Jack Mason	so	31	31	16:34.0	16:34.0	0:00.0
2	7419	Oscar Phillips	so	40	71	16:43.7	33:17.7	0:09.6
3	7401	Danny Burns	fr	46	117	16:45.2	50:03.0	0:11.2
4	7413	Kevin Loftus	fr	190	307	18:18.8	1:08:21.8	1:44.8
5	7421	Josh Ripoli	so	195	502	18:21.7	1:26:43.6	1:47.7
6	7415	Aidan Markiewicz	fr	(247)	(749)	19:04.9	1:45:48.6	2:30.9
7	7403	Spencer Ejupi	so	(275)	(1024)	19:24.8	2:05:13.4	2:50.7
T	eam -	54 Oswego High Sch	nool		Finish Positio	n - 14		
•	Team	Score (places):543				Avera	ge Time: 17:	29.4
1	8517	Owen Erickson	so	42	42	16:44.4	16:44.4	0:00.0
2	8524	John Harshberger	so	79	121	17:09.3	33:53.8	0:24.9
3 .	8528	Colby Lee	fr	112	233	17:35.6	51:29.4	0:51.1
4	8516	Balin Doud	fr	138	371	17:49.1	1:09:18.5	1:04.6
5	8527	Logan Kunkle	so	. 172	543	18:08.8	1:27:27.4	1:24.3
6	8518	Jacob Everix	so	(199)	(742)	18:24.2	1:45:51.6	1:39.7
7	8513	Jacob Christopherson	so	(237)	(979)	18:54.9	2:04:46.6	2:10.4
T	eam -	39 Mahomet-Seymo	ur High	School	Finish Positio	n - 15		
•	Team	Score (places):545				Avera	ge Time: 17	26.8
1	7736	Jonah Singer	fr	25	25	16:26.5	16:26.5	0:00.0
2	7732	Kyle Nofziger	fr	27	52	16:26.8	32:53.4	0:00.3
3	7734	Joseph Scheele	fr	51	103	16:50.0	49:43.4	0:23.5
4	7738	Joe Taylor	so	171	274	18:08.2	. 1:07:51.7	1:41.7
5	7741	Josh Wilcoski	fr	271	545	19:22.6	1:27:14.4	2:56.1
6	7727	Taylor Fan	fr	(284)	(829)	19:42.8	1:46:57.2	3:16.2
7	7735	Avery Seaman	fr	(317)	(1146)	20:37.6	2:07:34.8	4:11.1
T	eam -	60 Plainfield South	Cougars	5	Finish Position	n - ·16		
	Team	Score (places):563	•			Avera	ge Time: 17	:34.4
1	8863	Matthew Graham	so	74	74	17:07.1	17:07.1	0:00.0
2	8865	Matthew Jalcovick	so	97	171	17:25.2	34:32.4	0:18.1
3	8866	Riley Jepsen	so	113	284	17:36.3	52:08.7	0:29.2
4	8882	Grant Trentz	so	130	414	17:47.0	1:09:55.7	0:39.8
5	8855	Scott Crabb	fr	149	563	17:56.2	1:27:51.9	0:49.1
6	8881	Amari Townsend	so	(176)	(739)	18:10.6	1:46:02.6	1:03.5
7	8876	Mathhew Pierson	so	(184)	(923)	18:15.8	2:04:18.4	1:08.6

Richard Spring XC Invitational Overall Finish List

Boys

Place	Score	Bib No	Name	Tea	ım (<u>Grade</u>	<u>Time</u>	<u>Pace</u>
1	1	9380	Micah Wilson	76	St. Charles East	fr	15:24.1	5:08/M
2	2	9934	Colin Hill	89	York Community	so	15:26.0	5:09/M
3	3	7256	Jay Dworak	25	Joliet Central	so	15:46.1	5:15/M
4	4	8031	gabriel ryan	46	Naperville North	fr	15:51.9	5:17/M
5	5	9931	Thomas Braun	89	York Community	so	15:52.1	5:17/M
6	6	9949	Mickey Vreeland	89	York Community	so	15:54.9	5:18/M
7	7	8055	Vasant Fong	47	Neuqua Valley	so	15:56.2	5:19/M
8	(< 5)	9488	Chris Cherry	80	Taylorville	so	15:57.8	5:19/M
9	8	9930	Sam Ayers	89	York Community	so	15:59.1	5:20/M
10	9	9376	Connor Murphy	76	St. Charles East	so	16:00.2	5:20/M
11	10	8025	chase burrell	46	Naperville North	so	16:00.4	5:20/M
12	11	7684	Spencer Werner	37	Loyola Academy	fr	16:03.8	5:21/M
13	12	6996	Colton Romig	16	Grant	so	16:07.2	5:22/M
14	13	6575	Joey Furlong	4	Barrington High	fr	16:10.2	5:23/M
15	14	9816	ALEXANDER GAZAREK	88	Wheaton	so	16:14.2	5:25/M
16	15	8030	Tommy Paltzer	46	Naperville North	so	16:14.8	5:25/M
17	16	9837	MACABOBBY MICHAEL	88	Wheaton	fr	16:15.2	5:25/M
18	17	8036	Leif Anderson	47	Neuqua Valley	so	16:16.2	5:25/M
19	18	8067	Brian Jett	47	Neuqua Valley	SO	16:16.7	5:25/M
20	19	8064	Ryan Horn	47	Neuqua Valley	SO	16:20.7	5:27/M
21	20	7969	Brandon Kamp	45	Naperville Central	so	16:22.5	5:27/M
22	21	9369	Matt Connell	76	St. Charles East	SO	16:22.9	5:27/M
23	22	7144	Julian Watson	21	Hinsdale South	so	16:24.1	5:28/M
24	23	9945	Eric Rutherford	89	York Community	fr	16:25.9	5:28/M
25	24	9841	CARSON REWISKI	88	Wheaton	SO	16:26.5	5:29/M
26	25	7736	Jonah Singer	39	Mahomet-Seymour		16:26.5	5:29/M
27	26	8431	Eamon Cavanaugh	52	Oak Park & River	so	16:26.8	5:29/M
28	27	7732	Kyle Nofziger	39	Mahomet-Seymou		16:26.8	5:29/M
29	28	8087	Luke Mennecke	47	Neuqua Valley	SO	16:31.5	5:30/M
30	29	7201	Quinn Born	23	John Hersey High	so	16:32.9	5:31/M
31	30	7680	Michael Solmos	37	Loyola Academy	SO	16:33.6	5:31/M
32	31	7416	Jack Mason	30	Lake Zurich High	SO	16:34.0	5:31/M
33 .	32	9818	GABRIEL HAM Nathen Jorgensen	88 28	Wheaton Lake Park	SO 5-	16:34.2	5:31/M
34 35	33 34	7379 9379	Tyler Tobin	76	St. Charles East	fr	16:34.3 16:35.1	5:31/M 5:32/M
36	3 4 35	9232	Tommy Sieczkowski	70	Sandburg	SO SO	16:35.5	5:32/M
30 37	36	7209	Luke Linscott	23	John Hersey High	so so	16:36.4	5:32/M
38	37	9933	Jackson Geiger	89	York Community	fr	16:37.2	5:32/M
39	38	8034	Nick Williams	46	Naperville North	so ·	16:37.9	5:32/M
40	39	8003	Benjamin Smith	45	Naperville Central	so	16:43.6	5:34/M
41	40	7419	Oscar Phillips	30	Lake Zurich High	so	16:43.7	5:34/M
42	41	9457	Brandon Mattsey	78	St. Joseph-Ogden	so	16:44.3	5:35/M
43	42	8517	Owen Erickson	54	Oswego High	so	16:44.4	5:35/M
44	43	7970	Nicholas Keeling	45	Naperville Central	fr	16:44.8	5:35/M
45	44	9183	Ahmad Alhayek	70	Sandburg	so ·	16:45.2	5:35/M
46	45	8024	harrison boelke	46	Naperville North	fr	16:45.2	5:35/M
					•			

Kichara Spring XC invitational

Overall Finish List

Boys

	<u>Place</u>	<u>Score</u>	Bib No	<u>Name</u>	Tea	<u>ım</u>	<u>Grade</u>	<u>Time</u>	<u>Pace</u>
	47	46	7401	Danny Burns	30	Lake Zurich High	fr	16:45.2	5:35/M
	48	47	6584	Logan Skidmore	4	Barrington High	so	16:46.4	5:35/M
	49	48	6882	Alec Palmeri	13	Glenbard East H.S	i. fr	16:47.8	5:36/M
	50	49	7517	Wilson Georges	33	Limestone High	fr	16:48.1	5:36/M
•	51	50	6630	Eddie Burke	7	Br. Rice	so	16:48.3	5:36/M
	52	51	7734	Joseph Scheele	39	Mahomet-Seymou		16:50.0	5:37/M
	53	52	9807	Ryan Zydek	87	Wheaton North	fr	16:50.4	5:37/M
	54	53	6738	Josh Puyear	10	Deerfield	so	16:53.0	5:38/M
	55	54	8121	Luke Suman	47	Neuqua Valley	so	16:53.1	5:38/M
	56	55	6731	Eric Lakemaker	10	Deerfield	fr	16:55.3	5:38/M
	57	56	8601	Thomas O'Sullivan	55	Palatine	fr	16:55.5	5:38/M
	58	57	7208	Remy Jankusky	23	John Hersey High	so	16:56.1	5:39/M
	59	58	7472	Aidan Pacius	31	Lane Tech	so	16:56.4	5:39/M
	60	59	6690	John Blumeyer	9	Dee-Mack High	so	16:56.5	5:39/M
	61	60	7463	Denys Chelak	31	Lane Tech	SO	16:56.8	5:39/M
	62	61	7672	Cameron Matejka	37	Loyola Academy	so	16:57.0	5:39/M
	63	62	9831	MATTHEW LIFKA	88	Wheaton	so	16:58.0	5:39/M
	64	63	9814	ROWAN FAHEY	88	Wheaton	so	16:59.3	5:40/M
	65	64	6720	Cole Bernstein	10	Deerfield	fr	16:59.9	5:40/M
	66	65	7963	Samir Hussain	45	Naperville Central	fr	17:00.8	5:40/M
	67	66	8011	Paul Villasenor	45	Naperville Central		17:02.3	5:41/M
	68	67	6574	Jack Fitzpatrick	4	Barrington High	so	17:02.5	5:41/M
	69 70	68	6950	Aidan Peterson	15	Glenwood High	so	17:02.7	5:41/M 5:41/M
	70	69 70	6586	Greigh Wells	4	Barrington High	so	17:04.4 17:05.1	5:41/M 5:42/M
	71 72	70 71	9303 6569	Luke Flesner Grant Ackard	73 4	Springfield High	so	17:05.1 17:05.7	5:42/M
		71 72	8115		47	Barrington High Neuqua Valley	SO SO	17:06.6	5:42/M
	73 74	72 73	7461	Stephen Smilie Theo Canji	31	Lane Tech	so so	17:06.8 17:06.8	5:42/M
	74 75	73 74	8863	Matthew Graham	60	Plainfield South	SO SO	17:07.1	5:42/M
	76	7 4 75	9944	David Rosario	89	York Community	SO SO	17:07.6	5:42/M
	70 77	76	6727	Charlie Hart	10	Deerfield	so	17:07.9	5:42/M
	78	77	7519	Cole Leach	33	Limestone High	so	17:07.9	5:42/M
	79	78	9802	Sam Walhout	87	Wheaton North	so	17:09.3	5:43/M
	80	79	8524	John Harshberger	54	Oswego High	so	17:09.3	5:43/M
•	81	80	9206	Indiana Hauter	70	Sandburg	so	17:10.0	5:43/M
	82	81	7516	Kole Dusek	33	Limestone High	so	17:11.1	5:44/M
	83	82	7668	Jack Garrigus	37	Loyola Academy	so	17:11.3	5:44/M
•	84	83	8599	Patrick McClanahan	55	•	fr	17:11.4	5:44/M
	85	84	9790	Ryan Scheiner	87	Wheaton North	fr	17:11.9	5:44/M
	86	85	7473	Declan Toomey	31	Lane Tech	so	17:12.2	5:44/M
	87	86	7956	Stelios Gerousis	45	Naperville Central		17:12.3	5:44/M
	88	87	8225	Andy Kehias	48	*		17:13.6	5:44/M
	89	88	6737	Andrew Osborn	10	•	so	17:14.2	5:45/M
	90	89	9219	Sean Marquardt	70	Sandburg	fr	17:14.4	5:45/M
	91	90	9318	Anthony Peralta	73	Springfield High	fr	17:15.1	5:45/M
	. 92	91	6721	Ryan Bernstein	10	Deerfield	fr	17:16.0	5:45/M

Richard Spring XC Invitational Overall Finish List

Boys

<u>Place</u>	<u>Score</u>	Bib No	<u>Name</u>	<u>Tea</u>	<u>am</u>	<u>Grade</u>	<u>Time</u>	<u>Pace</u>
93	92	9381	Joseph Xotla	76	St. Charles East	fr	17:16.4	5:45/M
94	93	6594	Ramsell Lopez	5	Bartlett	fr	17:16.6	5:45/M
95	94	8476	Jeremy Ortiz	53	Oswego East High	so	17:19.6	5:46/M
96	95	8673	Jeremy Leichtenberg	56	Pekin Community	fr	17:21.4	5:47/M
97	96	6995	Jalen Rios	16	Grant	so	17:23.7	5:48/M
98	97	8865	Matthew Jalcovick	60	Plainfield South	so	17:25.2	5:48/M
99	98	8612	Brandon Waller	55	Palatine	so	17:25.8	5:48/M
100	99	6593	Chase Konstanzer	5	Bartlett	· so	17:25.8	5:48/M
101	100	8014	Christopher Wang	45	Naperville Central	so	17:28.2	5:49/M
102	101	7032	Aiden Gruner	17	Harlem	so	17:29.2	5:50/M
103	102	7458	Isaac Blender	31	Lane Tech	so	17:30.2	5:50/M
104	103	7223	Luis Vazquez	23	John Hersey High	so	17:30.8	5:50/M
105	104	8694	Patrick Couri	57	Peoria Notre Dame	e so	17:31.2	5:50/M
106	105	9192	Naail Chaudhry	70	Sandburg	so	17:31.4	5:50/M
107	106	7219	Sean Safford	23	John Hersey High	fr ·	17:31.6	5:50/M
108	107	9608	Ty Rodgers	84	West Aurora High	fr	17:31.8	5:50/M
109	108		Alex Kapala	13	Glenbard East H.S	s. so	17:31.9	5:50/M
110	109	8021	sulayman ahmed	46	Naperville North	fr	17:32.0	5:51/M
111	110	7471	Adam Neale	31	Lane Tech	SO	17:34.2	5:51/M
112	111	9059	Max Kersting	68	Sacred	fr	17:34.9	5:51/M
113	112	8528	Colby Lee	54	Oswego High	fr	17:35.6	5:52/M
114	113	8866	Riley Jepsen	60	Plainfield South	so	17:36.3	5:52/M
115	114	7901	Joey Wenke	43	Monticello	so	17:37.6	5:52/M
116	115	9619	Ryan Watts	84	West Aurora High	fr	17:37.8	5:52/M
117	116	6598	Kavin Prashaad	5	Bartlett	so	17:38.2	5:53/M
118	117	6580	Carter Hart	4	Barrington High	so	17:39.0	5:53/M
119	118	9223	Michael Molloy	70	Sandburg	so	17:39.1	5:53/M
120	119	6987	Josh Delgado	16	Grant	so	17:39.5	5:53/M
121	120	9370	Michael Delsignore	76	St. Charles East	so	17:39.9	5:53/M
122	121	6706	Kolin Wilkins	9	Dee-Mack High	so	17:40.1	5:53/M
123	122	8340	Matthew Ray	51	O'Fallon Township		17:40.5	5:53/M
124	123	8704	Logan Keene	57	Peoria Notre Dame		17:41.2	5:54/M
125	124	6588	Carter Eid	5	Bartlett	fr	17:42.2	5:54/M
126	125	9194	Jacob Coleman	70	Sandburg	so	17:42.5	5:54/M
127	126	7210	Ethan Marunde	23	John Hersey High	SO	17:44.4	5:55/M
128	127	9765	Henry Frye	87		SO .	17:45.6	5:55/M
129	128	9431	Cooper Hornstrom	77	St. Charles North	SO	17:45.7	5:55/M
130	129	7676	Daniel Riordan	37	Loyola Academy	so	17:46.9	5:55/M
131	130	8882	Grant Trentz	60	Plainfield South	so	17:47.0	5:56/M
132	131	8682	Noah Sivori	56	Pekin Community	so	17:47.2	5:56/M
133	(< 5)	7618	Macie Robert	36	•		17:47.2	5:56/M
134	132	6647	Matt Quattrocchi	7	Br. Rice	so	17:47.5	5:56/M
135	133	6577	Blake Garrells	4	Barrington High	so	17:48.0	5:56/M
136	134	6809	Tim Archiblad	12	•	so	17:48.3	5:56/M
137	135	9846	CHARLIE SANDERS	88	Wheaton	so	17:48.4	5:56/M
138	136	8800	Cameron Mulyk	58	Plainfield Central	fr	17:48.5	5:56/M

Richard Spring XC Invitational <u>Overall Finish List</u>

Boys

Place	Score	Bib No	Name	<u>Tea</u>	<u>ım</u>	<u>Grade</u>	<u>Time</u>	<u>Pace</u>
139	137	8783	Mike Forbear	58	Plainfield Central	fr	17:48.9	5:56/M
140	138	8516	Balin Doud	54	Oswego High	fr	17:49.1	5:56/M
141	139	8217	Dylan Eble	48	Normal University	fr	17:49.6	5:56/M
. 142	140	8475	Charlie McElyea	53	Oswego East High	fr	17:50.6	5:57/M
143	141	9309	Nick Hannig	73	Springfield High	fr	17:50.9	5:57/M
144	142	8666	Jackson Custer	56	Pekin Community	fr	17:51.3	5:57/M
· 145	143	7319	Chris Velez	26	Joliet West	so	17:52.1	5:57/M
146	144	8483	Christian Spear	53	Oswego East High	so	17:53.0	5:58/M
147	145	8338	Jack Peterson	51	O'Fallon Township	so	17:53.1	5:58/M
148	146	8334	Payton Mueller	51	O'Fallon Township	fr	17:54.6	5:58/M
149	147	6812	Jacob Caballero	12	Geneva High	so	17:55.1	5:58/M
150	148	7896	Edward Mitchell	43	Monticello	fr	17:55.1	5:58/M
151	149	8855	Scott Crabb	60	Plainfield South	fr	17:56.2	5:59/M
152	150	8337	Nico Parker	51	O'Fallon Township	so so	17:56.5	5:59/M
153	151	6956	David Thomas	15	Glenwood High	so	17:57.9	5:59/M
154	152	9449	Ryle Traub	77	St. Charles North	fr	17:58.2	5:59/M
155	153	7225	Zach Bertino	24	Joliet Catholic	jr	17:58.5	5:59/M
156	154	8437	Mark Fortunato	52	Oak Park & River	so	17:58.7	5:59/M
157	155	9324	Ethan Sommers	73	Springfield High	fr	17:58.8	5:59/M
158	156	7466	Zach Genin	31	Lane Tech	so	17:59.0	6:00/M
159	157	8444	John Mcgillen	52	Oak Park & River	so	17:59.4	6:00/M
160	158	7295	Xander Gottner	26	Joliet West	SO	17:59.6	6:00/M
161	159	8693	Jac Couri	57	Peoria Notre Dam		18:00.2	6:00/M
162	160	7309	Jake Pollack	26	Joliet West	so	18:00.3	6:00/M
163	161	7515	Kieran Baurer	33	Limestone High	fr	18:00.5	6:00/M
164	162	6631	Mike Corcoran	7	Br. Rice	so	18:01.2	6:00/M
165	163	6877	Mack Mecenas	13	Glenbard East H.S		18:02.2	6:01/M
166	164	6816	Adam Coats	12	Geneva High	SO	18:02.5	6:01/M
167	165	7271	Erik Tejeda	25	Joliet Central	SO	18:03.0	6:01/M
168	166	7384	Jeffrey Saele	28	Lake Park	so	18:04.1	6:01/M
169	167	9440	Connor Lundborg	77	St. Charles North	SO fo	18:04.7	6:01/M
170	(< 5)	8296	Ryan McPhillips	50	Notre Dame	fr	18:06.3	6:02/M
171	168	6988	Emilio Figueroa	16 53	Grant	SO	18:06.9 18:07.7	6:02/M 6:02/M
172 173	169	8480	David Roach Deon Bomar	21	Oswego East High Hinsdale South	n so fr	18:07.9	6:02/M
173 174	170 171	7106 7738	Joe Taylor	39	Mahomet-Seymou		18:08.2	6:03/M
174	172	8527	Logan Kunkle	5 9	Oswego High	so	18:08.8	6:03/M
176	173	6989	Charlie Hamann	16	Grant	fr	18:09.5	6:03/M
177	174	9456	Charlie Mabry	78	St. Joseph-Ogden		18:09.8	6:03/M
178	175	8222	Zach Hutchins	48	Normal University	fr	18:10.2	6:03/M
179	176	8881	Amari Townsend	60	Plainfield South	so	18:10.6	6:03/M
180	177	9307	Jacob Graham	73	Springfield High	fr	18:10.7	6:03/M
181	178	9452	Eric Zankowski	. 77	St. Charles North	so	18:11.0	6:04/M
182	179	9311	lan Kaisner	73	Springfield High	so	18:11.2	6:04/M
183	180	9060	Martin McGrath	68		so	18:11.4	6:04/M
184	181	9604	Brandon Ngosong	84		fr	18:11.9	6:04/M
				٠.		••		

Race Date September 15, 2018

Richard Spring XC Invitational <u>Overall Finish List</u>

Boys

Place	<u>Score</u>	Bib No	<u>Name</u>	Tea	<u>am</u>	<u>Grade</u>	<u>Time</u>	<u>Pace</u>
185	182	6669	Tommy Kavanaugh	8	Chicago Marist	so	18:12.0	6:04/M
186	(< 5)	8292	Luke Heidersbach	50	Notre Dame	fr	18:12.1	6:04/M
187	183	8778	Paul De Avila	58	Plainfield Central	fr	18:15.0	6:05/M
188	184	8876	Mathhew Pierson	60	Plainfield South	so	18:15.8	6:05/M
189	185	9465	Luke Stegall	78	St. Joseph-Ogden	fr	18:16.0	6:05/M
190	186	6864	John Flanagan	13	Glenbard East H.S	. so	18:16.4	6:05/M
191	187	9523	Jacob Barker	82	Urbana High	so	18:17.0	6:06/M
192	188	6940	Sampson Desalines	15	Glenwood High	fr	18:18.0	6:06/M
193	189	8707	Owen Lynch	57	Peoria Notre Dame	e so	18:18.2	6:06/M
194	190	7413	Kevin Loftus	30	Lake Zurich High	fr	18:18.8	6:06/M
195	191	8603	Tyler Perry	55	Palatine	fr	18:19.1	6:06/M
196	192	9534	Park Mitchell	82	Urbana High	fr	18:19.9	6:06/M
197	193	6704	Tyler Spurlock	9	Dee-Mack High	so	18:20.7	6:07/M
198	194	9444	Joey Santoro	77	St. Charles North	fr	18:21.1	6:07/M
199	195	7421	Josh Ripoli	30	Lake Zurich High	so	18:21.7	6:07/M
200	(< 5)	7594	Pearl Caden	36	Lincoln-Way West	fr	18:22.3	6:07/M
201	196	6817	Colby Coronado	12	Geneva High	so	18:22.5	6:07/M
202	197	7216	Nick Paraskevas	23	John Hersey High	so	18:23.3	6:08/M
203	198	7518	Ashton Horchem	33	Limestone High	fr	18:23.8	6:08/M
204	199	8518	Jacob Everix	54	Oswego High	so	18:24.2	6:08/M
205	200	6701	Ben Sanders	9	Dee-Mack High	so	18:24.4	6:08/M
206	201	9459	Elijah Mock	78	St. Joseph-Ogden	fr	18:24.6	6:08/M
207	202	6822	Logan Keen	12	Geneva High	fr	18:25.4	6:08/M
208	203	7393	Stephen Vozar	28	Lake Park	so	18:25.5	6:08/M
209	204	7886	Shawn Derby	43	Monticello	so	18:25.9	6:08/M
210	205	9310	Matthew Johnson	73	Springfield High	fr	18:26.5	6:09/M
211	206	8667	Drae Heiple	56	Pekin Community	so	18:27.1	6:09/M
212	207	6666	Brendan Geary	8	Chicago Marist	fr	18:27.2	6:09/M
213	208	6954	Caden Settlemoir	15	Glenwood High	fr	18:28.0	6:09/M
214	209	6597	Louie Paul	5	Bartlett	so	18:30.4	6:10/M
215	210	9531	Sam Lambert	82	Urbana High	fr	18:30.6	6:10/M
216	[~] 211	8353	Blake Westrater	51	O'Fallon Township		18:31.2	6:10/M
217	212	7164	Jack Collier	22	Hononegah	so	18:32.1	6:11/M
218	213	6948	Nathan Michael	15	Glenwood High	so	18:34.7	6:11/M
219	214	9453	Braden Clampitt	78	St. Joseph-Ogden	fr	18:35.2	6:12/M
220	215	8731	Christian Vargas	57	Peoria Notre Dame		18:35.6	6:12/M
221	216	8430	Roscoe Cadwell	52	Oak Park & River	fr	18:35.8	6:12/M
222	217	7890	Jackson Grambart	43	Monticello	fr	18:37.0	6:12/M
223	218	6689	Tayte Albritton	9	Dee-Mack High	fr	18:38.1	6:13/M
224	219	7227	Andrew Ciarlette	24	Joliet Catholic	fr	18:38.6	6:13/M
225	220	8790	Colin Graefen	58	Plainfield Central	śo £-	18:39.4	6:13/M
226	221 (7290	Praise Anighoro	26 53	Joliet West	fr	18:41.0	6:14/M
227	222 223	8469 8427	Jerod Kaku Michael Allen	53 52	Oswego East High Oak Park & River		18:42.2	6:14/M
228 229	<pre>223 (< 5)</pre>	7495	Jordan King	32		so	18:43.4	6:14/M
230	224	8242	_	32 48	Lanphier	so	18:43.9 18:44.0	6:14/M
230	ZZ4	0 24 2	Aidan Schuing	40	Normal University	so	18:44.0	6:15/M

September 15, 2018

Richard Spring XC Invitational

Final Team Results

Boys

Open Boys

	Bib No	<u>Name</u>	<u>Grade</u>	Overali <u>Place</u>	Cumulative <u>Place</u>	<u>Time</u>	Cumulative <u>Time</u>	Time <u>Back</u>
T	eam -	45 Naperville Centra	l		Finish Positio	n - 2		
		. • •	•		1 1111311 1 031110		as Times 40	00.0
	ı eam s	Score (places):66				Avera	ge Time: 16:	30.8
54	8008	William Tong	fr	More Than	7	24:21.1	17:47:37.0	7:57.5
-55	7941	Jiawei Chen	so	More Than	7	24:28.6	18:12:05.6	8:05.0
_		70 0			Finials Dealth	. 0		
		70 Sandburg			Finish Positio	_		
•	Team S	Score (places):72			•	Avera	ige Time: 16:	32.7
1	9241	Ben Walter	sr	3	3	16:09.2	16:09.2	0:00.0
2	9234	Eddie Slack	sr	12	15	16:29.5	32:38.7	0:20.3
3	9222	Alex Miller	jr	15	30	16:35.3	49:14.0	0:26.1
4	9221	Ian McGrath	jr jr	20	50	16:43.6	1:05:57.7	0:34.4
5	9195	TJ Cosler	jr	22	72	16:46.0	1:22:43.7	0:36.8
6	9237	Jeffrey Spaagaren	sr	(27)	(99)	16:51.6	1:39:35.4	0:42.4
7	9207	Diego Hernandez	jr	(74)	(1 73)	17:53.8	1:57:29.2	1:44.6
8	9224	Chris Pearson	sr	More Than	· ·	18:01.8	2:15:31.1	1:52.6
9	9220	Kyle Mathas	sr	More Than	7	18:05.6	2:33:36.7	1:56.4
10	9200	Jackson Fornek	fr	More Than	7	18:09.4	2:51:46.2	2:00.2
11	9244	Noah White	so	More Than	7	18:36.2	3:10:22.4	2:27.0
12	9193	Marcelo Claure	sr	More Than	7	18:37.1	3:28:59.6	2:27.9
13	9186	Carson Bruce	jr	More Than	7	18:43.8	3:47:43.4	2:34.6
14	9226	Sean Pittacora	sr	More Than	7	18:50.5	4:06:33.9	2:41.3
15	9239	Declan Tunney	fr	More Than	7	18:53.9	4:25:27.9	2:44.7
16	9190	Andrew Carollo	sr	More Than	7	19:06.5	4:44:34.4	2:57.3
17	9225	Colin Pearson	so	More Than	7	19:07.8	5:03:42.3	2:58.6
18	9231	Matt Sak	sr	More Than	7	19:08.4	5:22:50.7	2:59.2
19	9196	John Cunningham	sr	More Than	7	19:10.5	5:42:01.3	3:01.3
20	9189	Matthew Carlson	sr	More Than	7	19:11.5	6:01:12.8	3:02.3
21	9205	Owen Harty	fr	More Than	7	19:12.6	6:20:25.4	3:03.4
22	9227	Brock Rice	fr	More Than	7	19:18.2	6:39:43.7	3:09.0
23	9245	Ben Williams	sr	More Than	7	19:29.1	6:59:12.8	3:19.9
24	9217	Sam Lane	sr	More Than		19:51.1	7:19:03.9	3:41.9
25	9235	Jonathan Slack	jr	More Than		19:55.2	7:38:59.2	3:46.0
26	9213	Tim Kircher	fr	More Than		20:41.4	7:59:40.6	4:32.2
27	9215	Will Kupczyk	fr	More Than		20:57.8	8:20:38.5	4:48.6
28	9187	Gavin Burns	jr	More Than		21:41.0	8:42:19.6	5:31.8
29	9208	Cameron Hester	fr	More Than		22:05.5	9:04:25.1	5:56.3
30	9233	Bobby Skrocki	fr	More Than		22:28.1	9:26:53.2	6:18.9
31	9240	Jonathan Vales	fr	More Than	7	23:55.6	9:50:48.9	7:46.4

Team - 88 Wheaton Warrenville South H.S.

Finish Position - 4

Team Score (places):135

Average Time: 16:46.7

Richard Spring XC Invitational Overall Finish List

Boys

Open Boys

Place	Score	Bib No	<u>Name</u>	<u>Tea</u>	ı <u>m</u>	<u>Grade</u>	<u>Time</u>	<u>Pace</u>
1	1	9815	JOSEPH FRANKE	88	Wheaton	jr	15:59.4	5:20/M
2	2	8046	Kevin Daneliak	47	Neuqua Valley	sr	16:03.1	5:21/M
3	3	9241	Ben Walter	70	Sandburg	sr	16:09.2	5:23/M
4	4	8093	Jack Orengo	47	Neuqua Valley	sr	16:13.2	5:24/M
5	5	8119	Blake Storoe	47	Neuqua Valley	sr	16:15.9	5:25/M
6	6	7215	Jason Palafox	23	John Hersey High	jr .	16:19.8	5:26/M
7	7	8456	Musa Amin	53	Oswego East High	so	16:22.7	5:27/M
8	8	9754	Kevin Boehm	87	Wheaton North	sr	16:22.9	5:27/M
9	9	7985	Jack Moccio	45	Naperville Central	jr	16:23.5	5:28/M
10	10	8018	Christopher Wilson	45	Naperville Central	sr	16:23.6	5:28/M
11	11	7997	Wally Schmidt	45	Naperville Central	sr	16:26.1	5:29/M
12	12	9234	Eddie Slack	70	Sandburg	sr	16:29.5	5:30/M
13	13	9843	MATTHEW RICE	88	Wheaton	sr	16:32.0	5:31/M
14	14	9772	John Logan	87	Wheaton North	jr	16:33.3	5:31/M
15	15	9222	Alex Miller	70	Sandburg	jr	16:35.3	5:32/M
16	16	8070	Ramsay Johnson	47	Neuqua Valley	jr	16:38.0	5:33/M
17	17	7936	Vincent Adamo	45	Naperville Central	jr	16:39.1	5:33/M
18	18	7204	Tim Choma	23	John Hersey High	jr	16:41.9	5:34/M
19	19	7949	Tyler Evans	45	Naperville Central	sr	16:42.0	5:34/M
20	20	9221	lan McGrath	70	Sandburg	jr	16:43.6	5:34/M
21	21	7955	Daniel Gallagher	45	Naperville Central	sr	16:44.6	5:35/M
22	22	9195	TJ Cosler	70	Sandburg	jr	16:46.0	5:35/M
23	23	8013	Alan Wandke	45	Naperville Central	jr	16:46.4	5:35/M
24	24	9277	Kyle Jenkins	72	Shepard	jr	16:47.4	5:36/M
25	25	8075	Quinn Kennedy	47	Neuqua Valley	jr	16:47.5	5:36/M
26	26	9756	Sam Carlson	87	Wheaton North	jr	16:47.6	5:36/M
27	27	9237	Jeffrey Spaagaren	70	Sandburg	sr	16:51.6	5:37/M
28	28	9834	HASBROUCK MARK	88	Wheaton	fr	16:51.9	5:37/M
29 20	29	9766	Nick Garza	87	Wheaton North	sr	16:52.1	5:37/M
30 31	(> 7)	7960	Ethan Gray	45	Naperville Central	sr	16:53.6	5:38/M
31	30	9433	Alex Jurczyk	77	St. Charles North	sr ·	16:54.5	5:38/M
32	31	8315	Braden Gaab	51	O'Fallon Township	•	16:54.9	5:38/M
33 34	32 33	6531 9417	Christian Jennings Hunter Bletz	3 77	Amos Alonzo Stage		16:55.7	5:38/M
3 4 35	34	7115	Jake Estrada	77 21	St. Charles North Hinsdale South	sr · aa	16:56.3	5:39/M
36	3 4 35	8459	Nathan Brischetto	53	Oswego East High	` SO	16:58.1	5:39/M
37	36	7203	Nick Caraba	23	John Hersey High	-	17:00.4 17:02.0	5:40/M
38	37	8884	Carson Vittorio	60	Plainfield South	jr sr	17:02.0 17:02.2	5:41/M 5:41/M
39	38	8236	Derek Nanni	48	Normal University	jr	17:02.2	5:41/M
40	39	8320	Andrew Joyce	51	O'Fallon Township		17:03.7	5:41/M
41	40	7213	Tyler Nishimura	23	John Hersey High	, s. jr	17:03.7	5:41/M
42	41	8107	Charlie Rook	47	Neuqua Valley	fr	17:04.4	5:41/M
43	42	8108	Noah Schalliol	47	Neuqua Valley	fr	17:05.6	5:42/M
44	43	9817	EVAN GUTHRIE	88	Wheaton	sr	17:09.4	5:43/M
45	44	7220	Sam Stubbs	23	John Hersey High	jr	17:10.7	5:43/M
46	45	8860	Adrian Flores	60	Plainfield South	jr	17:11.3	5:44/M
				_		•		

Race Date
September 27, 2018

Final Team Results

Boys

FRESHMAN BOYS

	Class - A Class A										
			Overali	Cumulative		Cumulative	Time				
	Bib No	<u>Name</u>	<u>Place</u>	<u>Place</u>	<u>Time</u>	<u>Time</u>	<u>Back</u>				
T	eam -	Plainfield Central	·	Finish Positio	n - 1						
7	Team :	Score (places):51			Avera	ge Time: 12:	39.9				
1	347	Cam Mulyk	4	4	12:28.2	12:28.2	0:00.0				
2	354	Aaron Wyckoff	5	9	12:29.9	24:58.1	0:01.7				
3	334	Paul De Avila	6	15	12:30.3	37:28.5	0:02.1				
4	337	Mike Forbear	7	22	12:30.8	49:59.3	0:02.6				
5	350	Alex Rojo	29	51	13:20.3	1:03:19.7	0:52.1				
6	348	Jacob Obman	(46)	(97)	13:45.5	1:17:05.2	1:17.2				
7	352	Kyle Schick	(59)	(156)	14:15.5	1:31:20.7	1:47.3				
8	345	Henry Matson	More Than 7		15:18.0	1:46:38.8	2:49.8				
9	342	Patrick Kacena	More Than 7		16:25.1	2:03:04.0	3:56.9				
10	349	Hunter Porn	More Than 7		18:08.0	2:21:12.0	5:39.8				
T	eam -	Sandburg	. 1	Finish Positio	on - 2						
٦	Team :	Score (places):69			Avera	ge Time: 12:	51.5				
1	410	Sean Marquardt	3	3	12:12.7	12:12.7	0:00.0				
2	413	Brock Rice	10	13	12:44.2	24:57.0	0:31.4				
3	401	Owen Harty	17	30	13:04.8	38:01.8	0:52.0				
4	399	Jackson Fornek	19	49	13:07.4	51:09.2	0:54.6				
5	420	Declan Tunney	20	69	13:08.6	1:04:17.9	0:55.9				
6	398	Oliver Durkin	(22)	(91)	13:11.9	1:17:29.8	0:59.1				
7	397	John Durkin	(25)	(116)	13:13.6	1:30:43.4	1:00.8				
8	417	Justin Small	More Than 7		13:39.0	1:44:22.5	1:26.3				
9	407	Tim Kircher	More Than 7		13:40.2	1:58:02.7	1:27.4				
10	403	Cameron Hester	More Than 7		13:48.1	2:11:50.9	1:35.3				
11	394	Danny Carroll	More Than 7		14:36.3	2:26:27.2	2:23.6				
12	404	Jonah Hladish	More Than 7		14:55.0	2:41:22.3	2:42.2				
13	405	Micah Hladish	More Than 7		14:55.3	2:56:17.6	2:42.5				
14	416	Bobby Skrocki	More Than 7		15:14.4	3:11:32.1	3:01.7				
15	414	Omari/Rogers-Carney	More Than 7		15:53.4	3:27:25.5	3:40.6				
16	421	Jonathon Vales	More Than 7	•	15:53.7	3:43:19.3	3:41.0				
17	422	John Weiss	More Than 7		16:32.0	3:59:51.3	4:19.2				
18	418	Nick Smolenski	More Than 7	,	16:34.7	4:16:26.0	4:21.9				
19	400	Bryan Haenke	More Than 7		16:41.0	4:33:07.1	4:28.2				
20	424	Cameron Wiegel	More Than 7		20:13.6	4:53:20.7	8:00.8				
T	eam -	DG South		Finish Position	on - 3						
-	Team	Score (places):80	·		Avera	ge Time: 13:	:00.1				
1	90	Joey Puccillo	9	9.	12:43.4	12:43.4	0:00.0				
2	84	Nick Motuelle	12	21	12:49.3	25:32.8	0:05.8				
3	71	Robert Del Cotto	15	36	13:03.7	38:36.5	0:20.2				

Race Date
September 27, 2018

Final Team Results

Boys

FRESHMAN BOYS

	Class A Class A							
			Overall		Cumulative		Cumulative	Time
	<u>Bib No</u>	<u>Name</u>	<u>Place</u>		<u>Place</u>	<u>Time</u>	<u>Time</u>	<u>Back</u>
T	eam -	DG South		F	inish Position	ı - 3		
-	Team	Score (places):80				Avera	ge Time: 13:	00.1
4	80	Michael Joseph	16		52	13:04.4	51:41.0	0:21.0
5	74	Jordan D'Urso	28		80	13:19.6	1:05:00.6	0:36.2
6	73	Patrick Dunn	(37)		(117)	13:30.7	1:18:31.4	0:47.3
.7	89	Ryan Perry	(50)		(167)	13:47.8	1:32:19.2	1:04.3
8	85	Chris Neumann	More Than	7		13:48.5	1:46:07.7	1:05.0
9	67	Arda Acik	More Than	7		14:16.7	2:00:24.5	1:33.3
10	94	Dean Spicuzza	More Than	7		14:38.2	2:15:02.8	1:54.8
11	93	Archer Schutte	More Than	7		14:38.5	2:29:41.4	1:55.1
12	76	Nazarus Griffin	More Than	7		15:10.8	2:44:52.3	2:27.4
13	69	Jacob Curulewski	More Than	7		15:11.8	3:00:04.1	2:28.3
14	88	Ryan Paradis	More Than	7		15:59.7	3:16:03.8	3:16.2
15	81	Jack Kamuda	More Than	7		16:33.5	3:32:37.3	3:50.0
T	eam -	LW East		F	inish Positio	n - 4		
-	Team	Score (places):121				Avera	ge Time: 13:	03.9
1	239	Nolan Rogers	1		1	11:57.7	11:57.7	0:00.0
2	219	Adam Drumheller	13		14	12:51.4	24:49.1	0:53.6
3	243	Hayden Stairs	18		32	13:05.1	37:54.2	1:07.3
4	226	Richard Flores	38		70	13:32.5	51:26.8	1:34.8
5	216	Blake Carlson	51		121	13:52.9	1:05:19.8	1:55.2
6	247	Nathan Wall	(52)		(173)	13:56.7	1:19:16.5	1:59.0
. 7	248	Mesfin Zabrocki	(54)		(227)	14:05.7	1:33:22.3	2:08.0
8	227	Robert Hahn	More Than	7		14:21.2	1:47:43.6	2:23.5
9	240	Joe Rusinak	More Than	7		14:24.2	2:02:07.8	2:26.4
10	244	Jared Stearns	More Than	7		15:02.0	2:17:09.8	3:04.2
11	209	Tioluwalase Adelakun	More Than	7		15:15.8	2:32:25.6	3:18.0
12	212	Ryan Ball	More Than	7		15:40.4	2:48:06.1	3:42.7
13	215	Cole Butterfield	More Than	7		19:09.2	3:07:15.3	7:11.5
Ţ	eam -	LW West		F	inish Positio	n - 5		
-	Team	Score (places):161				Avera	ge Time: 13:	25.4
. 1	253	Jackson Cogan	11		11	12:48.6	12:48.6	0:00.0
2	269	Emmett Thompson	27		38	13:18.5	26:07.1	0:29.8
3	259	Michael Korpitz	31		69	13:22.5	39:29.7	0:33.9
4	263	Clay Noland	39		108	13:37.8	53:07.5	0:49.2
5	261	Joey Martin	53		161	13:59.8	1:07:07.4	1:11.1
6	250	Joshua Boswell	(66)		(227)	14:28.3	1:21:35.7	1:39.6
7	267	Jake Ryan	(72)		(299)	14:33.8	1:36:09.5	1:45.1
8	262	Myles McClelland	More Than	7	. /	15:42.1	1:51:51.6	2:53.4

Race Date
September 27, 2018

Final Team Results

Boys

FRESHMAN BOYS

Class - A Class A

			Class - A Clas	s A		•				
			Overall	Cumulative		Cumulative	Time			
	Bib No	<u>Name</u>	<u>Place</u>	<u>Place</u>	<u>Time</u>	<u>Time</u>	<u>Back</u>			
T	eam -	LW West		Finish Position - 5						
. 7	Team :	Score (places):161		•	Avera	ge Time: 13:	25.4			
9	255	Nolan Dynia	More Than 7		16:39.3	2:08:31.0	3:50.6			
T	eam -	LW Central		Finish Positio	on - 6					
٦	Гeam :	Score (places):185			Avera	ge Time: 13:	38.6			
1	206	Caden Simone	2	2	11:58.9	11:58.9	0:00.0			
2	198	Andrew Flais	14	16	13:00.9	24:59.8	1:02.0			
3	199	Ryan Flais	21	37	13:11.7	38:11.5	1:12.8			
4	207	Jack Starklauf	32	69	13:23.0	51:34.5	1:24.1			
5	208	Christian Woerner	116	185	16:38.5	1:08:13.0	4:39.6			
6	203	Zack Oostema	(134)	(319)	19:33.8	1:27:46.9	7:34.9			
T	eam -	Joliet West		Finish Position - 7						
	Team :	Score (places):225			Avera	ge Time: 13:	47.5			
1	187	Juan Vazquez	35	35	13:27.2	13:27.2	0:00.0			
2	172	Praise Anighoro	36	71	13:27.9	26:55.1	0:00.7			
3	178	Matt Lunsford	41	112	13:40.5	40:35.6	0:13.3			
4	173	Nick Blaauw	56	168	14:09.3	54:45.0	0:42.1			
5	171	Jesse Alvarez	57	225	14:12.6	1:08:57.6	0:45.4			
6	184	Zach Roberts	(63)	(288)	14:19.8	1:23:17.4	0:52.6			
7	186	Matt Strong	(67)	(355)	14:28.8	1:37:46.3	1:01.6			
8	182	William Peretti	More Than 7		14:48.9	1:52:35.3	1:21.7			
9	174	Bryan Carlos	More Than 7		15:09.2	2:07:44.5	1:42.0			
10	175	Marius Ducharme	More Than 7		15:42.9	2:23:27.4	2:15.7			
T	eam -	Shepard		Finish Position	on - 8					
-	Team	Score (places):249			Avera	ge Time: 13	:54.1			
1	436	Bart Mydra	30	30	13:21.1	13:21.1	0:00.0			
2	430	Santana Garcia	33	63	13:23.4	26:44.5	0:02.2			
3	429	Dangrell Frazier	49	112	13:47.4	40:32.0	0:26.3			
4	437	Connor Perez	68	180	14:29.2	55:01.2	1:08.1			
5	432	Ethan Kingzette	69	249	14:29.5	1:09:30.8	1:08.3			
6	428	Jack Evoy	(74)	(323)	14:41.1	1:24:11.9	1:19.9			
7	431	Liam Gayduk	(125)	(448)	17:34.1	1:41:46.0	4:12.9			
8	425	Augustin Arellano	More Than 7	· •	19:31.0	2:01:17.1	6:09.9			
T	eam -	Br. Rice		Finish Position	on - 9					

Average Time: 13:59.8

Team Score (places):257

Race Date
September 27, 2018

Final Team Results

Boys

FRESHMAN BOYS

Class - A Class A

			Class - A Class	~							
			Overall	Cumulative		Cumulative	Time				
	Bib No	<u>Name</u>	<u>Place</u>	<u>Place</u>	<u>Time</u>	<u>Time</u>	<u>Back</u>				
T	eam -	Br. Rice	Fi	Finish Position - 9							
٦	Team :	Score (places):257			Avera	ge Time: 13	:59.8				
1	41	Dylan Warda	23	23	13:12.6	13:12.6	0:00.0				
2	36	Nelson Lopez	34	57	13:24.8	26:37.5	0:12.2				
3	33	Jack Finnell	47	104	13:45.8	40:23.3	0:33.1				
4	29	Jack Antonsen	71	175	14:32.1	54:55.5	1:19.4				
5	39	Connor Melean	82	257	15:03.7	1:09:59.2	1:51.1				
6	38	Sean McNally	(107)	(364)	15:57.0	1:25:56.3	2:44.4				
Te	eam -	Riverside-Brookfield	Fi	nish Positio	n - 10						
7	Team :	Score (places):262			Avera	ge Time: 14	:02.1				
1	371	Liam Cote	24	24	13:13.1	13:13.1	0:00.0				
2	376	Victor Juister	48	72	13:47.1	27:00.2	0:34.0				
3	384	Marcus Pelzek	55	127 ·	14:06.6	41:06.9	0:53.5				
4	370	John Chmura	60	187	14:16.0	55:23.0	1:02.9				
5	387	Asa Simpson	75	262	14:47.5	1:10:10.5	1:34.4				
6	382	Ryan Miller	(106)	(368)	15:54.5	1:26:05.1	2:41.4				
7	380	Ray Medina	(110)	(478)	16:15.0	1:42:20.1	3:01.9				
8	372	Wyatt Dosik	More Than 7		16:16.3	1:58:36.5	3:03.2				
9	379	Dan Mantel	More Than 7		17:32.7	2:16:09.2	4:19.5				
10	389	Chris Walden	More Than 7		17:39.2	2:33:48.4	4:26.1				
11	375	Felix Jacquat	More Than 7		17:53.3	2:51:41.8	4:40.2				
T	eam -	Joliet Central	Fi	nish Positio	n - 11						
٦	ream :	Score (places):308			Avera	ge Time: 14	:19.7				
1	163	Alexis Ortiz	8	8	12:37.7	12:37.7	0:00.0				
2	153	Carlos Manzo	40	48	13:38.1	26:15.9	1:00.3				
3	145	Pedro Conchas	80	128	14:59.7	41:15.6	2:21.9				
4	152	Antonio Lopez	85	213	15:06.6	56:22.3	2:28.8				
5	168	Enrique Rodriguez	95	308	15:16.5	1:11:38.9	2:38.7				
6	164	Justin Ortiz	(97)	(405)	15:27.5	1:27:06.4	2:49.7				
7	167	Matthew Reyes	(103)	(508)	15:41.4	1:42:47.8	3:03.6				
8	144	Zyon Butler	More Than 7		17:14.0	2:00:01.9	4:36.2				
9	142	Juan Barranco	More Than 7		18:46.9	2:18:48.9	6:09.1				
10	157	Jose Mejia	More Than 7		18:53.7	2:37:42.7	6:15.9				
11	165	Joshua Ramirez Arce	More Than 7		21:19.0	2:59:01.7	8:41.2				
12	162	Efrain Muniz	More Than 7		22:41.4	3:21:43.2	10:03.6				
Team - TF North			E	nich Pocitio	n - 12						

Team - TF North Finish Position - 12

Team Score (places):364 Average Time: 14:40.8

Race Date
September 27, 2018

Final Team Results

Boys

FRESHMAN BOYS

			Overall	Cumulative		Cumulative	Time		
	Bib No	<u>Name</u>	Place	<u>Place</u>	<u>Time</u>	<u>Time</u>	<u>Back</u>		
T	eam -	TF North	F	inish Positio	n - 12				
٦	Гeam :	Score (places):364			Avera	ge Time: 14:	40.8		
1	447	Diego Duran	26	26	13:14.3	13:14.3	0:00.0		
2	459	Jose Zepeda	73	99	14:36.8	27:51.2	1:22.5		
3	455	Gamaliel Sotelo	83	182	15:04.4	42:55.6	1:50.1		
4	458	Taiwo Wusu	89	271	15:12.9	58:08.6	1:58.6		
5	457	Julian Urbina	93	364	15:15.4	1:13:24.0	2:01.1		
6	456	Jaime Soto	(129)	(493)	18:02.1	1:31:26.1	4:47.7		
To	eam -	Andrew	F	Finish Positio	n - 13				
٦	Team :	Score (places):386			Avera	ge Time: 14:	48.6		
1	11	Ryan Marynowski	42	42	13:41.3	13:41.3	0:00.0		
2	9	Nick Jreisat	58	100	14:14.0	27:55.3	0:32.6		
3	14	Connor Owsianiak	92	192	15:15.0	43:10.4	1:33.6		
4	18	Michael Teneyuque	94	286	15:16.2	58:26.6	1:34.8		
5	13	Ben Morrey	100	386	15:36.4	1:14:03.0	1:55.0		
6	15	Luke Reiter	(101)	(487)	15:38.4	1:29:41.5	1:57.1		
7	6	Jack Greaney	(102)	(589)	15:41.2	1:45:22.7	1:59.8		
8	19	Emmanuel Villalobos	More Than 7		17:01.0	2:02:23.7	3:19.6		
T	eam -	Stagg	•	Finish Position - 14					
٦	Геаm	Score (places):386			Avera	ge Time: 14:	48.9		
1	466	John Farley	45	45	13:44.9	13:44.9	0:00.0		
2	460	Aidan Baker	62	107	14:17.8	28:02.8	0:32.8		
3	467	Connor Gedmin	78	185	14:56.4	42:59.2	1:11.4		
4	472	Curtis Roberts	96	281	15:17.7	58:16.9	1:32.7		
5	469	Christian Jennings	105	386	15:47.8	1:14:04.7	2:02.8		
6	464	Devin Conroy	(126)	(512)	17:40.6	1:31:45.4	3:55.7		
7	463	Aidan Conroy	(130)	(642)	18:14.7	1:50:00.2	4:29.7		
8	462	Maxwell Coman	More Than 7		19:49.3	2:09:49.5	6:04.3		
To	eam -	Eisenhower	i	Finish Positio	n - 15				
-	Team	Score (places):396			Avera	ge Time: 15:	01.5		
1	105	Alex Montalvo	43	43	13:42.1	13:42.1	0:00.0		
2	100	Jacob Guerrero	77	120	14:55.9	28:38.1	1:13.8		
3	110	Jovany Tapia	79	199	14:58.1	43:36.2	1:15.9		
4	109	Felix Soto	86	285	15:09.5	58:45.8	1:27.3		
5	107	Jonathan Perez	111	396	16:21.6	1:15:07.4	2:39.5		
6	98	Josiah Davis	(128)	(524)	17:52.7	1:33:00.2	4:10.5		
•	55	Josian Bario	(120)	(324)					

Final Team Results

Boys .

FRESHMAN BOYS

			Class - A Class	5 A			
			Overall	Cumulative		Cumulative	Time
	Bib N	<u>o Name</u>	<u>Place</u>	<u>Place</u>	<u>Time</u>	<u>Time</u>	<u>Back</u>
T	eam -	Hillcrest	1	Finish Positio	n - 16		
•	Team	Score (places):427			Avera	ge Time: 15:	14.8
1	115	Tyshuan Hayes	44	44	13:43.5	13:43.5	0:00.0
2	117	Javoi Lee	81	125	15:03.3	28:46.8	1:19.7
3	119	Lawron Winters	84	209	15:04.8	43:51.7	1:21.3
4	116	Aj Hull	98	307	15:29.4	59:21.1	1:45.9
5	114	Jayvonne Bassette	120	427	16:52.7	1:16:13.9	3:09.2
6	118	Kamryn Thomas	(127)	(554)	17:45.4	1:33:59.4	4:01.9
Т	eam -	Oak Forest	1	Finish Positio	n - 17	•	
•	Team	Score (places):440			Avera	ge Time: 15:	16.9
1	300	Andy Andersen	70	70	14:30.9	14:30.9	0:00.0
2	307	Smith Patel	76	146	14:52.8	29:23.7	0:21.9
3	304	Liam McGoldrick	90	236	15:13.3	44:37.1	0:42.4
4	306	Prem Patel	91	327	15:13.6	59:50.8	0:42.7
5	303	Chris Guerrero	113	440	16:33.9	1:16:24.7	2:02.9
6	301	Brandan Bagnara	(115)	(555)	16:37.2	1:33:01.9	2:06.2
7	302	Drew Campos	(118)	(673)	16:49.9	1:49:51.8	2:19.0
8	310	Logan Stalzer	More Than 7	` '	17:46.5	2:07:38.4	3:15.6
9	305	Bryan Mensah	More Than 7		19:39.5	2:27:17.9	5:08.6
T	eam -	Bremen		Finish Positio	n - 18		
-	Team	Score (places):449			Avera	ge Time: 15:	29.8
1	54	Alexander Alvarado	61	61	14:16.4	14:16.4	0:00.0
2	66	Mike Zepeda	64	125	14:24.4	28:40.8	0:08.0
3	60	Cris Rangel	88	213	15:12.7	43:53.5	0:56.3
4	61	Jesus Sanchez	114	327	16:35.7	1:00:29.3	2:19.3
5	57	Benji Espinoza	122	449	17:00.1	1:17:29.4	2:43.6
6	65	Isaac Vaca	(131)	(580)	18:33.1	1:36:02.6	4:16.7
T	eam -	St. Laurence	F	Finish Positio	n - 19		
٦	Team :	Score (places):489			Avera	ge Time: 15:	40.1
1	441	Elias Cahue	65	65	14:27.0	14:27.0	0:00.0
2	443	Tristan Gonzales	99	164	15:30.7	29:57.7	1:03.6
3	444	Ryan Kosowski	104	268	15:42.6	45:40.3	1:15.5
4	440	Roh Bhattal	109	377	16:11.3	1:01:51.7	1:44.3
5	442	Mikel Garza	112	489	16:28.8	1:18:20.5	2:01.8
6	446	Nathan Martinez	(124)	(613)	17:22.7	1:35:43.3	2:55.7
7	445	Jacob Loaiza	(136)	(749)	20:30.1	1:56:13.4	6:03.1
				• •			

Race Date
September 27, 2018

Final Team Results

Boys

FRESHMAN BOYS

Committee		Class - A Class A										
Team - Mt. Carme Team Score (places):601				Overall	Cumulative		Cumulative	Time				
Team Score (places):601 Average Time: 17:11		Bib No	Name	<u>Place</u>	<u>Place</u>	<u>Time</u>	<u>Time</u>	<u>Back</u>				
1 293	T	eam -	Mt. Carmel		Finish Positio	n - 20						
2 298 Anthony Nicholson 117 225 16:45.2 32:54.6 3 297 Peter Navarre 121 346 16:58.3 49:52.9 4 296 Jonathan Kuptel 123 469 17:06.7 1:06:59.7 5 299 Owen Wilinski 132 601 18:51.6 1:25:51.3 Team - Thornridge Team Score (places):611	_	Team	Score (places):601	•		Avera	ge Time: 17:	10.2				
3 297	1	293	Ryan Finn	108	108	16:09.3	16:09.3	0:00.0				
123	2	298	Anthony Nicholson	117	225	16:45.2	32:54.6	0:35.9				
Team - Thornridge	3	297	Peter Navarre	121	346	16:58.3	49:52.9	0:48.9				
Team - Thornridge Finish Position - 21 Team Score (places):611 Average Time: 18:2 1 490 Sean Easterling 87 87 15:12.2 15:12.2 2 493 Dorionte Reed 119 206 16:52.4 32:04.6 3 494 Jamear Ross 133 339 19:29.5 51:34.1 4 496 Corvontae Williams 135 474 19:42.2 1:11:16.4 5 491 Truvall Johnson 137 611 20:49.8 1:32:06.2 Team - Bloom Finish Position - Inc. Team Score (places):Inc. Average Time: 1 28 Isaac Ramos Less Than 5 12:09.8 12:09.8 12:09.8 2 27 Marvin Ramirez Less Than 5 13:09.3 25:19.2 13:09.3 25:19.2 13:09.3 25:19.2 13:09.3 25:19.2 13:09.3 25:19.2 13:09.3 25:19.2 13:09.3 25:19.2 13:09.3 25:19.2 13:09.3 25:19.2 13:09.3 25:19.2 13:09.3 25:19.2 13:09.3 25:19.2 13:09.3 25:19.2 13:09.3 25:19.2 13:09.3 25:19.2 13:09.3 25:19.2 13:09.3 25:19.2 13:09.3 25:19.2 13:09.3 25:19.2 13:09.3 25:19.2 13:09.3 25:19.2 13:09.3 25:19.2 13:09.3 25:19.2 13:09.3 25:19.2 13:09.3 25:19.2 13:09.3 25:19.2 13:09.3 25:19.2 13:09.3 25:19.2 13:09.8 12:09.8 12:09.8 12:09.8 12:09.8 12:09.8 12:09.8 12:09.8 12:09.8 12:09.8 12:09.8 12:09.8 12:09.8 12:09.8 12:09.8 12:09.8 12:09.8 12:09.8 12:09.8 12:09.8 12:09.8 12:09.8 12:09.8 12:09.8 12:09.8 12:09.8 12:09.8 12:09.8 12:09.8 12:09.8 12:09.8 12:09.8 12:09.8 12:09.8 12:09.8 12:09.8 12:09.8 12:09.8 12:09.8 12:09.8 12:09.8 12:09.8 12:09.8 12:09.8 12:09.8 12:09.8 12:09.8 12:09.8 12:09.8 12:09.8 12:09.8 12:09.8 12:09.8 12:09.8 12:09.8 12:09.8 12:09.8 12:09.8 12:09.8 12:09.8 12:09.8 12:09.8 12:09.8 12:09.8 12:0	4	296	Jonathan Kuptel	123	469	17:06.7	1:06:59.7	0:57.3				
Team Score (places):611 Average Time: 18:2 1	5	299	Owen Wilinski	132	601	18:51.6	1:25:51.3	2:42.2				
1 490	T	eam -	Thornridge		Finish Positio	n - 21						
2 493 Dorionte Reed 119 206 16:52.4 32:04.6 3 494 Jamaar Ross 133 339 19:29.5 51:34.1 4 496 Corvontae Williams 135 474 19:42.2 1:11:16.4 5 491 Truvail Johnson 137 611 20:49.8 1:32:06.2 Team - Bloom Finish Position - Inc. Team Score (places):Inc. Average Time: 1 28 Isaac Ramos Less Than 5 12:09.8 12:09.8 2 27 Marvin Ramirez Less Than 5 13:09.3 25:19.2 3 21 Dakari Bailey Less Than 5 14:37.3 39:56.5 4 23 Justin Etuk Less Than 5 16:40.7 56:37.3 Team - Bradley Finish Position - Inc. Team Score (places):Inc. Average Time: 1 47 Grant Fouts Less Than 5 12:57.6 12:57.6 2 49 Andrew Mann Less Than 5	-	Team	Score (places):611			Avera	ge Time: 18:	25.2				
3 494 Jamaar Ross 133 339 19:29.5 51:34.1 4 496 Corvontae Williams 135 474 19:42.2 1:11:16.4 5 491 Truvail Johnson 137 611 20:49.8 1:32:06.2 Team - Bloom Finish Position - Inc. Average Time: 1 28 Isaac Ramos Less Than 5 12:09.8 12:09.8 2 27 Marvin Ramirez Less Than 5 13:09.3 25:19.2 3 21 Dakari Bailey Less Than 5 14:37.3 39:56.5 4 23 Justin Etuk Less Than 5 16:40.7 56:37.3 Team - Bradley Finish Position - Inc. Team Score (places):Inc. Average Time: 1 47 Grant Fouts Less Than 5 12:57.6 12:57.6 2 49 Andrew Mann Less Than 5 13:44.4 26:42.0 3 51 Ayden Schroeder Less Than 5 19:33.6 46:15.7 <td <="" colspan="4" td=""><td>1</td><td>490</td><td>Sean Easterling</td><td>87</td><td>87</td><td>15:12.2</td><td>15:12.2</td><td>0:00.0</td></td>	<td>1</td> <td>490</td> <td>Sean Easterling</td> <td>87</td> <td>87</td> <td>15:12.2</td> <td>15:12.2</td> <td>0:00.0</td>				1	490	Sean Easterling	87	87	15:12.2	15:12.2	0:00.0
4 496 Corvontae Williams 135 474 19:42.2 1:11:16.4 5 491 Truvail Johnson 137 611 20:49.8 1:32:06.2 Team - Bloom Finish Position - Inc. Team - Bloom Finish Position - Inc. 1 28 Isaac Ramos Less Than 5 12:09.8 12:09.8 2 27 Marvin Ramirez Less Than 5 13:09.3 25:19.2 3 21 Dakari Bailey Less Than 5 14:37.3 39:56.5 4 23 Justin Etuk Less Than 5 14:37.3 39:56.5 Team - Bradley Finish Position - Inc. Team Score (places):Inc. Less Than 5 12:57.6 12:57.6 Team - Homewood Flossmoor Team - Homewood Flossmoor Team Score (places):Inc. Less Than 5 12:54.3 12:54.3 1 123 William Brooks Less Than 5 12:54.3 12:54.3 2 130 Umar Ryan Less Than 5 12:54.3 12:54.3 12:54.3 12:54.3	2	493		119	206	16:52.4	32:04.6	1:40.1				
Team - Bloom	3	494	Jamaar Ross	133	339	19:29.5	51:34.1	4:17.3				
Team - Bloom Finish Position - Inc. Team Score (places):Inc. Average Time: 1 28 Isaac Ramos Less Than 5 12:09.8 12:09.8 12:09.8 12:09.8 12:09.8 12:09.8 12:09.8 12:09.8 12:09.8 12:09.8 12:09.8 12:09.8 12:09.8 12:09.8 12:09.8 12:09.8 12:09.8 12:09.8 12:09.8 12:09.8 12:09.8 12:09.8 12:09.8 12:09.8 12:09.8 12:09.8 12:09.8 12:09.8 12:09.8 12:09.8 12:09.8 12:09.8 12:09.8 12:09.8 12:09.8 12:09.8 12:09.8 12:09.8 12:09.8 12:09.8 12:09.8 12:09.8 12:09.8 12:09.8 12:09.8 12:09.8 12:09.8 12:09.8 12:09.8 12:09.8 12:09.8 12:09.8 12:09.8 12:09.8 12:09.8 12:09.8 12:09.8 12:09.8 12:09.8 12:09.8 12:09.8 12:09.8 12:09.8 12:09.8 12:09.8 12:09.8 12:09.8 12:09.8 12:09.8 12:09.8 12:09.8 12:09.8 12:09.8 12:09.8 12:09.8 12:09.8 12:09.8 12:09.8 12:09.8 12:09.8 12:09.8 12:09.8 12:09.8 12:09.8 12:09.8 12:09.8 12:09.8 12:09.8 12:09.8 12:09.8 12:09.8 12:09.8 12:09.8 12:09.8 12:09.8 12:09.8 12:09.8 12:09.8 12:09.8 12:09.8 12:09.8 12:09.8 12:09.8 12:09.8 12:09.8 12:09.8 12:09.8 12:09.8 12:09.8 12:09.8 12:09.8 12:09.8 12:09.8 12:09.8 12:09.8 12:09.8 12:09.8 12:09.8 12:09.8 12:09.8 12:09.8 12:09.8 12:09.8 12:09.8 12:09.8 12:09.8 12:09.8 12:09.8 12:09.8 12:09.8 12:09.8 12:09.8 12:09.8 12:09.8 12:09.8 12:09.8 12:09.8 12:09.8 12:09.8 12:09.8 12:09.8 12:09.8 12:09.8 12:09.8 12:09.8 12:09.8 12:09.8 12:09.8 12:09.8 12:09.8 12:09.8 12:09.8 12:09.8 12:09.8 12:09.8 12:09.8 12:09.8 12:09.8 12:09.8 12:09.8 12:09.8 12:09.8 12:09.8 12:09.8 12:09.8 12:09.8 12:09.8 12:09.8 12:09.8 12:09.8 12:09.8 12:09.8 12:09.8 12:09.8 12:09.8 12:09.8 12:09.8 12:09.8 12:09.8 12:09.8 12:09.8 12:09.8 12:09.8 12:09.8 12:09.8 12:09.8 12:09.8 12:09.8 12:09.8 12:09.8 12:09.8 12:09.8 12:09.8 12:09.8 12:09.8 12:09.8 12:09.8 12:09.8 12:09.8 12:09.8 12:09.8 12:09.8 12:09.8 12:09.8 12:09.8 12:09.8 12:09.8 12:09.8 12:09.8 12:09.8 12:09.8 12:09.8 12:09.8 12:09.8 12:09.8 12:09.8 12:09.8 12:09.8 12:09.8 12:09.8 12:09.8 12:09.8 12:09.8 12:09.8 12:0	4	496	Corvontae Williams	135	474	19:42.2	1:11:16.4	4:29.9				
Team Score (places):Inc. Average Time:	5	491	Truvail Johnson	137	611	20:49.8	1:32:06.2	5:37.6				
1 28 Isaac Ramos Less Than 5 12:09.8 12:09.8 2 27 Marvin Ramirez Less Than 5 13:09.3 25:19.2 3 21 Dakari Bailey Less Than 5 14:37.3 39:56.5 4 23 Justin Etuk Less Than 5 16:40.7 56:37.3 Team - Bradley Finish Position - Inc. Team Score (places):Inc. Average Time: 1 47 Grant Fouts Less Than 5 12:57.6 12:57.6 2 49 Andrew Mann Less Than 5 13:44.4 26:42.0 3 51 Ayden Schroeder Less Than 5 19:33.6 46:15.7 Team - Homewood Flossmoor Finish Position - Inc. Team Score (places):Inc. Average Time: 1 123 William Brooks Less Than 5 12:54.3 12:54.3 2 130 Umar Ryan Less Than 5 14:27.2 27:21.6 3 131 Michael Shelley Less Than 5 14:31.6 41:53.2 </td <td colspan="2">Team - Bloom</td> <td>Bloom</td> <td></td> <td>Finish Positio</td> <td>n - Inc.</td> <td></td> <td></td>	Team - Bloom		Bloom		Finish Positio	n - Inc.						
2 27 Marvin Ramirez Less Than 5 13:09.3 25:19.2 3 21 Dakari Bailey Less Than 5 14:37.3 39:56.5 4 23 Justin Etuk Less Than 5 16:40.7 56:37.3 Team - Bradley Finish Position - Inc. Team Score (places):Inc. Less Than 5 12:57.6 12:57.6 1 47 Grant Fouts Less Than 5 12:57.6 12:57.6 2 49 Andrew Mann Less Than 5 13:44.4 26:42.0 3 51 Ayden Schroeder Less Than 5 19:33.6 46:15.7 Team - Homewood Flossmoor Team Score (places):Inc. Finish Position - Inc. 1 123 William Brooks Less Than 5 12:54.3 12:54.3 2 130 Umar Ryan Less Than 5 14:27.2 27:21.6 3 131 Michael Shelley Less Than 5 14:31.6 41:53.2 Team - Illiana Christian Finish Position - Inc. Team Score (places):Inc. Average Time:	-	Team	Score (places):Inc.			Avera	ge Time:					
3 21 Dakari Bailey Less Than 5 14:37.3 39:56.5 4 23 Justin Etuk Less Than 5 16:40.7 56:37.3 Team - Bradley Finish Position - Inc. Team Score (places):Inc. Average Time: 1 47 Grant Fouts Less Than 5 12:57.6 12:57.6 2 49 Andrew Mann Less Than 5 13:44.4 26:42.0 3 51 Ayden Schroeder Less Than 5 19:33.6 46:15.7 Team - Homewood Flossmoor Finish Position - Inc. Average Time: 1 123 William Brooks Less Than 5 12:54.3 12:54.3 2 130 Umar Ryan Less Than 5 14:27.2 27:21.6 3 131 Michael Shelley Less Than 5 14:31.6 41:53.2 Team - Illiana Christian Finish Position - Inc. Team Score (places):Inc. Average Time:	1	28	Isaac Ramos	Less Than 5		12:09.8	12:09.8	0:00.0				
4 23 Justin Etuk Less Than 5 16:40.7 56:37.3 Team - Bradley Finish Position - Inc. Team Score (places):Inc. Average Time: 1 47 Grant Fouts Less Than 5 12:57.6 12:57.6 2 49 Andrew Mann Less Than 5 13:44.4 26:42.0 3 51 Ayden Schroeder Less Than 5 19:33.6 46:15.7 Team - Homewood Flossmoor Finish Position - Inc. 1 123 William Brooks Less Than 5 12:54.3 12:54.3 2 130 Umar Ryan Less Than 5 14:27.2 27:21.6 3 131 Michael Shelley Less Than 5 14:31.6 41:53.2 Team - Illiana Christian Finish Position - Inc. Team Score (places):Inc. Average Time:	2	27	Marvin Ramirez	Less Than 5		13:09.3	25:19.2	0:59.5				
Team - Bradley Finish Position - Inc. Team Score (places):Inc. Average Time: 1 47 Grant Fouts Less Than 5 12:57.6 12:57.6 2 49 Andrew Mann Less Than 5 13:44.4 26:42.0 3 51 Ayden Schroeder Less Than 5 19:33.6 46:15.7 Team - Homewood Flossmoor Finish Position - Inc. Team Score (places):Inc. Average Time: 1 123 William Brooks Less Than 5 12:54.3 12:54.3 2 130 Umar Ryan Less Than 5 14:27.2 27:21.6 3 131 Michael Shelley Less Than 5 14:31.6 41:53.2 Team - Illiana Christian Finish Position - Inc. Team Score (places):Inc. Average Time:	3	21	Dakari Bailey	Less Than 5		14:37.3	39:56.5	2:27.4				
Team Score (places):Inc. Average Time: 1 47 Grant Fouts Less Than 5 12:57.6 12:57.6 2 49 Andrew Mann Less Than 5 13:44.4 26:42.0 3 51 Ayden Schroeder Less Than 5 19:33.6 46:15.7 Team - Homewood Flossmoor Finish Position - Inc. Team Score (places):Inc. Average Time: 1 123 William Brooks Less Than 5 12:54.3 12:54.3 2 130 Umar Ryan Less Than 5 14:27.2 27:21.6 3 131 Michael Shelley Less Than 5 14:31.6 41:53.2 Team - Illiana Christian Finish Position - Inc. Team Score (places):Inc. Average Time:	4	23	Justin Etuk	Less Than 5		16:40.7	56:37.3	4:30.9				
1 47 Grant Fouts Less Than 5 12:57.6 12:57.6 2 49 Andrew Mann Less Than 5 13:44.4 26:42.0 3 51 Ayden Schroeder Less Than 5 19:33.6 46:15.7 Team - Homewood Flossmoor Finish Position - Inc. Team Score (places):Inc. Average Time: 1 123 William Brooks Less Than 5 12:54.3 12:54.3 2 130 Umar Ryan Less Than 5 14:27.2 27:21.6 3 131 Michael Shelley Less Than 5 14:31.6 41:53.2 Team - Illiana Christian Finish Position - Inc. Team Score (places):Inc. Average Time:	T	eam -	Bradley		Finish Position - Inc.							
2 49 Andrew Mann Less Than 5 13:44.4 26:42.0 3 51 Ayden Schroeder Less Than 5 19:33.6 46:15.7 Team - Homewood Flossmoor Finish Position - Inc. Average Time: 1 123 William Brooks Less Than 5 12:54.3 12:54.3 2 130 Umar Ryan Less Than 5 14:27.2 27:21.6 3 131 Michael Shelley Less Than 5 14:31.6 41:53.2 Team - Illiana Christian Finish Position - Inc. Team Score (places):Inc. Average Time:	-	Team	Score (places):Inc.			Avera	ge Time:					
Team - Homewood Flossmoor Team Score (places):Inc. Team Brooks Team - Homewood Flossmoor Team Score (places):Inc. Less Than 5 19:33.6 Finish Position - Inc. Average Time: Less Than 5 12:54.3 12:54.3 Less Than 5 14:27.2 27:21.6 Team - Illiana Christian Team Score (places):Inc. Finish Position - Inc. Average Time:	1	47	Grant Fouts	Less Than 5		12:57.6	12:57.6	0:00.0				
Team - Homewood Flossmoor Team Score (places):Inc. 1 123 William Brooks 2 130 Umar Ryan 3 131 Michael Shelley Team - Illiana Christian Team Score (places):Inc. Finish Position - Inc. Average Time: Less Than 5 12:54.3 12:54.3 Less Than 5 14:27.2 27:21.6 Less Than 5 14:31.6 41:53.2 Finish Position - Inc. Average Time:	2	49	Andrew Mann	Less Than 5		13:44.4	26:42.0	0:46.8				
Team Score (places):Inc. Average Time: 1 123 William Brooks Less Than 5 12:54.3 12:54.3 2 130 Umar Ryan Less Than 5 14:27.2 27:21.6 3 131 Michael Shelley Less Than 5 14:31.6 41:53.2 Team - Illiana Christian Finish Position - Inc. Team Score (places):Inc. Average Time:	3	51	Ayden Schroeder	Less Than 5		19:33.6	46:15.7	6:36.0				
1 123 William Brooks Less Than 5 12:54.3 12:54.3 2 130 Umar Ryan Less Than 5 14:27.2 27:21.6 3 131 Michael Shelley Less Than 5 14:31.6 41:53.2 Team - Illiana Christian Finish Position - Inc. Team Score (places):Inc.	T	eam -	Homewood Flossmoor		Finish Position	n - Inc.						
2 130 Umar Ryan Less Than 5 14:27.2 27:21.6 3 131 Michael Shelley Less Than 5 14:31.6 41:53.2 Team - Illiana Christian Finish Position - Inc. Team Score (places):Inc. Average Time:	-	Team	Score (places):Inc.			Avera	ge Time:					
3 131 Michael Shelley Less Than 5 14:31.6 41:53.2 Team - Illiana Christian Finish Position - Inc. Team Score (places):Inc. Average Time:	1	123	William Brooks					0:00.0				
Team - Illiana Christian Finish Position - Inc. Team Score (places):Inc. Average Time:	2	130	Umar Ryan	Less Than 5		14:27.2	27:21.6	1:32.9				
Team Score (places):Inc. Average Time:	3	131	Michael Shelley	Less Than 5		14:31.6	41:53.2	1:37.2				
	T	eam -	Illiana Christian		Finish Position	on - Inc.						
1 136 Aston Podlin Less Than 5 12:36.5 12:36.5	•	Team	Score (places):Inc.			Avera	ge Time:					
	1	136	Aston Podlin	Less Than 5		12:36.5	12:36.5	0:00.0				

Race Date
September 27, 2018

Final Team Results

Boys

FRESHMAN BOYS

		•	ciass - A cia	SS A			
	Bib N	o <u>Name</u>	Overall <u>Place</u>	Cumulative <u>Place</u>	<u>Time</u>	Cumulative <u>Time</u>	Time <u>Back</u>
Т	eam -	Illiana Christian		Finish Positio	n - Inc.		
•	Team	Score (places):Inc.			Avera	ige Time:	
2	140	Brady Vroom	Less Than 5	j	12:50.0	25:26.6	0:13.4
3	133	Logan Boersma	Less Than 5	}	13:01.9	38:28.5	0:25.3
4	134	Trevor Eeingenburg	Less Than 5	3	13:39.4	52:08.0	1:02.9
Т	eam -	Lockport		Finish Positio	n - Inc.		
	Team	Score (places):lnc.			Avera	ge Time:	
1	279	Joel Gonzalez	Less Than 5	;	13:09.6	13:09.6	0:00.0
2	280	Jack Kajmowicz	Less Than 5	i	14:13.7	27:23.3	1:04.0
3	282	Matas Mikuckas	Less Than 5	i	15:00.8	42:24.2	1:51.1
Т	eam -	Oak Lawn		Finish Positio	n - Inc.	•	
•	Team	Score (places):Inc.			Avera	ge Time:	
1	317	Mo'Men Jaber	Less Than 5		27:10.2	27:10.2	0:00.0
T	eam -	Providence Catholic		Finish Positio	n - Inc.		
•	Team	Score (places):Inc.			Avera	ge Time:	
1	358	Brian Matton	Less Than 5		14:04.2	14:04.2	0:00.0
2	360	Alex Piet	Less Than 5		14:41.3	28:45.6	0:37.1
3	356	Mike Kirchner	Less Than 5		15:04.1	43:49.7	0:59.8
T	eam -	Rich Central		Finish Position	n - Inc.		
-	Team	Score (places):Inc.			Avera	ge Time:	
1	363	Steffon May	Less Than 5		18:07.2	18:07.2	0:00.0
T	eam -	Rich South		Finish Position	n - Inc.		•
-	Team	Score (places):Inc.			Avera	ge Time:	
1	367	Chris Montgomery	Less Than 5		13:32.8	13:32.8	0:00.0
2	368	•	Less Than 5		13:50.2	27:23.1	0:17.4
3	369	Jermaine Taylor	Less Than 5		16:55.9	44:19.0	3:23.0
4	365	Langley Forte	Less Than 5		17:32.9	1:01:52.0	4:00.1
		TF South		Finish Position	n - Inc.		
٦	Team :	Score (places):Inc.			Avera	ge Time:	
1	479	Lyonel Hodges	Less Than 5		13:57.0	13:57.0	0:00.0
2	486	Jake Stone	Less Than 5		14:04.9	28:02.0	0:07.8
3	481 ——	Nate Kooi	Less Than 5		14:10.3	42:12.3	0:13.2
Meet he	eld in O	rland Park, IL. Results by Race Time,	8			09/27/2018	07:26:35

Race Date September 27, 2018

JOE MOTIMER CROSS COUNTRY INVITATIONAL

Final Team Results

Boys

FRESHMAN BOYS

			Overall	Cumulative		Cumulative	Time		
	<u>Bib No</u>	<u>Name</u>	<u>Place</u>	<u>Place</u>	<u>Time</u>	<u>Time</u>	<u>Back</u>		
T	eam - 1	ΓF South		Finish Position	on - Inc.				
٦	Team S	Score (places):Inc.	-		Averaç	ge Time:			
4	482	Manuel Lopez	Less Than	5	16:36.5	58:48.8	2:39.4		
T	eam - 1	Tinley Park		Finish Position	on - Inc.				
٦	ream S	Score (places):Inc.			Averaç	ge Time:			
1	651	Eddie Mankiewicz	Less Than	5	15:54.8	15:54.8	0:00.0		
2	656	Erich Wu	Less Than	5	16:13.1	32:07.9	0:18.3		
3	655	Josh Smith	Less Than	5	25:00.6	57:08.5	9:05.8		
T	eam - 1	Thornton		Finish Position - Inc.					
٦	Гeam S	Score (places):Inc.			Averag	ge Time:			
1	662	Shane Watkins	Less Than	5	14:03.5	14:03.5	0:00.0		
2	661	Yordi Perez	Less Than	5	14:08.1	28:11.6	0:04.6		
3	658	Steven Daniels	Less Than	5 .	14:31.2	42:42.9	0:27.7		
4	657	Dajon Bush	Less Than	5	15:11.4	57:54.3	1:07.8		
T	eam - 1	Thornwood		Finish Position - Inc.					
-	ream S	Score (places):Inc.			Avera	ge Time:			
1	666	Jermaine Johnson	Less Than	5	16:27.6	16:27.6	0:00.0		
2	664	Moussa Bocoum	Less Than	5	18:57.3	35:25.0	2:29.6		

Race Date
September 27, 2018

Final Team Results

Boys

SOPHOMORE BOYS

	Bib N	<u>o Name</u>	Overall Place	Cumulative Place	<u>Time</u>	Cumulative <u>Time</u>	Time <u>Back</u>	
т		Sandburg	F	inish Positio	on - 1			
		Score (places):82	•			ge Time: 17:	16.0	
		C0010 (pid000).02			Avoia	ge 111110. 17.	10.0	
1	392	Ahmed Alhayek	6	6	16:45.6	16:45.6	0:00.0	
2	415	Tommy Sieczkowski	7	13	16:51.9	33:37.6	0:06.3	
3	402	Indy Hauter	22	35	17:33.4	51:11.0	0:47.8	
4	395	Naail Chaudhry	23	· 58	17:34.2	1:08:45.3	0:48.6	
5	411	Michael Molloy	24	82	17:34.7	1:26:20.0	0:49.0	
6	412	Colin Pearson	(36)	(118)	17:59.9	1:44:19.9	1:14.2	
7	423	Noah White	(41)	(159)	18:13.7	2:02:33.6	1:28.0	
8	406	Sean Kirby	More Than 7		19:46.6	2:22:20.3	3:01.0	
T	eam -	Lockport	F	inish Positio	n - 2			
-	Team	Score (places):106			Avera	ge Time: 17:	23.6	
1	283	Austin Molitor	4	4	16:43.4	16:43.4	0:00.0	
2	284	Tim Neilsen	5	9	16:44.9	33:28.4	0:01.4	
3	273	Frank Biamonte	10	19	17:00.6	50:29.0	0:17.1	
4	289	John Szwab	27	46	17:46.4	1:08:15.4	1:02.9	
5	277	Dylan Dizonno	60	106	18:42.7	1:26:58.2	1:59.2	
6	281	Collin Lippe	(89)	(195)	19:45.6	1:46:43.8	3:02.1	
7	272	Ryan Bennett	(118)	(313)	23:02.0	2:09:45.8	6:18.5	
T	eam -	LW West	F	Finish Position - 3				
	Геат	Score (places):134			Avera	ge Time: 17:	41.4	
1	266	Bobby Ryan	12	12	17:06.0	17:06.0	0:00.0	
2	249	Jack Auchstetter	16	28	17:21.4	34:27.5	0:15.4	
3	265	Nicholas Reyes	21	49	17:33.1	52:00.6	0:27.0	
4	260	Robert Macle	30	79	17:50.9	1:09:51.6	0:44.8	
5	264	Caden Pearl	55	134	18:35.5	1:28:27.1	1:29.5	
6	270	Jacob Weber	(76)	(210)	19:20.4	1:47:47.5	2:14.3	
7	258	Nathaniel Knutson	(79)	(289)	19:27.9	2:07:15.5	2:21.8	
8	256	Daniel Fish	More Than 7		19:33.1	2:26:48.7	2:27.1	
9	257	Jake Gryga	More Than 7		19:42.4	2:46:31.1	2:36.3	
10	271	Ryan Willis	More Than 7		19:57.2	3:06:28.3	2:51.2	
11	268	Ryan Stripeik	More Than 7		22:36.9	3:29:05.3	5:30.9	
		DG South	F	inish Positio	n - 4			
٦	Team (Score (places):161			Avera	ge Time: 17:	54.6	
1	83	Colin Meyer	25	25	17:39.9	17:39.9	0:00.0	
2	96	Nolan Witt	29	54	17:49.3	35:29.3	0:09.3	
3	68	Luc Alvarez	33	87	17:52.2	53:21.5	0:12.3	

. <u>Race Date</u> September 27, 2018

Final Team Results

Boys

SOPHOMORE BOYS

	Bib Ne	o Name	Overall <u>Place</u>	Cumulative Place	<u>Time</u>	Cumulative <u>Time</u>	Time <u>Back</u>
Т	eam -	DG South	F	inish Positio	n - 4		
		Score (places):161	•		_	go Timos 47.	540
	Cam	ocore (places). To I			Avera	ge Time: 17:	54.6
4	78	Sam Hudec	34	121	17:59.3	1:11:20.9	0:19.3
5	87	Nick Novotny	40	161	18:12.0	1:29:33.0	0:32.1
6	75	Angel Galvan	(42)	(203)	18:14.2	1:47:47.2	0:34.2
7	95	Ben Tunney	(45)	(248)	18:18.0	2:06:05.3	0:38.1
8	70	Caleb Deboer	More Than 7		18:31.0	2:24:36.3	0:51.0
9	79	Axel Huerta	More Than 7		19:33.8	2:44:10.2	1:53.9
10	77	James Ha	More Than 7		20:08.2	3:04:18.4	2:28.3
11	82	Zach McGrath	More Than 7		20:10.6	3:24:29.1	2:30.6
12	72	Izak Diaz	More Than 7		21:02.1	3:45:31.3	3:22.1
T	eam -	Eisenhower	F	inish Positio	n - 5		
-	Team	Score (places):175			Avera	ge Time: 17:	58.0
1	108	Josiah Sianez	14	14	17:11.3	17:11.3	0:00.0
2	111	Elder Trujillo	17	31	17:24.1	34:35.4	0:12.7
3	101	Jonathan Jacobo	20	51	17:29.3	52:04.8	0:17.9
4	99	Ivan Garcia	52	103	18:29.1	1:10:34.0	1:17.7
5	97	Miguel Barrera	72	175	19:16.2	1:29:50.2	2:04.8
6	102	Ed Lozano	(90)	(265)	19:48.6	1:49:38.9	2:37.2
7	103	Edgar Martinez	(103)	(368)	20:49.2	2:10:28.1	3:37.8
8	106	Brandon Moreno	More Than 7		21:59.9	2:32:28.0	4:48.5
9	112	Angel Verduzco	More Than 7		22:19.7	2:54:47.8	5:08.3
10	104	Ruben Martinez	More Than 7		25:57.9	3:20:45.8	8:46.5
T	eam -	Joliet Central	F	inish Positio	n - 6		
•	Team	Score (places):209			Avera	ge Time: 18:	01.7
1	147	Jay Dworak	1	1	16:07.7	16:07.7	0:00.0
2	169	Erik Tejeda	43	44	18:15.1	34:22.9	2:07.4
3	141	Ansel Alvarado	46	90	18:20.9	52:43.9	2:13.1
4	166	Leonardo Ramos	53	143	18:29.5	1:11:13.4	2:21.8
5	143	Sylvester Brady	66	209	18:55.4	1:30:08.8	2:47.6
6	155	Eddie Martinez	(81)	(290)	19:28.5	1:49:37.3	3:20.7
7	158	Angel Melgarejo	(82)	(372)	19:33.4	2:09:10.8	3:25.7
8	148	William Hansen	More Than 7		20:21.0	2:29:31.8	4:13.2
9	161	Adam Montenegro	More Than 7		20:27.8	2:49:59.7	4:20.0
10	156	Kavourise McClure	More Than 7		20:56.8	3:10:56.5	4:49.0
11	160	Breadon Mink	More Than 7		21:19.3	3:32:15.8	5:11.5
12	149	Diego Hoyos	More Than 7		22:40.5	3:54:56.4	6:32.7
13	146	Victor De Los Santos	More Than 7		23:20.6	4:18:17.0	7:12.8
14	151	August Lewis	More Than 7		24:32.5	4:42:49.5	8:24.7

Race Date
September 27, 2018

Final Team Results

Boys

SOPHOMORE BOYS

			Class - A Class	A			
			Overall	Cumulative		Cumulative	Time
	Bib N	<u>o Name</u>	<u>Place</u>	<u>Place</u>	<u>Time</u>	<u>Time</u>	<u>Back</u>
T	eam -	Joliet Central	F	inish Positic	on - 6		
-	Team	Score (places):209		•	Avera	ge Time: 18	:01.7
15	159	Marcus Miller	More Than 7		32:18.4	5:15:07.9	16:10.6
T	eam -	Br. Rice	F	inish Positic	on - 7		
	Team	Score (places):209			Avera	ge Time: 18	:08.9
1	30	Eddie Burke	2	2	16:31.8	16:31.8	0:00.0
2	31	Mikey Corcoran	19	21	17:29.1	34:00.9	0:57.2
3	32	Sean Deane	49	70	18:26.4	52:27.3	1:54.6
4	40	Matt Quattrocchi	68	138	19:05.9	1:11:33.3	2:34.1
5	34	Kyle Gallagher	71	209	19:11.1	1:30:44.4	2:39.3
6	37	Kevin Lynch	(84)	(293)	19:38.6	1:50:44.4	3:06.8
To	eam -	Andrew	F	inish Positic	on - 8		
٦	Гeam	Score (places):247			Avera	ge Time: 18:	25.4
1	10	Collin Landers	15	15	17:14.7	17:14.7	0:00.0
2	16	Luke Snedden	18	33	17:28.1	34:42.9	0:13.3
3	7	Nathan Haynie	63	96	18:49.5	53:32.5	1:34.7
4	3	Anthony Castillo	65	161	18:55.0	1:12:27.5	
5	17	Josh Subang	86	247			1:40.2
6	2	Aidan Bressanelli	(96)		19:39.8	1:32:07.3	2:25.0
7	4	Sean Cuba		(343)	20:04.5	1:52:11.8	2:49.7
8	1	Malik Aldabbagh	(98)	(441)	20:10.1	2:12:21.9	2:55.3
			More Than 7		25:41.1	2:38:03.1	8:26.3
		Riverside-Brookfield	Fi	nish Positio	n - 9		
	eam	Score (places):267			Avera	ge Time: 18:	34.8
1	388	Quinn Vannice	37	37	18:08.1	18:08.1	0:00.0
2	377	Peter Kallas	47	84	18:24.5	36:32.7	0:16.4
3	374	Cruz Herrera	57	141	18:37.1	55:09.8	0:29.0
4	383	Jovani Nava	59	200	18:40.7	1:13:50.6	0:32.6
5	390	Eric Watson	67	267	19:03.6	1:32:54.2	0:55.5
6	391	Mikey Zamudio	(74)	(341)	19:17.2	1:52:11.5	1:09.1
7	385	Ben Perry	(101)	(442)			
8	381	Ethan Miller	More Than 7	(442)	20:29.9	2:12:41.4	2:21.8
9	373	Nate Goodman	More Than 7		20:50.1 24:18.4	2:33:31.6 2:57:50.0	2:42.0 6:10.2
Te	eam -	Joliet West	Fi	nish Positio	n - 10		
T	eam	Score (places):285			Avera	ge Time: 18:	41.3
1	183	Jake Pollack	32	32	17:51.9	17:51.9	0:00.0

Race <u>Date</u> September 27, 2018

Final Team Results

Boys

SOPHOMORE BOYS

	Bib No	o <u>Name</u>	Overall <u>Place</u>	Cumulative <u>Place</u>	<u>Time</u>	Cumulative <u>Time</u>	Time <u>Back</u>
To	eam -	Joliet West	•	Finish Positio	n - 10		
7	ream :	Score (places):285				ge Time: 18:	41.3
2	180	Patrick Olson	44	76	18:15.8	36:07.8	0:23.8
3	188	Chris Velez	64	140	18:50.3	54:58.1	0:58.3
4	181	Gabino Olvera	70	210	19:09.0	1:14:07.2	1:17.0
5	177	Felix Jahn	75	285	19:19.6	1:33:26.8	1:27.6
6	179	Erick Morales	(95)	(380)	19:59.3	1:53:26.2	2:07.4
7	176	Xander Gottner	(97)	(477)	20:06.6	2:13:32.8	2:14.6
8	185	Miguel Salas	More Than 7	7	21:21.3	2:34:54.2	3:29.4
To	eam -	LW East		Finish Positio	n - 11		
1	Team :	Score (places):291			Avera	ge Time: 18:	45.5
1	221	Nolan Enright	28	28	17:46.7	17:46.7	0:00.0
2	235	Ryan O'Connor	39	67	18:10.6	35:57.3	0:23.9
3	237	Steven Roberts	58	125	18:40.5	54:37.9	0:53.8
4	236	Luke Pomes	78	203	19:25.8	1:14:03.7	1:39.1
5	222	Zachary Erickson	88	291	19:43.9	1:33:47.7	1:57.2
6	232	Ethan Mills	(92)	(383)	19:53.5	1:53:41.2	2:06.8
7	224	Jacob Fisher	(94)	(477)	19:58.6	2:13:39.8	2:11.9
8	223	Andrew Ernst	More Than 7	· ·	20:05.6	2:33:45.5	2:18.9
9	217	Rohan Chaudhary	More Than 7	7	20:07.0	2:53:52.5	2:20.3
10	230	Zach Martino	More Than 7	7	20:09.2	3:14:01.8	2:22.5
11	225	Anthony Flores	More Than 7	7	20:48.8	3:34:50.6	3:02.0
12	233	Noah Mize	More Than 7	7	21:09.7	3:56:00.4	3:23.0
13	228	Joseph Hauser	More Than 7	7	21:25.3	4:17:25.7	3:38.6
14	213	Payton Blanchard	More Than 7	7	21:41.8	4:39:07.5	3:55.0
15	210	Matthew Akin	` More Than 7	7	22:19.2	5:01:26.8	4:32.5
16	214	lan Blankenburg	More Than 7	7	22:22.8	5:23:49.6	4:36.1
17	229	Ben Malcom	More Than 7	7	22:29.8	5:46:19.5	4:43.1
18	246	Trevor Vuillaume	More Than 7	7	23:33.9	6:09:53.4	5:47.2
19	220	Sawyer Eaton	More Than 7	7	23:50.3	6:33:43.7	6:03.6
20	231	Samuel McKee	More Than 7	7	24:37.3	6:58:21.1	6:50.6
21	241	Jacob Shalabi	More Than 7	7	24:48.8	7:23:10.0	7:02.1
22	218	Mitchell Dahlstrom	More Than 7	7	25:22.2	7:48:32.2	7:35.5
23	242	Abdelkader Shukair	More Than 7	7	28:24.3	8:16:56.5	10:37.5
T	eam -	Oak Lawn		Finish Positio	n - 12		
٦	Team :	Score (places):296			Avera	ge Time: 18:	42.4
1	321	Jadon Pirkl	3	3	16:38.8	16:38.8	0:00.0
2	316	Gavin Hampton	61	64	18:45.5	35:24.4	2:06.7
3	320	Dominic Niceforo	62	126	18:47.0	54:11.4	2:08.1

Race Date
September 27, 2018

Final Team Results

Boys

SOPHOMORE BOYS

			Overall Place		Cumulative Place	<u>Time</u>	Cumulative <u>Time</u>	Time <u>Back</u>
	Bib No	<u>Name</u>	<u>r race</u>				<u> </u>	Buon
T	eam -	Oak Lawn		Fi	nish Positio	n - 12		
-	Team	Score (places):296				Avera	ge Time: 18:	42.4
4	318	Fares Marzouk	77		203	19:24.7	1:13:36.1	2:45.8
5	313	Robert Cook	93		296	19:56.0	1:33:32.2	3:17.1
6	311	Mustafa Abdelmuti	(102)		(398)	20:42.0	1:54:14.2	4:03.2
7	322	Alan Prymon	(104)		(502)	20:49.8	2:15:04.0	4:10.9
8	328	Corbin Rupsch	More Than	7		21:33.1	2:36:37.1	4:54.2
9	327	Giovanni Rodriguez	More Than	7		21:42.0	2:58:19.2	5:03.1
10	330	Gavin Sheehan	More Than	7		22:14.8	3:20:34.0	5:35.9
11	326	Matthew Rios	More Than	7		22:41.9	3:43:16.0	6:03.1
12	332	Cristian Zavala	More Than	7		22:52.1	4:06:08.1	6:13.2
13	315	Julian Gonzalez	More Than	7		23:24.1	4:29:32.2	6:45.2
14	312	Michal Chowaniec	More Than	7		25:23.4	4:54:55.6	8:44.5
15	314	Alexander Cruz	More Than	7		29:22.0	5:24:17.6	12:43.1
16	323	Anthony Rangel	More Than	7		30:19.9	5:54:37.5	13:41.0
T	eam -	Lemont		Fi	nish Positic	on -' 13		
-	Team	Score (places):326				Avera	ge Time: 18	58.3
1	196	Niko Vallianatos	13 ·		13	17:08.1	17:08.1	0:00.0
2	193	Evan Schiffman	54		67	18:31.2	35:39.3	1:23.1
3	189	Matt Deuschle	69		136	19:08.2	54:47.6	2:00.1
4	191	Joe Kibbon	91		227	19:49.2	1:14:36.8	2:41.1
5	195	Andrew Tilly	. 99		326	20:14.8	1:34:51.6	3:06.7
6	192	Sunny Rana	(114)		(440)	22:24.6	1:57:16.3	5:16.5
T	eam -	LW Central		Fi	nish Positic	n - 14		
-	Team	Score (places):327				Avera	ge Time: 19:	08.7
1	204	Jay Parker	26		26	17:43.4°	17:43.4	0:00.0
2	201	Kevin Martin	35		61	17:59.6	35:43.0	0:16.2
3	205	Sarthak Shah	73		134	19:16.5	54:59.6	1:33.1
4	202	Marcus McCarty	83		217	19:35.3	1:14:34.9	1:51.8
5	197	Nicholas Chesla	110		327	21:08.8	1:35:43.7	3:25.3
T	eam -	Bradley		Fi	nish Positic	n - 15		
-	Team	Score (places):332			•	Avera	ge Time: 19:	49.2
1	45	Brendan Dalcanton	8		8	16:53.5	16:53.5	0:00.0
2	50	Cal Mulder	48		56	18:25.7	35:19.2	1:32.1
3	42	Matthew Anderson	50		106	18:27.4	53:46.7	1:33.8
4	53	Isaiah Swilley	105		211	20:52.9	1:14:39.6	3:59.4
5	48	Kyle Lovell	121		332	24:26.3	1:39:06.0	7:32.7
								•

Race Date
September 27, 2018

Final Team Results

Boys

SOPHOMORE BOYS

			Overall	Cumulative		Cumulative	Time
	Bib No	o Name	<u>Place</u>	Place	<u>Time</u>	Time	Back
		Bradley		Finish Position	n - 15		
		•		riiisii rosiuo		Times 40	40.0
•	eam	Score (places):332			Avera	ge Time: 19:	49.2
6	43	Carson Chisum	(125)	(457)	25:52.1	2:04:58.1	8:58.5
Te	eam -	Bremen		Finish Positio	n - 16		
7	eam	Score (places):360			Avera	ge Time: 19:	20.1
1	56	Zach Casper	38	38	18:10.2	18:10.2	0:00.0
2	55	Bryan Barban	51	89	18:28.1	36:38.4	0:17.9
3	63	Miguel Serrato	80	169	19:28.2	56:06.6	1:17.9
4	58	Kevin Guerrero	85	254	19:39.4	1:15:46.0	1:29.1
5	64	Ernesto Silva	106	360	20:54.4	1:36:40.4	2:44.1
6	62	Jeremy Santiago	(109)	(469)	21:06.2	1:57:46.7	2:55.9
Te	eam -	Plainfield Central		Finish Positio	n - 17		
٦	Team	Score (places):377			Avera	ge Time: 20:	04.2
1	333	Tommy Adelman	9	9	16:54.5	16:54.5	0:00.0
2	339	Colin Graefen	31	40	17:51.6	34:46.2	0:57.0
3	336	Gabe Feehan	108	148	21:04.9	55:51.2	4:10.4
4.	335	Luke Edmondson	112	260	21:38.8	1:17:30.0	4:44.2
5	338	Johnny Gould	117	377	22:51.1	1:40:21.2	5:56.5
6	351	Alec Ruiz	(123)	(500)	24:44.7	2:05:06.0	7:50.2
7	340	Diego Herrera	(124)	(624)	24:46.9	2:29:52.9	7:52.3
8	353	Frank Tribble	More Than 7	(02.)	25:06.9	2:54:59.8	8:12.3
9	341	Justin Irizarry	More Than 7		25:48.7	3:20:48.5	8:54.1
		•	Wore man 7	Platate Basidia		0.20.40.0	0.0-1.1
		Homewood Flossmoor		Finish Position			
7	Гeam _.	Score (places):401			Avera	ge Time: 20:	:12.7
1	122	lan Borrow	11	11	17:01.5	17:01.5	0:00.0
2	132	Christian Van Voorhees	56	67	18:36.9	35:38.4	1:35.3
3	127	Adam Kramer	107	174	21:01.0	56:39.5	3:59.4
4	129	Harrison Ogunbote	111	285	21:33.4	1:18:12.9	4:31.8
5	121	Aygeon Abner	116	401	22:50.4	1:41:03.4	5:48.9
6	126	Chin Hanson	(119)	(520)	24:07.5	2:05:11.0	7:06.0
7	125	Antonio Chambers	(120)	(640)	24:08.0	2:29:19.0	7:06.4
T	eam -	Tinley Park		Finish Position	on - 19		
-	Геат	Score (places):537			Avera	ige Time: 21	:49.8
1	650	Latrell Lloyd	87	87	19:40.3	19:40.3	0:00.0
2	497	Kendrick Dow	100	187	20:26.3	40:06.6	0:45.9
2	49/	Kendlick Dow	100	107	20.20.3	+0.00.0	0.70.3

Race Date
September 27, 2018

Final Team Results

Boys

SOPHOMORE BOYS

		•	piass - A Cias	3 A			
	Bib N	<u>o Name</u>	Overall <u>Place</u>	Cumulative <u>Place</u>	<u>Time</u>	Cumulative <u>Time</u>	Time <u>Back</u>
Т	eam -	Tinley Park		Finish Positio	n - 19		
	Team	Score (places):537			Avera	ge Time: 21:	49.8
3	499	Adrian Izaguirre	113	300	21:56.9	1:02:03.6	2:16.5
4	498	Nitthian Gopi	115	415	22:28.2	1:24:31.8	2:47.8
5	652	Jake Mrofka	122	537	24:37.6	1:49:09.4	4:57.2
6	500	Ray Johnson	(126)	(663)	33:49.3	2:22:58.8	14:08.9
Т	eam -	Bloom		Finish Positio	n - inc.		
•	Team	Score (places):Inc.			Avera	ge Time:	
1	25	Angel Montes	Less Than 5		24:22.6	24:22.6	0:00.0
2	26	Semion Quinn	Less Than 5		24:29.3	48:51.9	0:06.7
Т	eam -	Hillcrest		Finish Positio	n - Inc.		
-	Team	Score (places):Inc.			Avera	ge Time:	
1	120	Kenton Wright	Less Than 5		19:18.6	19:18.6	0:00.0
Т	eam -	Illiana Christian		Finish Positio	n - Inc.		
-	Team	Score (places):Inc.			Avera	ge Time:	
1	137	Hayden Podlin	Less Than 5		16:56.2	16:56.2	0:00.0
2	139	Justin Vanprooyen	Less Than 5		16:59.3	33:55.5	0:03.1
3	138	Justin Vandrunen	Less Than 5		18:49.1	52:44.7	1:52.9
		Mt. Carmel		Finish Position	n - Inc.		
•	Team	Score (places):Inc.			Avera	ge Time:	
1	294	Joe Goosherst	Less Than 5		21:23.0	21:23.0	0:00.0
2		Kolton Hall	Less Than 5		22:16.0	43:39.0	0:53.0
3	291	Ethan Bouley	Less Than 5		23:27.6	1:07:06.7	2:04.6
4	292	Ben Fields	Less Than 5		24:14.0	1:31:20.7	2:51.0
		Oak Forest		Finish Position	n - Inc.		
	Team	Score (places):Inc.			Avera	ge Time:	
1	309	Guiseppi Smith	Less Than 5		20:43.2	20:43.2	0:00.0
To	eam -	Providence Catholic		Finish Position	n - Inc.		
٦	Team	Score (places):Inc.			Avera	ge Time:	
1	359	Brock O'Neill	Less Than 5		16:35.0	16:35.0	0:00.0
2	361	Gabe Spesia	Less Than 5		19:16.9	35:51.9	2:41.8
3	357 ——	Brett Laird	Less Than 5		21:12.8	57:04.7	4:37.7
Meet he	eld in O	rland Park, IL. Results by Race Time,	7			09/27/2018	3 07:27:04

Race Date September 27, 2018

JOE MOTIMER CROSS COUNTRY INVITATIONAL

Final Team Results

Boys

SOPHOMORE BOYS

Class - A Class A

		Class - A Class	A			
Bit	No Name	Overall <u>Place</u>	Cumulative Place T	<u>ime</u>	Cumulative <u>Time</u>	Time <u>Back</u>
Tean	n - Rich Central	Fi	nish Position - I	nc.		
Tea	m Score (places):Inc.		A	vera	ge Time:	
1 3	62 Montez Hall	Less Than 5	22:	58.1	22:58.1	0:00.0
Tean	n - Shepard	Fi	nish Position - I	nc.		
Tea	m Score (places):Inc.		A	vera	ge Time:	
	35 Miguel Mora	Less Than 5	17:	35.7	17:35.7	0:00.0
2 4	34 Omar Montiel	Less Than 5	17:	48.1	35:23.9	0:12.3
3 4	38 Ernest Robinson	Less Than 5	22:	44.0	58:07.9	5:08.2
Tean	n - TF North	Fi	nish Position - I	nc.		
Tea	m Score (places):Inc.		A	vera	ge Time:	
1 4	48 Edgar Godina	Less Than 5	20:	33.9	20:33.9	0:00.0
2 4	52 David Martinez	Less Than 5	21:	07.0	41:41.0	0:33.0
3 4	51 Anthony Juarez	Less Than 5	22:	11.7	1:03:52.8	1:37.8
4 4	54 Manuel Ramirez	Less Than 5	22:	23.0 ⁻	1:26:15.9	1:49.1
Tear	n - Stagg	Fi	nish Position - I	nc.		
Tea	m Score (places):Inc.		A	vera	ge Time:	
1 4	65 Gabe Duda	Less Than 5	18:	19.7	18:19.7	0:00.0
2 4	75 Devin Thielmann	Less Than 5	22:	33.0	40:52.8	4:13.3
3 4	73 Grant Schuntz	Less Than 5	24:	39.9	1:05:32.7	6:20.1
Tear	n - TF South	Fi	nish Position - l	nc.		
Tea	m Score (places):Inc.		A	vera	ge Time:	
1 4	80 Dj Kooi	Less Than 5	18:	06.3	18:06.3	0:00.0
2 4	77 Armond Gaines	Less Than 5	20:	01.8	38:08.2	1:55.5
3 4	76 Josh Flores	Less Than 5	21:	22.7	59:30.9	3:16.3
4 4	85 Owen Smith	Less Than 5	23:	29.9	1:23:00.8	5:23.5
Tear	n - Thornton	Fi	nish Position -	lnc.		
Tea	m Score (places):Inc.			Avera	ge Time:	
1 6	59 Brian Jordan	Less Than 5	19:	44.5	19:44.5	0:00.0
2 6	60 Rodigo Lopez	Less Than 5	. 22:	:53.1	42:37.6	3:08.6
Tear	m - Thornwood	Fi	inish Position -	lnc.		
Tea	m Score (places):Inc.			\vera	ge Time:	
1 6	68 Jashawn Reed	Less Than 5	19	:02.8	19:02.8	0:00.0
t held i	_ n Orland Park, IL. Results by Race Time,	8			09/27/2018	3 07:27:04
et held i	n Orland Park, IL. Results by Race Time,	ð			03/21/2010	J 01.2

Race Date
September 27, 2018

2

Final Team Results

Boys

SOPHOMORE BOYS

Bib No Name	Overali Cumul <u>Place</u> <u>Plac</u>		Cumulative <u>Time</u>	Time <u>Back</u>
Team - Thornwood	Finish F	Position - Inc.	•	
Team Score (places):Inc.		Average	e Time:	
2 669 Michael Somerville	Less Than 5	19:44.2	38:47.0	0:41.3



RUNNERS OF THE WEEK: Sean Marquardt, Ben Giblin, Ismail Tineh, Connor Devlin,

Matt Sak, Jeffrey Spaargaren

Andrew/Peoria Central/St. Charles N Invitationals

Thurs. Sept 27, Sat. Sept 29, 2018 Mid 60s sunny (Thurs), Mid 50s, calm, overcast (Sat)

COACH'S COMMENTS:

We entered the week with a focus on our pillars. We were determined to focus on being a great team, being bold, expressing gratitude and bringing love to what we do. These are the things we need to focus on. If we do, I am confident that the results will show. They certainly did last week.

At Andrew, we kicked things off with one of my favorite races of the year: the freshman race. It gives our guys a chance to race like champions. Sean Marquardt and Jackson Fornek blasted out to the front. Jackson paid the price later on, but I'd rather have that race than a safe one any day of the week. We can adjust race strategy very easily over the next four years...but if you're not willing to be bold, then it's pretty difficult to fix. Meanwhile, Marquardt was caught by a few runners after the mile and I saw a phenomenal response: he fought right back and opened up another small gap. It was just a tough response. I was really impressed with that kind of competitive mindset. Marquardt has all the makings of an all-time great. Crossing the finish line in St. Charles, Sean's first comment was, "that was fun!" Yes it was. And bringing that kind of joy to racing hard is exactly what it takes to be great. Brock Rice seemed to find his confidence throughout this race as well. He kept moving up and finished strong. It's time to take that confidence and move forward with it. I've been really excited about Owen Harty's season as well: a strong 17th place finish and another solid performance in St. Chrles as well. He quietly works hard, races tough and is progressing really well. Justin Small seemed to have a bit of a breakthrough as well. He just looked stronger and fitter than ever before. Some weeks of training after missing the summer are starting to show his ability. I was also excited to see Oamri Rogers-Carney get after it in a way that he hasn't to this point. He really seemed to be competing at a new level of desire. The sophomores followed that up with a victory at the Andrew meet to solidify the overall championship. Noah White made a strong, bold move in this race to try to bridge the gap up to Molloy and Chaudhry. Two Lockport guys landed right in front of Ahmed and Tommy...SWSC in less than two weeks! I'll say no more. So we had some good energy heading into our two Saturday invitationals. I love this weekend because we are ready to race fast after some good training, the weather usually is good and it's our last chance to really risk big and do something before SWSC. In Peoria, I was getting immediate video and text updates on the races as they progressed. Starting off with the sophomores, the update that Ahmed Alhayek, Tommy Sieczkowski and Sean Marquardt were all battling in the top 10/top 20 got the group in Peoria pumped up. That is a high powered F/S race, and those guys were out there up front. Ahmed has proven something I believe: that practicing the right way reveals a champion well before they race like a champion. I told Ahmed last spring that if he continued to practice the way he was that over four years he'd find his way to the front of the state and only a handful of runners will be left standing. He is showing that to be his trajectory this season. Michael Molloy looked strong and seems to be getting better every week. Declan Tunney continues to battle. He's got such a

great attitude. In speaking of that, I love **Tim Kircher's** attitude. He's always positive, always engaged, and has a lot of heart. And how about **Jackson** following up his bold race on Thursday with another strong race, but also a bold Homecoming proposal? I really liked what I heard and saw from this F/S group in St. Charles. It was the best performance we've had there in a number of years and it was done with some of our great values. Next the varsity went to the line to battle against the top 2 ranked teams in state. The last few years we've sent a

group to St. Charles and often they have been intimidated and raced tentatively. Last year, we finished 15th out of 20 and our first runner placed 60th. The meet only got more competitive this year with the top two ranked teams in state. So I wasn't sure what we would get from this race, but I was hopeful we were going to be bold. Much of this group has shown character throughout their years at Sandburg, so I was feeling like something good might happen. Connor Devlin wanted to get up near the front and then fight his way through the second half and beat some St. Charles runners. He did just that. When I shared the word that Devlin had beaten SCE's 6/7 runner, we knew we were ready to roll in Peoria. This is an important lesson: when we are bold and confident, it gets contagious. When we are lukewarm or negative, that is also contagious. What was growing contagious on Saturday is exactly what we want as part of our oxygen. And it wasn't just Devlin, Alex Miller went right to the front of the race. This was a hyper competitive race with some of the best in state. Alex went right after them. I love that. Ian McGrath and TJ Cosler also hammering in the 40s. It was looking good.

Jeffrey Spaargaren rolling to a huge PR right behind Miller...it was awesome racing with true courage. The byproduct was a strong 6th place finish in a quality varsity meet. One of the most impressive things coming from our open race was Cameron Weigel who broke 30:00 for the first time ever, dropping over two minutes from Reavis. His effort has been really inspiring.

In Peoria, we had seven guys really focused and ready to roll. The cool temps and lack of wind clearly indicated the conditions were ripe for fast racing. The performances in St. Charles reminded us that we were physically prepared. I was really confident heading in this race that we would race much better than two weeks ago. While doing strides, someone said, "Lyons is in black today." Everyone looked over confidently. We were ready to compete. I knew we weren't there to just run a time trial. We were there to beat people. The gun went off and Will Giblin blasted to the front, running slightly too fast, but it got our team out there. We were in great position through 800—the first segment of racing at Detweiller Park. The race didn't relax much heading toward the mile and we were off and rolling. Guys were hitting splits and in strong positions. We knew we were running faster than we ever had before. It was then time to be tough. Ben Giblin was so impressive. He was 20th place at 1.75 and running fast. Everyone in front of him was running fast, too, obviously. Ben picked them off and fought his way up to 14th place. The byproduct of competing was a fast time: 14:50. This puts Ben tied for 14th all time in Sandburg history...and that is quite a list. It also puts him faster than the Torpys' best junior times and many others. What I love about the Gibs is that they handle these racing situations like it's no big deal. Always smiling, they are paradoxically calm and motivated. Once again, it's a reminder that we need to bring joy and love to what we do. Sammy Rodriguez and Nico Calderon weren't far behind, putting fear into our competition's coaches. We had quite a tight group. We just needed our fifth right there. Ismail Tineh had a disappointing result two weeks ago and was hesitant to go and commit to racing early. I could tell by his demeanor and attitude that there was no way that was going to happen again. He was through 800 almost :10 faster this time around and had the look of someone who was going to go compete. He was aware that we needed a 5th man to step up and was consciously trying to fulfill that role for his team. His 15:25 ranks 10th all time for F/S. It was a great performance after a disappointing one a few weeks ago. Ben Walter was granted a varsity opportunity after earning it at PND. What I hoped for was a race that reflected his desire to help the team, not just "make the top 7". That goal doesn't actually help our team. He, like Ismail, showed real desire to get those fifth man point lower. Once again, the act of competing well results in a byproduct of a time you are proud of. Going for the time and focusing on that typically doesn't bring your best performance. Ben dropped 1:17 from last year when he raced Detweiller. It's been an impressive run for Ben Walter, but his mentality on Saturday demonstrated that he's not satisfied with merely "getting in the race." He wants to do something. He's on a mission. Chris Pearson led the way for us in this race, determined to bets his brother's time. Kyle Mathas has been really dedicated this season and he dropped his PR into the 17s and is racing well. Matt Sak has been such a huge part of our team's effort this year and this week was a perfect demonstration of what he brings to

It was a busy week with Homecoming, an invite on Thursday and a split squad on Saturday. We needed to be focused and ready in order to take advantage of the opportunities. Our team was in different places at different times doing different things all throughout the week, yet I felt a sense of a unified vision. We were on a unified mission. That is an accomplishment. That makes me excited about the final weeks of our season. This week, we officially turn the calendar to October. It's Championship Season. We have what it takes: championship character.

Peoria Invitational:

1. DGS—109 2. J	Lyons—122 3. York	—128 4. Sandburg—148	5. Mundelein—176	6. Huntley—214
-----------------	-------------------	-----------------------------	------------------	----------------

14. B Giblin 2:16—2:28/4:44—2:30/7:14—2:36/5:06/9:50—2:32/12:22—2:28/5:00 **14:50**

24. W Giblin 2:15—2:29/4:44—2:31/7:15—2:39/5:10/9:54—2:36/12:30—2:34/5:10 **15:04**

28. Rodriguez 2:15—2:30/4:45—2:32/7:17—2:41/5:13/9:58—2:34/12:32—2:34/5:08 **15:06**

30. Calderon 2:18—2:29/4:47—2:32/7:19—2:41/5:13/10:00—2:36/12:36—2:32/5:08 **15:08**

52. Tineh 2:20—2:33/4:53—2:34/7:27—2:42/5:16/10:09—2:39/12:48—2:37/5:18 **15:25**

56. Walter 2:19—2:33/4:52—2:35/7:27—2:42/5:17/10:09—2:40/12:49—2:40/5:20 **15:29**

72. Lehnhardt 2:20—2:33/4:53—2:35/7:28—2:43/5:18/10:11—2:40/12:51—2:48/5:21 **15:39**

F/S

	Place	1 mi	2mi	Finish
Ahmad Alhayek	5	512	(538) 10:50	(541) 16:31
Tommy Sieczkowski	10	514	(543) 10:57	(540) 16:37
Sean Marquardt	18	523	(557) 11:10	(542) 16:52
Michael Molloy	44	522	(556) 11:18	(559) 17:17
Indy Hauter	47	527	(558) 11:25	(556) 17:21
Naail Chaudhry	52	530	(606) 11:36	(605) 17:41
Oliver Durkin	. 71	536	(616) 11:52	(608) 18:00
Jackson Fornek	88	546	(614) 12:00	(604) 18:04
Colin Pearson	112	550	(627) 12:17	(611) 18:28
Owen Harty	116	600	(617) 12:17	(613) 18:30
Declan Tunney	117	552	(626) 12:18	(612) 18:31
John Durkin	168	603	(625) 12:28	(641) 19:09
Cameron Hester	188	617	(637) 12:54	(631) 19:25
Tim Kircher	195	605	(648) 12:53	(640) 19:31
Justin Small	206	612	(634) 12:46	(651) 19:37
Sean Kirby	222	625	(651) 13:16	(633) 19:49
Bobby Skrocki	336	705	(733) 14:38	(709) 21:47
Jonathon Vales	372	719	(800) 15:19	(728) 22:47
Nick Smolenski	389	721	(807) 15:28	(751) 23:19
John Weiss	409		16:29	(748) 24:17
Cameron Weigel	430			29:54

Varsity

	Place	1 mi	2mi	Finish
Connor Devlin	21	501	(5:30) 10:31(21st)	(530) 16:01
Ian McGrath	45	515	(540) 10:55 (48th)	(538) 16:33
TJ Cosler	46	515	(541) 10:56 (52nd)	(538) 16:33
Eddie Slack	55	510	(540) 10:50 (43rd)	(550) 16:40
Alex Miller	57	515	(552) 10:57 (54th)	(546) 16:43
Jeffrey Spaargaren	58		11:00 (57th)	(543) 16:43
Diego Hernandez	96	525	(605) 11:30	(600) 17:30

Open

	Place	1 mi	2mi	Finish
Chris Pearson	40	537	(618) 11:55	(557) 17:52
Kyle Mathas	43	541	(614) 11:55	(600)17:55
Sean Pittacora	45	540	(619) 11:59	(558) 17:57
Matt Sak	50	541	(618) 11:59	(609) 18:08
Andrew Carollo	54	545	(619) 12:04	(607) 18:11
Carson Bruce	78	542	(622) 12:04	(624) 18:28
Matthew Carlson	84	600	(631) 12:31	(602) 18:33
Marcelo Claure	89	542	(626) 12:08	(626) 18:34
John Cunningham	107	551	(6:31) 12:22	(623) 18:45
John Slack	127	610	(639) 12:49	(627) 19:06
Eric Kenes	144	605	(650) 12:55	(638) 19:33
Ben Williams	151	553	(701) 12:54	(6:49) 19:43
Gavin Burns	176	614	(704) 13:18	(652) 20:10
Jake Karp	179	615	(710) 13:25	(6:49) 20:14
Andrew Rohan	214		14:17	(622) 21:39
Areeb Abubaker		-	14:57	(746) 22:43

```
Andrew F/S Inv.
```

Freshman: 1. Plainfield Central—51 2. Sandburg--69 3. DGS--80 4. LWE--121 LWW—161

- 3. Marquardt 12:12
- 10. Rice 12:44
- 17. Harty 13:04
- 19. Fornek 13:07
- 20. Tunney 13:08
- 22. O Durkin 13:11
- 25. J Durkin 13:13
- 50. Small 13:39
- 52. Kircher 13:40
- 64. Hester 13:48
- 102. Carroll 14:36
- 112. J Hladish 14:55
- 113. M Hladish14:55
- 136. Skrocki 15:14
- 156. Rogers-Carney 15:53
- 157. Vales 15:53
- 171. Weiss 16:32
- 174. Smolenski 16:34
- 181. Haenke 16:41
- 219. Wiegel 20:13

Sophomore: 1. Sandburg—82 2. Lockport—106 3. LWW—134 4. DGS—161 5. Eisenhower—175

- 6. Alhayek 16:45
- 7. Sieczkowski 16:51
- 22. Hauter 17:33
- 23. Chaudhry 17:34
- 24. Molloy 17:34
- 36. Pearson 17:59
- 41. White 18:13
- 107. Kirby 19:46

Peoria High XC Invite

September 29, 2018

Results @ www.raceresultsplus.com River City Race Management

Team Scores - Boys

Boys 3A

		Top 5	5 Finishers						
Place	Team	Places	1	2	3	4	5	6*	7*
1	Downers Grove South	109	8	16	· 25	27	33	68	79
	Top 5 Times: 1:14:50.5								
2 .	Lyons Township	122	13	15	29	31	34	61	65
	Top 5 Times: 1:15:08.3								
3	York Community HS	128	3	9	19	46	51	58	106
	Top 5 Times: 1:14:45.7								
4	Sandburg High School	148	14	24	28	30	52	56	72
	Top 5 Times: 1:15:36.2								
5	Mundelein High School	176	11	17	42	43	63	70	83
	Top 5 Times: 1:15:49.0								
6	Huntley High School	214	10	12	40	71	81	99	145
	Top 5 Times: 1:16:11.1	•							
7	Edwardsville	225	5	18	23	76	103	105	123
	Top 5 Times: 1:16:10.1								
8	Naperville Central	225	1	41	47	49	87	122	142
	Top 5 Times: 1:16:03.1								
9	Maine South	232	2	21	22	80	107	112	136
	Top 5 Times: 1:16:04.6								
10	Rolling Meadows High School	249	6	36	50	73	84	88	90
	Top 5 Times: 1:16:39.1				-	٠		•	
11	Glenbrook South	292	35	44	62	74	77	115	157

804

140 186 204 206 221 225

110 152 163 184 195 203 208

Top 5 Times: 1:22:17.2

Top 5 Times: 1:24:18.3

East Moline United

Hoffman Estates High School

28

	Top 5 Times: 1:23:26.3				•				
30	Rockford East	831	26	185	202	207	211	218	224
	Top 5 Times: 1:25:24.4								
31	Alton High	942	57	216	220	222	227	228	230
	Top 5 Times: 1:30:31.2								
32	Homewood FLossmoor	950	177	181	189	190	213	217	223
	Top 5 Times: 1:26:13.0								
33	Belleville West	973	128	199	212	215	219	226	229
	Top 5 Times: 1:28:01.0								
Inc.	Belleville East	2 finishers							
Inc.	Maine East High School	4 finishers							

Peoria High XC Invite

September 29, 2018

Results @ www.raceresultsplus.com River City Race Management

Overall Finish List - Boys

Boys 3A

	•				
O'All Place	Adj Score	Bib No	Name	Team	Time Pace
1	1	1099	Thomas Shilgalis	Naperville Central	14:11.4 4:44/M
. 2	2	1004	Tommy Brady	Maine South	14:22.6 4:47/M
3	3	1967	Ethan Kern	York Community HS	14:25.0 4:48/M
4	4	879	Andrew O'Keefe	Granite City HS	. 14:29.4 4:50/M
5	5	793	Roland Prenzler	Edwardsville	14:32.5 4:51/M
. 6	6	1485	Eddie Lennon	Rolling Meadows High School	14:33.0 4:51/M
.7	7	1395	Charles Wetzel	Normal West	14:34.6 4:51/M
. 8	8	754	Edwin Siuda	Downers Grove South	14:35.5 4:52/M
9	9	1968	Daniel Klysh	York Community HS	14:38.4 4:53/M
10	10	922	Jadon Conroy	Huntley High School	14:40.7 4:53/M
11	11	1082	Dillon Blake	Mundelein High School	14:41.3 4:54/M
12	12	923	lan Geisler	Huntley High School	14:48.0 4:56/M
13	13	976	Ryan Bonfiglio	Lyons Township	14:49.2 4:56/M
14	14	1881	Ben Giblin	Sandburg High School	14:50.4 4:57/M
15	15	978	Jack Ehlert	Lyons Township	14:51.2 4:57/M
16	16	751	John Norris	Downers Grove South	14:52.2 4:57/M
17	17	1089	Robert St. Clair	Mundelein High School	14:53.2 4:58/M
18	18	788	Max Hartmann	Edwardsville	14:54.6 4:58/M
19	19	1966	Colin Hill	York Community HS	14:54.8 4:58/M
20	20	1451	Erik Snell	Prospect	14:56.0 4:59/M
21	21	1011	lan Spears	Maine South	14:57.3 4:59/M
22	22	1009	Joey Kasch	Maine South	15:00.1 5:00/M
23	23	791	Jack Pifer	Edwardsville	15:02.7 5:01/M
24	24	1882	Will Giblin	Sandburg High School	15:03.5 5:01/M
25	25	749	John Heneghan	Downers Grove South	15:05.4 5:02/M
_, 26	26	1478	Noah Friske	Rockford East	15:06.8 5:02/M

2010				r cond riigii 7.0 iiivilo	
27	27	756	James Weigel	Downers Grove South	15:07.2 5:02/M
28	28	1885	Sam Rodriguez	Sandburg High School	15:07.4 5:02/M
29	29	984	Jocqael Thorpe	Lyons Township	15:07.7 5:02/M
30	30	1879	Nicolas Calderon	Sandburg High School	15:08.9 5:03/M
31	31	977	Drew Dilcher	Lyons Township	15:09.3 5:03/M
32	32	1396	Brody Blackwell	Pekin Community High School	15:09.6 5:03/M
33	33	757	George Willer	Downers Grove South	15:10.1 5:03/M
34	34	981	Sawyer Madell	Lyons Township	15:10.7 5:03/M
35	35	860	Will Kelly	Glenbrook South	15:11.1 5:04/M
36	36	1483	Stephen Barretto	Rolling Meadows High School	15:14.3 5:05/M
37	37	765	Jesus Nava	East Aurora High School	15:15.0 5:05/M
38	38	936	Mark Lemke	Jacobs High School	15:16.3 5:05/M
39	39	1381	Jackson McClure	Normal University	15:16.9 5:05/M
40	40	930	Chris Simek	Huntley High School	15:17.2 5:06/M
41	41	1095	Seth Klein-Collins	Naperville Central	15:18.0 5:06/M
42	42	1088	Carter Schorr	Mundelein High School	15:18.5 5:06/M
43	43	1083	Dario Carrillo	Mundelein High School	15:20.2 5:07/M
44	44	859	Will Houser	Glenbrook South	15:20.7 5:07/M
45	45	1959	Tyler Polak	Wheeling	15:21.8 5:07/M
46	46	1970	Michael Moriarity	York Community HS	15:22.3 5:07/M
47	47	1096	Jack McCowin	Naperville Central	15:22.4 5:07/M
48	48	934	Andrew Doetsch	Jacobs High School	15:23.1 5:08/M
49	49	1091	Aaron Benson	Naperville Central	15:23.3 5:08/M
50	50	1490	Matt Schoessling	Rolling Meadows High School	15:24.4 5:08/M
51	51	1964	Sam Ayers	York Community HS	15:25.0 5:08/M
52	52	1887	Ismail Tineh	Sandburg High School	15:25.7 5:08/M
53	53	931	Zach Albrecht	Jacobs High School	15:27.5 5:09/M
54	54	914	Spencer Hielkema	Hononegah	15:29.2 5:10/M
55	55	1376	Dane Alexander	Normal University	15:30.1 5:10/M
56	56	1888	Benjamin Walter	Sandburg High School	15:30.8 5:10/M
57	57	619	Cassius Havis	Alton High	15:31.8 5:10/M
58	58	1965	Thomas Braun	York Community HS	15:32.6 5:11/M
59	59	1952	Nicholas Rivera	West Aurora High School	15:33.2 5:11/M
60	60	775	James Wright	East Moline United	15:34.4 5:11/M
61	, 61	979	Finn Gallagher	Lyons Township	15:34.9 5:11/M
62	62	864	Charlie Schultz	Glenbrook South	15:35.5 5:12/M
63	63	1090	Trevor Werner	Mundelein High School	15:35.6 5:12/M
64	64	1385	Cooper Wilken	Normal University	15:36.7 5:12/M
65	65	980	Owen Hays	Lyons Township	15:37.3 5:12/M
66	66	1950	Jackson Morrill	West Aurora High School	15:37.3 5:12/M

					ma riigit XO iitvito	
	67	67	764	Hugo Mosqueda	East Aurora High School	15:38.4 5:13/M
	68	68	752	Matthew Peloso	Downers Grove South	15:39.1 5:13/M
	69	69	1366	Colin Fitzgerald	Normal Community High School	15:39.5 5:13/M
	70	70	1085	Matt Olorvida	Mundelein High School	15:39.7 5:13/M
	71	71	929	Jeremy Roe	Huntley High School	15:40.0 5:13/M
	72	72	1883	Griffin Lehnhardt	Sandburg High School	15:40.3 5:13/M
	73	73	1491	Jacob Wright	Rolling Meadows High School	15:40.8 5:13/M
	74	74	858	Brian Hiltebrand	Glenbrook South	15:40.9 5:13/M
	75	75	1038	Carlos Montes	McHenry High School	15:41.2 5:14/M
	76	76	795	Zach Walters	Edwardsville	15:41.9 5:14/M
	77	77	863	Joey Pauletto	Glenbrook South	15:43.7 5:14/M
	78	78	814	Joseph Wermes	Fenwick	15:44.2 5:15/M
	79	79	748	Nick Dziedzic	Downers Grove South	15:44.9 5:15/M
	80 ·	80	1005	Luke Burkum	Maine South	15:45.1 5:15/M
	81	81	924	Shaaf Iqbal	Huntley High School	15:45.1 5:15/M
	82	82	1954	Jackson Gross	Wheeling	15:45.8 5:15/M
	83	83	1084	Sean Finerty	Mundelein High School	15:46.4 5:15/M
	84	84	1488	Nate Orylk	Rolling Meadows High School	15:46.4 5:15/M
	85	85	1953	Calvin Watts	West Aurora High School	15:46.7 5:15/M
	86	86	1946	Julian DeLeon	West Aurora High School	15:47.0 5:16/M
	87	(< 5)	627	Zach Panek	Belleville East	15:47.5 5:16/M
	88	87	1098	Nethan Ramachandran	Naperville Central	15:48.0 5:16/M
	89	88	1489	Royce Piscitello	Rolling Meadows High School	15:48.9 5:16/M
	90	89	1393	Luke Reinhart	Normal West	15:49.8 5:16/M
	91	90	1487	CJ Miller	Rolling Meadows High School	15:51.4 5:17/M
	92	91	940	Daniel Sanders	Jacobs High School	15:51.4 5:17/M
	93	92	880	Jeremiah Perry	Granite City HS	15:51.8 5:17/M
	94	93	1449	Logan Mertes	Prospect	15:52.5 5:17/M
	95	94	1947	Jarod Gollwitzer	West Aurora High School	15:52.5 5:17/M
	96	95	920	Andrew Wilson	Hononegah	15:53.7 5:18/M
	97	96	948	Julian Rosenbach	Joliet West	15:54.0 5:18/M
	98	97	1034	Jessi Garcia	McHenry High School	15:54.7 5:18/M
	99	98	1387	Gabriel Bush	Normal West	15:55.7 5:18/M
•	100	99	927	Jimmy Ozzauto	Huntley High School	15:56.2 5:19/M
O'	All Place A	dj Score	Bib No	Name	Team	Time Pace
	101	100	1036	lan Knebl	McHenry High School	15:56.7 5:19/M
	102	101	1383	Josh Nepomuceno	Normal University	15:56.7 5:19/M
	103	102	1384	Sean Supan	Normal University	15:57.9 5:19/M
	104	103	787	Henry Gruben	Edwardsville	15:58.2 5:19/M
	105	104	932	Brett Bognar	Jacobs High School	15:58.4 5:19/M
					10/ 00D t b	

				•	
106	105	794	Alexander Valdez	Edwardsville	15:59.0 5:20/M
107	106	1973	Mickey Vreeland	York Community HS	15:59.4 5:20/M
108	107	1012	Austin Tauber	Maine South	15:59.4 5:20/M
109	108	1951	Will Nicholas	West Aurora High School	15:59.5 5:20/M
110	109	919	Dominick Welte	Hononegah	16:00.2 5:20/M
111	110	901	Ken Winston	Hoffman Estates High School	16:01.2 5:20/M
112	(< 5)	999	Erik Osorio-Cruz	Maine East High School	16:01.3 5:20/M
113	111	1378	Alex Hess	Normal University	16:02.2 5:21/M
114	112	1008	Walter Glockner	Maine South	16:02.8 5:21/M
115	113	763	Miguel Leon	East Aurora High School	16:05.3 5:22/M
116	114	809	Erik Janc	Fenwick	16:05.8 5:22/M
117	. 115	861	James Kurtzweil	Glenbrook South	16:05.9 5:22/M
118	116	1375	Drew Toohill	Normal Community High School	16:06.8 5:22/M
119	117	808	Owen Filbin	Fenwick	16:07.4 5:22/M
120	118	1448	Andy McNally	Prospect	16:07.5 5:22/M
121	119	1400	Seth Kasinger	Pekin Community High School	16:07.9 5:22/M
122	120	1961	Jordan Teran	Wheeling	16:08.1 5:23/M
123	121	1371	Ajitesh Muppuru	Normal Community High School	16:08.4 5:23/M
124	122	1097	Jack Moccio	Naperville Central	16:09.1 5:23/M
125	123	786	Todd Baxter	Edwardsville	16:09.3 5:23/M
126	124	1948	Seth Kunio	West Aurora High School	16:10.2 5:23/M
127	125	1960	Greg Sevilla	Wheeling	16:10.4 5:23/M
128	126	1963	Sebastian Vences-Perez	Wheeling	16:10.9 5:23/M
129	127	1450	Kendall Morrow	Prospect	16:12.2 5:24/M
130	128	635	Dillon Rule	Belleville West	16:12.8 5:24/M
131	129	852	Nick Redstone	Glenbrook North	16:13.0 5:24/M
132	130	1388	Cody Dunn	Normal West	16:13.6 5:24/M
133	131	855	Dana Sullivan	Glenbrook North	16:14.4 5:25/M
134	132	1397	Jonny Blanchard	Pekin Community High School	16:14.5 5:25/M
135	133	833	Jack Wolski	Fremd High School	16:15.3 5:25/M
136	134	947	Luke Pollack	Joliet West	16:16.6 5:25/M
137	135	1035	Dylan Jensen	McHenry High School	16:16.7 5:25/M
138	136	1010	Matt Schilling	Maine South	16:16.9 5:25/M
139	137	913	Josh Crull	Hononegah	16:17.7 5:26/M
140	138	831	Kaede Kokobu	Fremd High School	16:18.4 5:26/M
141	(< 5)	628	Reed Wilks	Belleville East	16:19.2 5:26/M
142	139	943	Joey Mojica	Joliet West	16:20.0 5:27/M
143	140	770	Roberto Munoz	East Moline United	16:20.0 5:27/M
144	141	762	Cristian Gonzalez	East Aurora High School	16:20.6 5:27/M
145	142	1100	Patrick Spisak	Naperville Central	16:21.1 5:27/M

St. Charles North Invitational - Varsity Boys

at Leroy Oakes Forest Preserve, St. Charles IL

September 29, 2018

IHSA Official: Keith Jacobi #12121 55 degrees, partly cloudy - Results by RealTiming Inc.

PLA	CE TEAM	POINTS	PLA	CES OF	FINISHERS				AVG. TIME SPREAD			
1	Wheat Warrenville So	28	1	2	6	9	10	11	12	15:16.5	0:24.0	
2	St. Charles East	35	3	4	7	8	13 '	25	42	15:19.5	0:31.1	
3	Marmion Academy	127	18	20	23	30	36	43	54	16:06.6	0:19.1	
4	New Trier	153	24	26	32	34	37	61	72	16:12.4	0:16.3	
5	Waubonsie Valley	157	19	28	31	38	41	51		16:14.2	0:26.6	
6	Sandburg	224	21	45	46	55	57	58	96	16:30.5	0:42.0	
7	Naperville Central	227	29	40	50	52	56	67	86	16:30.8	0:32.9	
8	Cary-Grove	230	14	16	35	82	83	99	106	16:29.3	1:24.7	
9	Glenbard North	259	15	22	48	76	98	112	115	16:37.1	1:41.2	
10	St. Charles North	264	17	49	64	66	68	71	94	16:38.3	0:54.8	
11	Metea Valley	295	27	59	60	69	80	89	93	16:43.9	-0:58.4	
12	Geneva	308	5	47	81	84	91	109		16:44.1	2:10.9	
13	Batavia	374	53	63	79	87	92	100		17:05.0	0:47.1	
14	South Elgin	382	39	65	74	97	107	119	129	17:06.3	1:16.7	
15	Jacobs	467	75	85	90	95	122	139		17:29.0	1:11.9	
16	Jones College Prep	480	33	102	110	111	124	127		17:32.7	2:01.4	
17	Huntley	498	73	88	103	108	126	133	134	17:36.1	1:19.2	
18	Riverside Brookfield	517	78	101	105	116	117	125	137	17:40.7	0:55.9	
19	Prairie Ridge	542	62	104	118	128	130			17:53.5	1:50.9	
20	Streamwood	563	44	113	121	142	143	144		19:50.0	7:08.2	
21	Addison Trail	586	70	114	123	138	141			18:42.9	4:15.0	
22	West Aurora	595	77	120	131	132	135	136	140	18:20.5	1:59.4	

		TEAM			
ID#	PLACE	SCORE	FINISHER	TIME	TEAM
3319	1	1	Billy Hauenstein, Jr	15:04.3	Wheat Warrenville So
3330	2	2	Scott Miason, Sr	15:07.4	Wheat Warrenville So
3128	3	3	Bob Liking, Jr	15:09.3	St. Charles East
3122	4	4	Aidan King, Jr	15:10.7	St. Charles East
2431	5	5	Ryan Kredell , Sr	15:13.8	Geneva
3329	6	6	Sean Maison, Sr	15:16.0	Wheat Warrenville So
3137	7	7	Bennett Melone, Sr	15:18.2	St. Charles East
3165	8	8	Micah Wilson, Fr	15:18.8	St. Charles East
3325	9	9	Jacob Kluckhohn, Jr	15:26.6	Wheat Warrenville So
3332	10	10	Jared Peaslee, Jr	15:28.3	Wheat Warrenville So
3352	11	11	David Zeller, Jr	15:30.2	Wheat Warrenville So
3342	12	12	Ethan Seng, Jr	15:33.7	Wheat Warrenville So
3130	13	13	Zack Loomis, So	15:40.4	St. Charles East
2383	14	14	Maxum Caesar, Jr	15:49.0	Cary-Grove
2468	15	15	Marat Schatz, Sr	15:52.1	Glenbard North
2414	16	16	Derek Warren, Sr	15:55.7	Cary-Grove
3170	17	17	Ryan Arnold, Jr	15:58.5	St. Charles North
2778	18	18	Anthony Zangler, Jr	15:58.5	Marmion Academy

3240	19	19	Jackson Bukala, Jr	16:00.6	Waubonsie Valley
2748	20	20	Keoni English, Sr	16:00.6	Marmion Academy
3001	21	21	Connor Devlin, Sr	16:01.4	Sandburg
2475	22	22	Ryan Treanor, Jr	16:01.9	Glenbard North
2734	23	23	Jack Brewster, Sr	16:04.6	Marmion Academy
2920	24	24	Joey Galindo, Sr	16:05.1	New Trier
3141	25	25	Charles Murphy, Sr	16:05.3	St. Charles East
	26		- -		
2923		26	Graeme Lane, Sr	16:06.3	New Trier
2825	27	27	Michael Varzino, Sr	16:08.5	Metea Valley
3235	28	28	Alex Barenbrugge, Sr	16:08.7	Waubonsie Valley
2845	29	29	Jacob Frederick, Jr	16:09.8	Naperville Central
2732	30	30	Keegan Bennett, Sr	16:11.5	Marmion Academy
3259	31	31	Eryk Stewart, Sr	16:11.9	Waubonsie Valley
2916	32	32	Ben Akason, Jr	16:12.4	New Trier
2594	33	33	Baito Sarkiss, Jr	16:14.7	Jones College Prep
2926	- 34	34	Conor O Neil, So	16:16.8	New Trier
2379	35	35	Ian Barnes, Fr	16:17.4	Cary-Grove
2740	36	36	Jake Coffman, Sr	16:17.6	Marmion Academy
2915	37	37	Tyler Ackerman, Jr	16:21.4	New Trier
3241	38	38	John Caron, Sr	16:22.4	
3067	39	39	Ryan Harvey, Jr		Waubonsie Valley
2843	40	40		16:25.6	South Elgin
			Tyler Evans, Jr	16:26.8	Naperville Central
3255	41	41	Nate Sheppard, Jr	16:27.2	Waubonsie Valley
3144	42	42	Jonathan Olenek, Jr	16:29.4	St. Charles East
2735	43	43	Alex (Pablo) Carlson, Jr	16:31.0	Marmion Academy
3221	44	44	Carlos Ramirez, Sr	16:33.0	Streamwood
3024	45	45	Ian Mc Grath, Jr	16:33.4	Sandburg
2999	46	46	T J Cosler, Jr	16:33.6	Sandburg
2435	47	47	Eric Palmquist , Jr	16:35.7	Geneva
2473	48	48	Matthew Sulocha, Sr	16:36.5	Glenbard North
3178	49	49	Ben Cook, Jr	16:36.6	St. Charles North
2891	50	50	Wally Schmidt, Jr	16:36.9	Naperville Central
3250	51	51	Toby Mc Guire, Jr	16:37.3	Waubonsie Valley
2830	52	52	Vincent Adamo, So	16:37.9	Naperville Central
2362	53	53	Ryan Mansour, So	16:39.8	Batavia
2754	54	54	Jake (Plop) Harron, Sr	16:40.0	·
3037	55	55	Eddie Slack, Sr		Marmion Academy
2912	56	56	Christopher Wilson, Jr	16:40.9	Sandburg
3025	57	57		16:42.6	Naperville Central
			Alex Miller, Jr	16:43.4	Sandburg
3041	58	58	Jeffrey Spaargaren, Sr	16:43.4	Sandburg
2796	59	59	Justin Fichte, Sr	16:45.2	Metea Valley
2826	60	60	Krishna Vasudev, Jr	16:45.4	Metea Valley
2928	61	61	Jd Shelly, Jr	16:46.5	New Trier
2929	62	62	Ethan Baker, Sr	16:46.6	Prairie Ridge
2347	63	63	Ryan Hamilton, Jr	16:48.7	Batavia
3206	64	64	Tobias Strader, Jr	16:50.6	St. Charles North
3088	65	65	Jace Warrick, Sr	16:51.5	South Elgin
3198	66	66	Patrick Obernesser, Jr	16:52.7	St. Charles North
2849	67	67	Daniel Gallagher, Jr	16:52.7	Naperville Central
3191	68	68	Kaden Kirby, Jr	16:53.2	St. Charles North
2790	69	69	Max Carmona, Sr	16:53.7	Metea Valley
2313	70	70	Randy Almarales, Sr	16:56.5	Addison Trail
3188	71	71	Alexander Jurczyk, Sr	16:56.9	St. Charles North
2921	72	72	Raghav Gupta, Jr	16:58.4	
2496	73	73	Dylan Nicosia, Sr		New Trier
3074	73 74	74	Shane McBride, Sr	16:59.2	Huntley
2534	75 75	75		16:59.9	South Elgin
2471	76		Connor Maloney, So	17:01.6	Jacobs
		76	Omar Solorio, Sr	17:01.6	Glenbard North
3285	77 70	77 70	Reegan McCue, Sr	17:04.1	West Aurora
2964	78	78	David Keen, Jr	17:05.1	Riverside Brookfield

.

```
79
2365
                   Joshua Newburn, Jr
                                               17:06.8
                                                           Batavia
2794
        80
               80
                   Jack Coyle, Jr
                                               17:06.8
                                                           Metea Valley
2439
        81
               81
                   Xander Thomson , Jr
                                                17:10.6
                                                           Geneva
2415
               82
        82
                   James Wozniak, Sr
                                               17:10.7
                                                           Cary-Grove
2384
        83
               83
                   Juan Camargo, Sr
                                               17:13.6
                                                           Cary-Grove
2437
        84
               84
                   Isaiah Roeder, So
                                               17:15.8
                                                           Geneva
                                               17:16.6
2532
        85
               85
                   Justin Lorenz, Sr
                                                           Jacobs
        86
2854
               86
                   Ethan Gray, Jr
                                               17:19.8
                                                           Naperville Central
2352
        87
               87
                   Maxwell Kirchhoff, Sr
                                               17:22.9
                                                           Batavia
2485
        88
               88
                   Dillon Cherwin, Sr
                                               17:23.8
                                                           Huntley
2788
        89
               89
                   John Burns, Jr
                                               17:24.1
                                                           Metea Valley
2546
        90
               90
                   Trevor Petrin, Jr
                                               17:24.5
                                                           Jacobs
                                               17:24.6
2418
        91
               91
                   Aaron Beck , Jr
                                                           Geneva
2338
               92
        92
                   Matthew Ashe, Jr
                                               17:26.9
                                                           Batavia
2781
        93
               93
                   Shravan Arun, Sr
                                               17:28.7
                                                           Metea Valley
               94
3173
        94
                   Hunter Bletz, Sr
                                               17:29.0
                                                           St. Charles North
2523
        95
               95
                                               17:29.1
                   Kyle Horn, So
                                                           Jacobs
                   Diego Hernandez, Jr
3011
        96
               96
                                               17:30.5
                                                           Sandburg
3062
                   Christian Gleba, So
                                                           South Elgin
        97
               97
                                               17:32.4
2472
        98
               98
                   Alex Sowa, Sr
                                               17:33.3
                                                           Glenbard North
2404
        99
               99
                   Thomas Roth, Sr
                                               17:34.1
                                                           Cary-Grove
                   Brody Kmoch, So
2353
       100
              100
                                               17:34.4
                                                           Batavia
2975
       101
              101
                   Josh Ranft, Jr
                                               17:35.4
                                                           Riverside Brookfield
2564
       102
              102
                   Edward De Koven, Jr
                                               17:35.8
                                                           Jones College Prep
2491
       103
              103
                   Shane Hochmuth, Sr
                                               17:36.5
                                                           Huntley
                                               17:39.9
2935
              104
                                                           Prairie Ridge
       104
                   Grant Jensen, Sr
              105
                   Conor Raymond, Jr
                                               17:41.3
                                                           Riverside Brookfield
2976
       105
2392
              106
                                               17:41.7
                                                           Cary-Grove
       106
                   James Grant, Fr
       107
              107
                   Andrew Jo, Jr
                                               17:42.3
                                                           South Elgin
3068
2501
       108
              108
                   Matt Saldivar, Jr
                                               17:42.6
                                                           Huntley
       109
              109
                   Nathan Walinder, Sr
                                               17:45.0
                                                           Geneva
2440
2571
                                               17:48.0
                                                           Jones College Prep
       110
              110
                   Colin Greiner, Jr
2603
       111
              111
                   Leor Weber, Jr
                                               17:49.0
                                                            Jones College Prep
2444
       112
              112
                   Jordan Alwan, Sr
                                               17:54.6
                                                           Glenbard North
                                                            Streamwood
3220
       113
              113
                   Brandon Munoz, Jr
                                                17:59.1
                                                           Addison Trail
2327
       114
              114
                   Sal Lopez, Sr
                                                18:00.1
                                                18:00.4
                                                            Glenbard North
2463
       115
              115
                   Haren Patel, Sr
                                               18:00.9
                                                           Riverside Brookfield
                   Peter Kallas, Fr
2963
       116
              116
                                                           Riverside Brookfield
2966
       117
              117
                   Chris Magno, Jr
                                               18:01.0
                                               18:04.2
.2945
       118
              118
                   Jared Zuniga, Jr
                                                            Prairie Ridge
                                                            South Elgin
3071
       119
              119
                   Dylan Lainez, Fr
                                                18:05.7
                                                            West Aurora
3282
       120
              120
                   Cesar Lopez, Jr
                                                18:10.3
                                                18:13.0
                                                            Streamwood
3232
       121
              121
                   Marcos Villarreal, Sr
                                                18:13.4
                                                            Jacobs
              122
                   Konrad Orlowski, Jr
2542
       122
                                                18:15.5
                                                            Addison Trail
2333
       123
              123
                   Jonathan Ramos, Jr
                                                18:16.1
                                                            Jones College Prep
2575
       124
              124
                   Matthew Lagges, Jr
       125
                                                18:17.3
                                                            Riverside Brookfield
2982
              125
                   Quinn Van Nice, Fr
                                                            Huntley
2490
       126
              126
                   Marcus Herrington, Sr
                                                18:18.3
                   Nicholas Lisanti, Jr
2577
       127
              127
                                                18:19.6
                                                            Jones College Prep
                                                18:19.6
2943
       128
              128
                   Trey Piotrowski, Sr
                                                            Prairie Ridge
                                                18:26.0
              129
                   Christian Graffy, Sr
                                                            South Elgin
3063
       129
                                                18:37.4
                                                            Prairie Ridge
2938
       130
              130
                   Jack Lee, Fr
                   Josh Mickelson, Sr
                                                18:38.5
                                                            West Aurora
3286
       131
              131
                                                18:46.1
                                                            West Aurora
3278
       132
              132
                   Adem Jones, Jr
              133
                   Jacob Behm, Jr
                                                18:49.8
                                                            Huntley
2478
       133
2500
       134
              134
                   Zach Rojek, Sr
                                                18:55.7
                                                            Huntley
                                                19:03.5
                                                            West Aurora
3270
       135
              135
                   Domingo Caltzontzin, Jr
                                                19:07.8
                                                            West Aurora
              136
                   Diego Ayala, Sr
3267
       136
                                                            Riverside Brookfield
                                                19:10.1
2956
       137
              137
                   Steve Haley, So
              138
                                                19:10.8
                                                            Addison Trail
2324
       138
                   Julian Lara, Jr
```

St. Charles North Invitational - Freshmen/Sophomore Boys

at Leroy Oakes Forest Preserve, St. Charles IL

September 29, 2018

IHSA Official: Keith Jacobi #12121 52 degrees, sunny - Results by RealTiming Inc.

DT.A	CE TEAM	POINTS	מ. דם	CES O	ים בידאו	ISHER	c		•	ALC MINE	CDDEAD
	Wheat Warrenville So	· 54	6					07	00	AVG. TIME	
7			_	8	9	. 12	19	27	28	16:39.5	0:20.8
2	Naperville Central	79	3	13	14	16	33	34	41	16:44.3	0:46.7
3	-4	81`	7	11	20	21	22	32	42	16:49.0	0:25.1
4	Waubonsie Valley	97	1	17	24	26	29	38	39	16:50.6	0:52.0
5	Sandburg	124	5	10	18	44	47	52	71	16:56.1	0:50.6
6	St. Charles East	152	2	4	37	49	60	61	69	17:02.5	1:34.2
7	New Trier	231	23	35	48	53	72	78	86	17:27.3	1:02.8
8	Marmion Academy	260	36	43	46	56	79	89	90	17:32.0	0:57.1
9	Jones College Prep	265	15	45	67	68	70	74	111	17:36.1	1:17.7
10	Huntley	310	50	54	55	58	93	94	102	17:49.7	1:07.2
11	West Aurora	320	40	51	65	66	98	99	130	17:52.0	1:26.4
12	St. Charles North	340	31	59	80	83	87	112	119	17:54.4	1:09.8
13	Batavia	387	64	73	81	84	85	91	92	18:06.9	0:16.4
14	Geneva	401	30	57	62	115	137	143	151	18:18.3	2:34.4
15	Glenbard North	459	63	82	101	105	108	122	129	18:32.3	1:05.0
16	Metea Valley	478	75	76	97	107	123	125	133	18:37.6	1:14.6
17	Addison Trail	519	25	77	124	146	147	149	153	19:00.3	3:18.0
18	Jacobs	534	95	103	106	114	116	118	120	18:55.9	0:30.1
19		580	88	96	126	134		-			
-	Riverside Brookfield						136	139	142	19:08.8	1:17.4
		593	104	110	113	131	135	144	145	19:13.2	0:48.1
21	Cary-Grove	620	109	117	121	132	141	150	152	19:22.5	0:52.6
22	Prairie Ridge	633	100	127	128	138	140	148	154	19:27.3	1:08.0

Incomplete Teams: Streamwood

		TEAM			
ID#	PLACE	SCORE	FINISHER	TIME	TEAM
3238	1	1	Zach Benziger, So	16:13.5	Waubonsie Valley
3142	2	2	Connor Murphy, So	16:17.3	St. Charles East
2853	3	3	Arthur Graham, Fr	16:21.8	Naperville Central
3102	4	4	Matthew Connell, So	16:26.0	St. Charles East
2987	5	5	Ahmad Alhayek, So	16:31.2	Sandburg
3335	6	6	Carson Rewiski, So	16:33.3	Wheat Warrenville So
2725	7	7	Ryan Whelton, Fr	16:33.7	Lyons
3328	8	8	Michael Macabobby, Fr	16:33.8	Wheat Warrenville So
3327	9	9	Matt Lifka, So	16:36.3	Wheat Warrenville So
3035	10	10	Tommy Sieczkowski, So	16:37.5	Sandburg
2685	11	11	Charlie Mc Lawhorn, Fr	16:39.7	Lyons
3314	12	12	Alex Gazarek, So	16:40.3	Wheat Warrenville So
2864	13	13	Nicholas Keeling, Sr	16:40.6	Naperville Central
2863	14	14	Brandon Kamp, Fr	16:40.8	Naperville Central

2560	15	15	Luke Benes, So	16:42.6	Jones College Prep
2897	16	16	Benjamin Smith, Fr	16:49.7	Naperville Central
3249	17	17	Ethan Marshall, Fr	16:51.2	Waubonsie Valley
3022	18	18	Sean Marquardt, Fr	16:52.9	Sandburg
3316	19	19	Gabe Ham, So	16:54.0	Wheat Warrenville So
2695	20	20	Sam Nowak, So	16:54.7	Lyons
2693	21	21	Cade Nelson, So	16:58.1	Lyons
	22		•		
2607		22	Jack Albright, Fr	16:58.7	Lyons
2919	23	23	Matt Flick, So	16:59.3	New Trier
3260	24	24	Joey Sweeney, So	16:59.7	Waubonsie Valley
2330	25	25	Dylan Moran, So	17:00.4	Addison Trail
3251	26	26	Aidan Oster, Fr	17:03.2	Waubonsie Valley
3311	27	27	Zack Dudak, So	17:03.4	Wheat Warrenville So
3312	28	28	Rowan Fahey, So	17:05.2	Wheat Warrenville So
3258	29	29	Daniel Sprout, So	17:05.4	Waubonsie Valley
2425	30	30	Colby Coronado , So	17:05.6	Geneva
3183	31	31	Noah Eng, So	17:06.1	St. Charles North
2681	32	32	Michael Mc Dermott, So	17:07.5	Lyons
2908	33	33	Christopher Wang, Fr	17:08.4	Naperville Central
2857		34	Samir Hussain, Sr	17:09.0	Naperville Central
	34	34			Wheat Warrenville So
3340	35	0.5	Charlie Sanders, So	17:09.5	
2922	36	35	Ben Keenan, So	17:10.2	New Trier
2771	37	36	Charlie Schultz, So	17:11.4	Marmion Academy
3308	38		Michael Atkins, Fr	17:11.7	Wheat Warrenville So
3106	39	37	Michael Del Signore, So	17:13.0	St. Charles East
3253	40	38	Andres Perez-Delgadillo,	Fr	
				17:14.5	Waubonsie Valley
3257	41	39	Angel Solis, Fr	17:14.6	Waubonsie Valley
3294	42	40	Horacio Rosario, Fr	17:14.9	West Aurora
2850	43	41	Stelios Gerousis, Fr	17:14.9	Naperville Central
2703	44	42	Quinn Rivera, Fr	17:14.9	Lyons
2774	45	43	Anthony Standish, So	17:15.3	Marmion Academy
3026	46	44	Michael Molloy, So	17:17.2	Sandburg
	47	45	Michael Sommese, So	17:17.6	Jones College Prep
2599		45		17:17.0	Lyons
2621	48		Hayden Constas, Fr		Marmion Academy
2749	49	46	Joe Fuchser, So	17:21.6	
3010	50	47	Indy Hauter, Fr	17:21.8	Sandburg
2927	51	48	Noah Rush, So	17:23.6	New Trier
3167	52	49	Joseph Xotla, Fr	17:24.6	St. Charles East
2497	53	50	Thomas Patel, So	17:24.7	Huntley
2625	54		George Daker, So	17:26.1	Lyons
3304	55	51	Ryan Watts, Fr	17:27.7	West Aurora
3310	56		Matt Dale, So	17:34.6	Wheat Warrenville So
3263	57		Jacob Tukker, Fr	17:36.0	Waubonsie Valley
2996	58	52	Naail Chaudhry, So	17:41.0	Sandburg
2925	59		Jack Michel, So	17:41.5	New Trier
2495	60	54	Blake Nasternak, So	17:42.2	Huntley
2494	61		Charlie Kucz, Fr	17:42.6	Huntley
	62	56	Nick Coffman, So	17:43.3	Marmion Academy
2741		50		17:43.4	Lyons
2675	63		Teddy Lynch, So	17:46.3	Naperville Central
2832	64		Matthew Berryman, Sr		-
2430	65	57	Logan Keen , Fr	17:46.6	Geneva
2505	66	58	Barach Yops, Fr	17:47.4	Huntley
3187	67	59	Cooper Hornstrom, So	17:49.5	St. Charles North
3344	68		Joshua Tan, Fr	17:50.2	Wheat Warrenville So
2846	69		Ryan Fredericks, Fr	17:50.3	Naperville Central
3112	70	60	Payton Fischer, So	17:51.5	St. Charles East
3091	71	61	Gustavo Ahuatl, So	17:51.7	St. Charles East
2424	72	62	Adam Coats , So	17:53.1	Geneva
2836	73		Chris Curry, Fr	17:53.7	Naperville Central
					•

. . . .

2455	74	63	Dai Kamiuchi, So	17:53.8	Glenbard North
2369	75	64	Ian Rousseau, So	17:56.5	Batavia
3288	76	65	Brandon Ngosong, Fr	17:57.6	West Aurora
3292	77	66	Ty Rodgers, Fr	17:58.8	West Aurora
2583	78	67	Leo Necheles, Fr	17:59.9	Jones College Prep
2593	79	68	Ryan San Juan, So	17:59.9	Jones College Prep
3118	80	69	Mitchel Junkas, So	18:00.2	St. Charles East
2604	81	70	Ned Wojcik, So	18:00.3	Jones College Prep
3003	82	71	Oliver Durkin, Fr	18:00.8	Sandburg
2924	83	72	Carter Lindberg, So	18:02.0	New Trier
3117	84		Andrew Jennings, So	18:02.6	St. Charles East
3239	85	•	Josh Bormann, So	18:03.2	Waubonsie Valley
2375	86	73	Nathan Szuberla, Fr	18:03.8	Batavia
2581	87	74	Alan Menninger, Fr	18:04.3	Jones College Prep
3004	88		Jackson Fornek, Fr	18:04.5	Sandburg
2782	89	75	Evan Bach, So	18:04.7	Metea Valley .
2795	· 90	76	Addison Edwards, So	18:05.1	Metea Valley
2323	91	77	Cole Greaves, So	18:05.4	Addison Trail
2918	92	78	George Esteve, So	18:08.3	New Trier
2770	93	79	Jack Schokora, Fr	18:08.4	Marmion Academy
3210	94	80	Eric Zankowski, So	18:08.6	St. Charles North
2847	95		Collin Freese, Fr	18:08.9	Naperville Central
2370	. 96	81	Evan Rudek, Fr	18:08.9	Batavia
2448	97	82	Tyler Craig, Fr	18:09.3	Glenbard North
3207	98	83	Ryle Traub, Fr	18:12.1	St. Charles North
2343	99	84	Jonah Fallon, Fr	18:12.6	Batavia
2345	100	85	Cameron Gruel, Fr	18:12.9	Batavia
2911	101		Alec Williamson, Fr	18:13.8	Naperville Central
2917	102	86	Andrew Chookazian, So	18:14.3	New Trier
2874	103		Philip Marrero, Fr	18:15.3	Naperville Central
3196	104	87	Connor Lundborg, So	18:15.9	St. Charles North
2673	105		Matt Lynch, Fr	18:17.9	Lyons
2697	106		Robert Pawlowski, Fr	18:20.5	Lyons
3083	107	88	Konrad Sacha, Fr	18:21.7	South Elgin
2646	108		Joshua Garcia, So	18:22.1	Lyons
2729	109	89	Niraj Abraham, Fr	18:25.4	Marmion Academy
2733	110	90	Ryan Bennett, So	18:25.7	Marmion Academy
2374	111	91	Kevin Silbernagel, So	18:26.4	Batavia
3028	112		Colin Pearson, So	18:28.0	Sandburg
3333	113		James Podell, Fr	18:28.9	Wheat Warrenville So
2705	114		Adam Rudofski, So	18:29.6	Lyons
2348	115	92	Tyler Haworth, Fr	18:29.8	Batavia
3009	116		Owen Harty, Fr	18:30.6	Sandburg
3043	117		Declan Tunney, Fr	18:31.3	Sandburg
2479	118	93	Ryan Besch, So	18:31.8	Huntley
3146	119		Memphis Patterson, Fr	18:32.1	St. Charles East
2506	120	94	Malakhi Zalud, Fr	18:33.4	Huntley
2677	121		Alex Marczuk, Fr	18:35.3	Lyons
3266	122		David Zdravev, So	18:37.3	Waubonsie Valley
3149	123		Ethan Piercy, Fr	18:38.1	St. Charles East
2549	124	95	Mitchell Ruffin, Fr	18:39.0	Jacobs
3084	125	96	Seth Schmitt, So	18:40.7	South Elgin
2815	126	97	Dominic Papa, So	18:40.8	Metea Valley
2885	127		Christopher Ramirez, Sr	18:41.2	Naperville Central
3281	128	98	Nathan Lindstrom, Fr	18:41.2	West Aurora
3295	129	99	Jesus Sanchez, Fr	18:42.1	West Aurora
2934,	130	100	Charlie Inion, So	18:42.6	Prairie Ridge
2636	131		Alex Fergestad, So	18:44.1	Lyons
2445	132	101	Kameron Alwan, So	18:44.7	Glenbard North
2481	133	102	Brady Bird, So	18:45.2	Huntley
					-

2851	134		Ryan Gewin, Sr	18:46.6	Naperville Central
3264	135		Erik Wig, So	18:46.8	Waubonsie Valley
2543	136	103	Zachary Osmanski, Fr	18:48.3	Jacobs
3159	137		Shee Thaw, Fr	18:49.5	St. Charles East
2958	138	104	Cruz Herrera, Fr	18:49.6	Riverside Brookfield
2680	139		John Mc Carty, So	18:50.3	Lyons
2341	140		Nick Debryucker, So	18:50.4	Batavia
2341			-		
	141		Elias Ramirez, So	18:50.8	Batavia
3101	142		Jersey Chytla, Fr	18:51.1	St. Charles East
2484	143	a.	Andrew Burkey, So	18:53.3	Huntley
2702	144		Xavier Rios, So	18:54.3	Lyons
3162	145		Keegan Tracey, Fr	18:54.3	St. Charles East
2856	146 ·		Henry Heller, Sr	18:54.5	Naperville Central
2451	147	105	Jason Flores, So	18:55.0	Glenbard North
2371	148		Owen Rudek, So	18:56.7	Batavia
2692	149		Sean Mulcrone, So	18:57.3	Lyons
2548	150	106	Daniyal Rana, So	18:58.1	Jacobs
2779	151	107	MohammedBilal Abrar, So	18:58.2	Metea Valley
2464	152	108	Om Patel, Fr	18:58.8	Glenbard North
			•	18:59.3	Cary-Grove
2412	153	109	Peter Wallis, So		Riverside Brookfield
2971	154	110	Jovani Nava, Fr	19:00.7	
2637	155		Justin Fergestad, So	19:00.8	Lyons
3099	156		Arin Chu, So	19:01.8	St. Charles East
2568	157	111	Peter Flynn, Fr	19:01.8	Jones College Prep
2482	158		Nate Black, So	19:01.9	Huntley
2586	159		Alexander Papadopoulos, Fr	19:02.7	Jones College Prep
2629	160		Max Dike, So	19:03.9	Lyons
2378	161		Hayden Zuza, So	19:04.3	Batavia
3202	162	112	Joey Santoro, Fr	19:04.3	St. Charles North
2951	163	113	Liam Cote, Sr	19:04.3	Riverside Brookfield
2517	164	114	Szymon Czyz, So	19:04.9	Jacobs
2429	165	115	Adam Drexler, Fr	19:06.5	Geneva
2488	166	110	Jake Fitt, So	19:08.3	Huntley
	167	116	Reid Hinthorne, Fr	19:09.0	Jacobs
2522		116	· · · · · · · · · · · · · · · · · · ·	19:09.2	Sandburg
3002	168		John Durkin, Fr		——————————————————————————————————————
2402	169	117	Ethan Rische, So	19:10.0	Cary-Grove
2538	170	118	Will Melgosa, So	19:10.2	Jacobs
2871	171		Nathan Lueken, Sr	19:10.6	Naperville Central
3201	172	119	Zeno Ruttens, So	19:10.6	St. Charles North
2354	173		Dylan Knanishu, So	19:11.8	Batavia
3194	174		Gustave Lackner, So	19:15.4	St. Charles North
2834	175		Ronak Chandiwala, Fr	19:16.2	Naperville Central
2557	176	120	Brandon Zaragoza, So	19:17.0	Jacobs
2380	177	121	Jose Briseno, Fr	19:17.5	Cary-Grove
3123	178		Jack Kostas, So	19:17.7	St. Charles East
2457	179	122	Harry Llobrera, So	19:18.3	Glenbard North
2838	180		Steven Desch, Fr	19:19.3	Naperville Central
2787	181	123	Owen Bosworth, Fr	19:19.3	Metea Valley
	182	123	Owen Cravens, So	19:20.6	Huntley
2487		124		19:20.9	Addison Trail
2331	183	124	Max Ojeda, Fr		Waubonsie Valley
3237	184		Michael Bellavance, So	19:25.0	
2755	185		Justin Harron, Fr	19:25.0	Marmion Academy
3223	186		Uvaldo Ramirez, Fr	19:25.1	Streamwood
2805	187	125	Vishnu Krishnan, So	19:25.4	Metea Valley
3012	188		Cameron Hester, Fr	19:25.5	Sandburg
3057	189	126	John Chambers, So	19:25.9	South Elgin
2936	190	127	Christer Jorudd, Fr	19:28.8	Prairie Ridge
2937	191	128	Cameron Killam, Fr	19:30.1	Prairie Ridge
3158	192		Aidan Szuch, So	19:30.4	St. Charles East
2696	193		Joe O Connell, So	19:31.1	Lyons
			•		-

	3346	194		Coomer Melen In	10.31 5	Falls 1	
				Cooper Toler, Jr	19:31.5	Wheat Warrenville So	
	3018	195	100	Tim Kircher, Fr	19:31.8	Sandburg	
	2466	196	129	•	19:32.4	Glenbard North	•
	3298	197	130		19:32.5	West Aurora	
	2837	198		Seth Deegan, Sr	19:32.6	Naperville Central	
	3171	199		Jack Barton, Fr	19:33.6	St. Charles North	
	2984		. 131		19:33.7	Riverside Brookfield	
	2390	201	132	· · · · · · · · · · · · · · · · · · ·	19:33.9	Cary-Grove	
	2799	202	133	•	19:35.8	Metea Valley	
	3080	203	134		19:36.8	South Elgin	
	3205	204		Alexander Stone, Fr	19:37.0	St. Charles North	
	2985	205	135	•	19:37.7	Riverside Brookfield	•
	3039	206		Justin Small, Fr	19:37.8	Sandburg	
	2699	207		Ben Rademaker, So	19:38.5	Lyons	
	3075	208	136	Andrew Owens, Fr	19:39.1	South Elgin	•
	2616	209		Anthony Bray, So	19:39.9	Lyons	
	2419	210	137		19:39.9	Geneva	
	2529	211		Mason T Kolehmainen, Fr	19:41.0	Jacobs	
	3184	212		Darshan Gundala, So	19:43.6	St. Charles North	
	3331	213		Matt Musulin, So	19:43.9	Wheat Warrenville So	
	2709	214		Nathan Scriba, So	19:44.2	Lyons	
	2940	215	138	Jackson Otto, Fr	19:44.3	Prairie Ridge	
	2686	216		Nathan Melby, So	19:45.4	Lyons	
	3200	217		Justin Roettger, Fr	19:45.8	St. Charles North	
	3089	218	139	Isaac Zamudio, So	19:46.6	South Elgin	
	2766	219		Mikey Rauch, So	19:46.6	Marmion Academy	
	2886	220		Andrew Rhodes, Sr	19:46.8	Naperville Central	
;	3199	221		John Otto, Fr	19:48.5	St. Charles North	
	3017	222		Sean Kirby, So	19:49.4	Sandburg	
:	2642	223		Jackson Friedman, So	19:49.7	Lyons	
7	2932	224	140		19:50.6	Prairie Ridge	
:	2381	225	141	Daniel Brubacher, So	19:51.8	Cary-Grove	
:	3059	226	142	Ryan Droesch, So	19:52.2	South Elgin	
	2689	227		Mike Miller, Fr	19:54.4	Lyons	
- 2	2436	228	143	Matthew Ratliff , Fr	19:58.9	Geneva	
:	2364	229		Aaron Moore, So	20:00.1	Batavia	
;	3179	230		Ryan Custer, So	20:01.0	St. Charles North	
2	2605	231		Alexander Xie, Fr	20:01.2	Jones College Prep	•
	2591	232		Michael Rizk, So	20:01.3	Jones College Prep	
2	2661	233		Tiernan Kelly, Fr	20:01.4	Lyons	
	3227	234		Jacob Rubio, Fr	20:03.7	Streamwood	
2	2652	235		Sam Harders, So	20:04.2	Lyons	
	2492	236		Ben Keaty, Fr	20:04.2	Huntley	
	2873	237		Andrew Marrero, Sr	20:07.3	Naperville Central	
	2813	238		Abyan Moiz, So	20:08.0	Metea Valley	
	2973	239	144	Ben Perry, Fr	20:08.1	Riverside Brookfield	
	3168	240		Landon Zimny, Fr	20:08.6	St. Charles East	•
	2888	241		Joseph Saviano, Sr	20:00.6	Naperville Central	•
	2820	242		Advik Sanampudi, So	20:10.6	Metea Valley	,
	2775	243		Jackson Steele, Fr	20:10.6	Marmion Academy	
3	3134	244		Jason Mann, Fr	20:11.8	St. Charles East	•
	2972	245	145	Marcus Pelzek, Sr	20:11.6	Riverside Brookfield	
	3076	246		Ohm Patel, So	20:12.8	South Elgin	•
	2949	247		John Chmura, Sr	20:12.9	Riverside Brookfield	
	2459	248		Mitul Makwana, So	20:12.5	Glenbard North	
	2962	249		Victor Juister, Sr	20:14.3	Riverside Brookfield	
	3051	250		Kyle Aluquin, Fr	20:14.3	South Elgin	
	2507	251		Owen Zimmerman, Fr	20:15.7	Huntley	
	2328	252	146		20:15.7	Addison Trail	
	3291	253		Jacob Roberts, So	20:16.7	West Aurora	
						Autota	

•

•	2892	254		Chase Schwarz, Fr	20:16.8	Naperville Central
	2658	255		Patrick Jesse, Fr	20:17.3	Lyons
	2320	256	147	Jonny Chaidez, So	20:18.4	Addison Trail
	2608	257		Chris Aldridge, So	20:24.4	Lyons
	2969	258		Ethan Miller, Fr	20:25.3	Riverside Brookfield
	2647	259		Aiden Gorman, Fr	20:25.6	Lyons
	2576	260		Joshua Lazar, So	20:25.6	Jones College Prep
	2589	261		Joshua Rio, Fr	20:27.5	Jones College Prep
	2535	262		Elijah Marszalek, Fr	20:27.8	Jacobs
	2931	263	148	Aidan Gilleland, Fr	20:29.3	Prairie Ridge
•	2860	264		Junyoung Jeong, Fr	20:29.9	Naperville Central
	2314	265	149	Daniel Alvarez, So	20:30.5	Addison Trail
	2736	266		Nico Carrera, Fr	20:30.7	Marmion Academy ·
	2760	267		Matthew Lazcano, Fr	20:36.4	Marmion Academy
•	2609	268		James Aldridge, Fr	20:38.7	Lyons
	2688	269		Rj Mikulecky, Fr	20:39.8	Lyons
	2410	270	150	Julius Slimko, So	20:40.5	Cary-Grove
	3305	271		Evan Wells, So	20:40.7	West Aurora
	2432	272	151	Owen Kroeyr , Fr	20:41.9	Geneva
	2665	273		Emilijah Kosic, So	20:42.8	Lyons
	3276	274		Jason Heeg, Fr	20:44.1	West Aurora
•	2714	275		Ryan Stark, So	20:45.5	Lyons
	2618	276		Yoonhor Cho, Fr	20:46.9	Lyons
	3054	277		Allen Boongaling, So	20:48.3	South Elgin
	3347	278		Sebastian Vazquez, So	20:49.7	Wheat Warrenville So
	2596	279		Joseph Scalise, Fr	20:50.9	Jones College Prep
	2791	280		Christian Cast, So	20:52.0	Metea Valley
	2710	281		George Scrodo, Fr	20:52.6	Lyons
	2786	282		Lucas Black, Fr	20:57.6	Metea Valley
	2657	283		Will Houston, So	20:59.6	Lyons
	2555	284		Erik Tomson, So	21:00.0	Jacobs
	2872	285		Cesar Maldonado, Fr	21:01.5	Naperville Central
	2504	286		Rishi Vedpathak, Fr	21:02.1	Huntley
	2719	287		Jack Townsend, Fr	21:02.3	Lyons
	2761	288		Jack Leuer, So	21:02.7	Marmion Academy
	3085	289		Riley Sherman, So	21:02.9	South Elgin
	2978	290		Asa Simpson, Sr	21:03.8	Riverside Brookfield
	2460	291		Shiv Makwana, So	21:03.9	Glenbard North
	2711	292		Andrew Sher, Fr	21:04.2	Lyons
	2453	293		Alexis Garcia, Fr	21:05.1	Glenbard North
	2524	294		Zaki Husain, So	21:06.0	Jacobs
	2631	295		Tj Disessa, Fr	21:07.4	Lyons
	3069	296		Colin Kamberis, Fr	21:08.9	South Elgin
	3318	297		Mark Hasbrouck, Fr	21:09.1	Wheat Warrenville So
	2452	298		Austin Fulks, So	21:09.7	Glenbard North
*	2641	299		Spencer French, So	21:10.9	Lyons
•	2406	300	152	Liam Simons, Fr	21:11.8	Cary-Grove
	3246	301		Gabe Jacob, So	21:13.0	Waubonsie Valley
	2622	302		Tj Cranny, Fr	21:13.3	Lyons
•	2662	303		Will Killian, So	21:13.5	Lyons
	3090	304		Victor Zura, So	21:14.6	South Elgin
	2890	305		Conner Schiltz, Fr	21:15.5	Naperville Central
	2462	306		Abe Paramo, So	21:19.0	Glenbard North
	3058	307		Jackson Croft, Fr	21:20.6	South Elgin
	2883	308		Nolan Perito, Fr	21:20.7	Naperville Central
	2841	309		Ryan Eck, Fr	21:24.2	Naperville Central
	2751	310		Jake Grisch, So	21:25.2	Marmion Academy
	2839	311		Max Dunn, Fr	21:25.7	Naperville Central
	3014	312		Micah Hladish, Fr	21:26.3	Sandburg
	2551	313		Jackson Schmitt-Vallejo,	20	

• .

				21:27.7	Jacobs
3115	314		George Holm, Fr	21:31.9	St. Charles East
3052	315		Cooper Amadei, Fr	21:31.9	South Elgin
2807	316		Erik Litwicki, So	21:32.5	Metea Valley
3300	317		Andy Sporny, Fr	21:32.9	West Aurora
2458	318		Jay Makwana, So	21:35.7	Glenbard North
2470	319		Brandon Sisco, Fr	21:36.2	Glenbard North
2691	320		Kyle Mora, Fr	21:36.5	Lyons
2499	321		Gabe Risner, Fr	21:37.2	Huntley
3203	322		Quinn Sookswat, Fr	21:37.2	St. Charles North
3151	323		Christopher Schero, Fr	21:30.3	St. Charles East
3116	324		Joshua Hoske, Fr	21:39.7	St. Charles East
2413	325		Zachary Warnstedt, So	21:40.1	Cary-Grove
2727	326		Connor Wolosewicz, Fr	21:40.3	-
2750	327		Jack Goddard, So	21:40.5	Lyons
2633	328		Bobby Dunne, Fr	21:40.5	Marmion Academy
2823	329		Max Schotz, So	21:41.6	Lyons
2763	330		Ben Mehalic, Fr	21:41.6	Metea Valley
3138	331		Gaincarlo Melone, So	21:42.5	Marmion Academy
3189	332		Michael Kerzman, Fr		St. Charles East
3269	333	*	Clayton Burnett, Fr	21:42.6	St. Charles North
2806	334		Benjamin Lamsma, Fr	21:43.4	West Aurora
2970	335		Ryan Miller, Sr	21:43.9	Metea Valley
3036	336		Bobby Skrocki, Fr	21:46.5	Riverside Brookfield
2752	337		-	21:47.4	Sandburg
3100	338		Andrew Haddad, Fr	21:47.7	Marmion Academy
2632	339		Julian Churchill, So	21:50.5	St. Charles East
2442	340		John Dold, So	21:52.8	Lyons
2706	341		Logan Wesely , Fr	21:55.1	Geneva
2397	342		Guillermo Sanchez, Fr	21:55.6	Lyons
3065	343		Lucas Kascher, Fr	21:55.8	Cary-Grove
2409	344		Jackson Hare, So	21:55.8	South Elgin
2592	345		Quentin Skelley, So	22:00.4	Cary-Grove
2336	346	153	Freddy Rodriguez, So Ulysses Valdez, So	22:00.9	Jones College Prep
2515	347	100	Zachary Cardoza, So	22:01.5	Addison Trail
2666	348		Kristian Kosic, So	22:02.4	Jacobs
3209	349		Colin Weiss, Fr	22:05.8	Lyons
2627	350			22:05.9	St. Charles North
2942	351	154	Gavin Dempsy, Fr	22:10.7	Lyons
3272	352	174	Charles Petrzilka, Fr	22:12.0	Prairie Ridge
3078	353		Mason Einsiedel, Fr	22:14.6	West Aurora
2743	354		Azambir Randhawa, Fr	22:16.0	South Elgin
2388	355		Andrew Deering, Fr Jacob Felix, So	22:22.8	Marmion Academy
2867	356		Kurtis Lee, Sr	22:25.0	Cary-Grove
3166	357		Breaden Womack, Fr	22:25.5	Naperville Central
2612	358			22:25.8	St. Charles East
3351	359		Ben Barney, So	22:26.2	Lyons
2965	360		Owen Zeitler, Fr	22:26.6	Wheat Warrenville So
2628	361		Emelio Lopez, Sr	22:26.6	Riverside Brookfield
2757	362		Jason Di Braccio, Fr	22:27.7	Lyons
3110	363		Nathan Huggins, So	22:30.4	Marmion Academy
2814	364		Steven Evangelista, So	22:30.4	St. Charles East
2403	365		Haricharan Musunuri, Fr	22:31.0	Metea Valley
2640	.366		Andrew Roth, Fr	22:33.1	Cary-Grove
2668	367		Lucas Flanagan, Fr	22:33.5	Lyons
2930	368		Konrad Kulat, Fr	22:39.3	Lyons
3204	369		Cameron Behrendt, Fr	22:41.0	Prairie Ridge
2968	370		Jordan Stanko, So	22:42.9	St. Charles North
3055	370 371		Ray Medina, Sr	22:43.7	Riverside Brookfield
3044	372		Cameron Hart, Fr	22:45.9	South Elgin
2411	512		Jonathan Vales, Fr	22:47.5	Sandburg

	•				
	2645	373	Ethan Garcia, Fr	22:48.4	Lyons
	2720	374	Dominick Traverso, Fr	22:48.9	Lyons
	3113	375	Jaden Fuscone, Fr	22:54.5	St. Charles East
	2602	376	Henry Wallace, Fr	22:55.7	Jones College Prep
	2317	377	Austin Barges, So	22:55.9	Addison Trail
	3132	378	Samuel Machek, Fr	22:56.6	St. Charles East
	2656	379	Caden Hogan, Fr	22:56.8	Lyons
	2544	380	Megh Patel, Fr	22:58.3	Jacobs
	2598	381	Andrew Soman, Fr	23:00.3	Jones College Prep
	2812	382	Nicholas Mika, So	23:00.4	Metea Valley
	2638	383	John Fitzpatrick, So	23:01.7	Lyons
•	2855	384	Jacob Heidler, Sr	23:05.7	Naperville Central
	2776	385	Josh Winkel, Fr	23:09.2	Marmion Academy
	2690	386	Dominic Mini, Fr	23:12.5	Lyons
	3256	387	Noah Smith, Fr	23:14.7	Waubonsie Valley
•	3334	388	Jackson Reindl, So	23:18.1	Wheat Warrenville So
	3040	389	Nick Smolenski, Fr	23:19.8	Sandburg
	2952	390	Wyatt Dosik, Sr	23:22.9	Riverside Brookfield
	2667	391	Alex Kuehnle, Fr	23:22.9	Lyons
	2489	392	Jake Galloway, Fr	23:29.6	Huntley
	2325	393	Diego Lopez, So	23:36.8	Addison Trail
	2759	394	Peter Kruce, Fr	23:52.0	Marmion Academy
	2967	395	Dan Mantel, Sr	23:56.5	Riverside Brookfield
	2835	396	Jiawei Chen, Fr	23:56.6	Naperville Central
	2902	397	William Tong, Sr	23:57.5	Naperville Central
	3092	398	Jack Algrim, So	23:59.6	St. Charles East
	3109	399	Marion Espinoza, So	23:59.6	St. Charles East
	3160	400	Justin Throneburg, So	23:59.8	St. Charles East
	2526	401	J J Kaketsis, Fr	24:00.0	Jacobs
	3156	402	Jackson Stange, Fr	24:01.6	St. Charles East
	2955	403	Nate Goodman, Fr	24:03.2	Riverside Brookfield
	2319	404	Morri Bernardo, Fr	24:04.1	Addison Trail
	2326	405	Ezekiel Lopez, So	24:04.2	Addison Trail
	2461	406	Christopher Pagan, Fr	24:10.3	Glenbard North
	2939	407	Ryan Mangin, Fr	24:12.6	Prairie Ridge
	3079	408	Sebastian Reyes, So	24:14.2	South Elgin
	3046	409	John Weiss, Fr	24:17.0	Sandburg
	2723	410	Michael Uremovic, Fr	24:18.6	Lyons
	3077	411	Ravi Patel, Fr	24:26.6	South Elgin
	2520	412	Logan Farley, Fr	24:28.2	Jacobs
	2456	413	Brian Kozlowski, Fr	24:38.8	Glenbard North
	3321	414	Ethan Hinson, So	24:56.1	Wheat Warrenville So
	2454	415	Griffin Hill, Fr	24:57.1	Glenbard North
	2959	416	Felix Jacquat, Sr	25:00.3	Riverside Brookfield
	2783	417	Maxwell Berglind, Fr	25:18.7	Metea_Valley
	3301	418	Daniel Stoner, So	25:31.9	West Aurora
	3268	419	Nathan Barbush, Fr	26:06.7	West Aurora
•	2620	420	Richie Collins, So	26:15.6	Lyons
	2600	421	Michael Tam, So	26:20.2	Jones College Prep
	3211	422	Francisco Aguirre, Fr	27:14.9	Streamwood
• .	2474	423	Dioscorus Tggae, Fr	27:15.2	Glenbard North
	2465	424	Robert Pieroni, Fr	27:16.6	Glenbard North
	2983	425	Chris Walden, Sr	27:27.1	Riverside Brookfield
	3341	426	Peter Schmerold, Fr	28:29.1	Wheat Warrenville So
	2449	427	Collin Deans, Fr.	29:03.7	Glenbard North
	3105	428	Ulysses Curtis, So	29:04.2	St. Charles East
	3224	429	Omar Reyes, So	29:32.7	Streamwood
	3048	430	Cameron Wiegel, Fr	29:54.2	Sandburg
	2747	431	George Dumadag, So	32:06.1	Marmion Academy

.

St. Charles North Invitational - Open Boys

at Leroy Oakes Forest Preserve, St. Charles IL

September 29, 2018

IHSA Official: Keith Jacobi #12121 55 degrees, cloudy - Results by RealTiming Inc.

PLACE TEAM		POINTS	PLA	CES OF	FIN	ISHERS	3			AVG. TIME	SPREAD
1	St. Charles East	38	3	6	7	10	12	24	27	16:39.9	0:25.7
2	Lyons	48	1	2	4	16	25	29	37	16:42.6	0:46.3
3	Wheat Warrenville So	103	9	17	20	21	36	49	56	17:07.2	0:46.0.
4	Naperville Central	117	11	13	30	31	32	33	48	17:07.0	0:25.5
5	St. Charles North	119	5	22	23	34	35	39	44	17:09.2	1:02.2
6	Waubonsie Valley	150	14	15	38	41	42	65	81	17:31.0	0:58.0
7	Metea Valley	217	18	19	59	60	61	73	77	17:51.4	1:19.7
8	Marmion Academy	222	8	26	57	64	67	72	74	17:48.4	1:50.0
9	Jones College Prep	229	28	46	47	53	55	58	80	17:55.3	1:02.5
10	Sandburg	232	40	43	45	50	54	66	71	18:01.1	0:19.1
11	South Elgin	344	52	62	75	76	79	108	111	18:31.3	0:32.6
12	Cary-Grove	374	51	70	78	87	88	91	98	18:43.4	0:55.5
13	Geneva	405	68	69	86	90	92			18:57.2	0:53.4
14	Riverside Brookfield	439	63	89	94	96	97	102	106	19:26.5	1:30.5
15	Batavia	446	82	83	84	93	104	107	110	19:13.6	1:19.9
16	Huntley	507	85	95	105	109	113			20:21.8	3:13.7
17	Jacobs	515	99	100	101	103	112	114		20:12.5	0:59.4

Incomplete Teams: Addison Trail, Glenbard North, Prairie Ridge, West Aurora

		TEAM			
ID#	PLACE	SCORE	FINISHER	TIME	TEAM
2671	1	1	Jesse Lussier, Sr	16:22.9	Lyons
2611	.2	2	Luke Armstrong, Jr	16:27.5	Lyons
3093	3 .	3	Logan Bell, Jr	16:28.7	St. Charles East
2682	4	4	Sean Mc Dermott, Sr	16:30.0	Lyons
3181	5	5	Jack Dorrance, Sr	16:30.6	St. Charles North
3164	6	6	Jeremiah Wilson, Sr	16:32.7	St. Charles East
3157	7	7	Abu Syed, Jr	16:34.2	St. Charles East
2739	. 8 . 9	8	Trevis Clementi, Jr	16:39.7	Marmion Academy
3337	9	9	Matt Rice, Sr	16:48.1	Wheat Warrenville So
3125	10	10	Michael Larry, Sr	16:49.7	St. Charles East
2907	11	11	Alan Wandke, So	16:52.3	Naperville Central
3127	12	12	Tom Liking, Sr	16:54.4	St. Charles East
2904	13	13	David Underwood, Jr	16:55.9	Naperville Central
3261	14	14	Robert Szivak, Jr	16:56.0	Waubonsie Valley
3262	15	15	Huzefa Tawawalla, Sr	17:02.7	Waubonsie Valley
2707	16	16	Sam Schaefer, Jr	17:03.3	Lyons
3339	17	17	Peter Ruffolo, Sr	17:03.8	Wheat Warrenville So
2818	18	18	Alexander Roe, Sr	17:04.2	Metea Valley
2809	19	19	Ryan Malloy, Jr	17:04.5	Metea Valley
3315	20	20	Evan Guthrie, Sr	17:04.9	Wheat Warrenville So
3326	21	21	Ellis Laveen, Sr	17:05.0	Wheat Warrenville So

3185	22	22	Nicolas Gutierrez, Sr	17:05.4	St. Charles North
3182	23	23	Lorenzo Dripps, Sr	17:05.8	St. Charles North
3148	24	24	Henry Pierce, Jr	17:07.6	St. Charles East
2721	25	25	Joey Trutenko, Sr	17:09.1	Lyons
	26		_		-
2745		26	Cormac Dietz, Sr	17:10.4	Marmion Academy
3155	27	27	Ayumu Seiya, Jr	17:10.6	St. Charles East
2606	28	28	Jeremy Yakes, Sr	17:11.5	Jones College Prep
2678	29	29	Ben Mathis, Jr	17:11.8	Lyons
2862	30	30	Patrick Julian, So	17:13.0	Naperville Central
2914	31	31	Kyle Zhao, So	17:15.9	Naperville Central
				17:17.7	_
2895	32	32	Daniel Sherman, So		Naperville Central
3098	33		Ian Burmeister, Jr	17:19.6	St. Charles East
2868	34	33	Sean Li, So	17:30.1	Naperville Central
3174	35	34	Luke Boehm, Sr	17:31.4	St. Charles North
3190	36	35	Drew King, Jr	17:32.7	St. Charles North
3322	37	36	Jack James, Jr	17:34.0	Wheat Warrenville So
	38	30		17:37.2	St. Charles East
3135		2.7	Lucas Manuel, Sr		
2670	39	37	Henry Lange, Jr	17:43.4	Lyons
3097	40		Andrew Brown, Jr	17:44.6	St. Charles East
2650	41		Christian Hagn, Jr	17:46.1	Lyons
3254	42	3.8	Cameron Schiro, Sr	17:49.1	Waubonsie Valley
3208	43	39	Scott Wagner, Jr	17:50.3	St. Charles North
	44	7,	Tommy Edgar, Jr	17:51.4	St. Charles East
3107					
2655	45		William Hess, Sr	17:51.9	Lyons
3027	46	40	Chris Pearson, Sr	17:52.8	Sandburg
3244	47	41	Mohammed El Saghir, Sr	17:53.0	Waubonsie Valley
3133	48		Gabe Manisco, Sr	17:53.9	St. Charles East
3252	49	42	Bhavin Patel, Sr	17:54.0	Waubonsie Valley
3023	50	43	Kyle Mathas, Sr	17:55.0	Sandburg
				17:55.4	St. Charles North
3197	51	44	Connor Nelis, Sr		
3029	52	45	Sean Pittacora, Sr	17:57.6	Sandburg
2580	53	46	Jason Mei, Jr	17:58.9	Jones College Prep
2701	54		Andrew Rentz, Jr	17:58.9	Lyons
2590	55	47	Antony Rizk, Jr	18:00.4	Jones College Prep
2878	56	48	Zakariah Mikos, Jr	18:03.3	Naperville Central
2859	57		Hyejun Jeong, Jr	18:03.7	Naperville Central
		4.0	- -	18:03.8	Wheat Warrenville So
3336	58	49	Luke Reynolds, Sr		
3034	59	50	Matt Sak, Sr	18:08.4	Sandburg
2865	60		Jason Kennedy, So	18:08.6	Naperville Central
2910	61		Andrew Williams, Jr	18:09.4	Naperville Central
2385	62	51	Eric Christensen, Jr	18:10.7	Cary-Grove
3070	63	52	Pranav Khare, Jr	18:11.2	South Elgin
2579	64	53	Diego Medina, Jr	18:11.8	Jones College Prep
		54	Andrew Carollo, Sr	18:11.9	Sandburg
2994	65			18:13.9	Jones College Prep
2570	66	55	Jonathan Garcia, Sr		_
3343	67	56	Robert Spicer, Jr	18:14.8	Wheat Warrenville So
2764	68	57	Ben Okolita, Jr	18:17.1	Marmion Academy
2574	69	58	Gabriel Kosmacher, Sr	18:20.7	Jones College Prep
2784	70	59	Braden Bernas, Jr	18:21.1	Metea Valley
2785	71	60	Riley Bernas, Jr	18:23.1	Metea Valley
2802	72	61	Saif Kazmi, Sr	18:23.9	Metea Valley
				18:24.3	South Elgin
3060	73	62	Colin Frank, Jr		-
2946	74	63	Nick Agirrie, So	18:24.3	Riverside Brookfield
2744	75	64	Kyle Di Verde, Jr	18:25.2	Marmion Academy
3193	76		Nathan Kuryla, Sr	18:27.1	St. Charles North
3242	77	65	David Chen, Sr	18:28.3	Waubonsie Valley
2990	78	66	Carson Bruce, Jr	18:28.9	Sandburg
2772	79	67	Christian Schultz, Sr	18:29.6	Marmion Academy
					Geneva
2441	80	68	Teddy Webster , Sr	18:29.6	
2427	81	69	Ryan De Marco , Jr	18:31.0	Geneva

2382	82	70	Adam Caesar, Jr		18:32.0	Cary-Grove
3186	83		Jacob Hollar, Jr		18:32.3	St. Charles North
2993	84	71	Matt Carlson, Sr		18:33.6	Sandburg
2762	85	72	Chris Llewellyn, Jr		18:34.1	Marmion Academy
3323	86		Shanne Johnson, Jr		18:34.1	Wheat Warrenville So
2467	87 [°]		Aidan Rogers, Jr		18:34.2	Glenbard North
2901	88		Raymond Tong, So		18:34.6	Naperville Central
2997	89		Marcelo Claure, Sr			
2679	90		<u>.</u>		18:34.9	Sandburg
3324			Aiden Mc Bride, Sr		18:35.0	Lyons
	91		Yafet Kinfe, Jr		18:35.5	Wheat Warrenville So
2624	92		Michael Dahl, Jr		18:35.8	Lyons
2793	93		Drew Coyle, Jr		18:35.8	Metea Valley
2758	94	74	Sean Kramer, Sr		18:36.5	Marmion Academy
2694	95		Brandon Ng, Jr		18:37.1	Lyons
3121	96		Nolan Keen, Sr		18:37.1	St. Charles East
3061	97	75	Nathan Gallo, Jr		18:38.6	South Elgin
3056	98	76			18:38.6	South Elgin
2684	99		Ryan Mc Guire, Jr		18:38.8	Lyons
· 3275	100		Noah Habits, Sr		18:41.1	West Aurora
2822	101	77	Ryan Schlesinger, Jr		18:43.3	
2405	102	78	Stephen Sheffel, Jr			Metea Valley
3086	103	79			18:43.6	Cary-Grove
2559			Jake Tokarewich, Sr	_	18:43.7	South Elgin
	104	80		Sr	18:44.5	Jones College Prep
3248	105	81	Samyag Madrecha, Sr		18:44.8	Waubonsie Valley
3124	106		Devin Landers, Sr		18:45.4	St. Charles East
3000	107		John Cunningham, Sr		18:45.7	Sandburg
2801	108		Anshul Kakanur, Sr		18:46.1	Metea Valley
2476	109		Tyray Wilkerson, Sr		18:46.9	Glenbard North
2660	110		Luke Kelly, Jr		18:47.6	Lyons
3175	111		Dylan Cabrera, Sr		18:47.9	St. Charles North
2360	112	82	Xander Lundblad, Jr		18:49.3	Batavia
2344	113	83	Ethan Grimoldby, Jr		18:50.5	Batavia
2376	114	84	Trevor Tousana, Sr		18:51.5	Batavia
2648	115		Keith Hager, Jr		18:55.6	Lyons
2659	116		Aidan Kelly, Jr		18:57.1	_
2663	117		Arthur Konopka, Sr		18:57.4	Lyons
2613	118		Matthew Blouin, Jr			Lyons
2900	119		Kyle Thornton, Jr		19:00.9	Lyons
2480	120	85			19:01.7	Naperville Central
2423	121		Blake Bird, Jr		19:03.1	Huntley
2664		86	Connor Chadwell , Jr		19:03.5	Geneva
	122		David Kopp, Jr		19:03.6	Lyons
3243	123		Lee Costello, Jr		19:04.6	Waubonsie Valley
2389	124	87	Daniel Flores, Sr		19:04.6	Cary-Grove
2407	125	88	Titus Simpson, Jr		19:06.2	Cary-Grove
2742	126		Tommy Conroy, Jr		19:06.4	Marmion Academy
3038	127		Jon Slack, Jr		19:06.8	Sandburg
2960	128	89	Quinn Jacquat, So		19:14.0	Riverside Brookfield
2800	129		Micah Ho, Jr		19:15.2	Metea Valley
2615	130		Clayton Borges, Sr		19:16.1	Lyons
2844	131		Terence Fielden, Jr		19:16.4	Naperville Central
2434	132	90	Andrew Olenek , Sr		19:18.9	Geneva
2408	133	91	Otto Skelley, Sr		19:19.3	
2634	134		Brendan Dunne, Jr		19:22.5	Cary-Grove
2428	135	92	Lucas Delescaut, Sr			Lyons
3307	136		Henry Adkins, Jr		19:22.9	Geneva
2585	137				19:24.6	Wheat Warrenville So
3345	138		Alexis Pantoja, Jr		19:24.9	Jones College Prep
			Joshua Taylor, Jr		19:26.0	Wheat Warrenville So
2446	139		Nick Buscarino, Jr		19:26.6	Glenbard North
2842	140		Jason England, Jr		19:27.1	Naperville Central
2731	141		Steven Baker, Sr		19:27.4	Marmion Academy
						_

				•	
2377	142	93	Nicholas Watson, Jr	19:27.4	Batavia
2887	143	,	Kaden Robb, So	19:30.1	Naperville Central
3016	144		Eric Kenes, Sr	19:33.9	Sandburg
3192	145		Devin Kurbyun, Sr	19:35.6	St. Charles North
2610	146		Victor Aletich, Jr	19:36.9	Lyons
2708	147		Owen Schaufelberger, Sr	19:40.7	Lyons
2698	148		Dante Plata, Jr	19:42.4	Lyons
2649	149		John Haggerty, Sr	19:42.6	Lyons
3049	150		Ben Williams, Sr	19:43.7	Sandburg
2722	151		Daniel Tuohy, Jr	19:44.7	Lyons
2954	152	94	Michael Escobar, Jr	19:46.8	Riverside Brookfield
2653	153		Carson Hart, Jr	19:48.4	Lyons
2486	154	95	Nick Chung, Sr	19:50.9	Huntley
3145	155		Reid Otte, Jr	19:52.2	St. Charles East
2981	156	96	Alex Thomas, So	19:52.7	Riverside Brookfield
2947	157	97	Will Briolat, Jr	19:54.8	Riverside Brookfield
2687	158		Ryan Middendorf, Jr	19:55.6	Lyons
3180	159		Joey De Santis, Sr	19:55.7	St. Charles North
3296	160		Arturo Saucedo, Sr	19:55.8	West Aurora
2411	161	98	Ryan Starkey, Jr	19:57.4	Cary-Grove
3245	162		Cameron Garayev, Jr	19:57.7	Waubonsie Valley
3172	163		Maxley Baxter, Jr	19:58.6	St. Charles North
3103	164		Alekxander Crawford, Sr	19:58.8	St. Charles East
2552	165	99	Nicholas Spiro, Sr	19:58.9	Jacobs
2553	166	100	Jesse Then, Jr	19:59.3	Jacobs
2525	167	101	Zaid Iqbal, Jr	19:59.4	Jacobs
3284	168		Cyrus Mares, Sr	19:59.6	West Aurora
3136	169		Zachary Mattes, Jr	20:01.7	St. Charles East
3297	170		Ethan Sauer, Sr	20:04.7	West Aurora
2977	171	102	Andrew Reyes, Jr	20:05.9	Riverside Brookfield
2519	172	103	Kyle Endo, Sr	20:06.6	Jacobs
2561	173		Sebastian Bernal, Sr	20:07.3	Jones College Prep
2356	174	104	Steven Koif, Jr	20:09.2	Batavia
2882	175		Robert Payton, Jr	20:09.6	Naperville Central
2991	176		Gavin Burns, Jr	20:10.9	Sandburg
2498	177	105	Beau Reynolds, Sr	20:12.8	Huntley
2450	178		Steven Dimov, Sr	20:13.5	Glenbard North
3015	179		Jake Karp, Sr	20:14.6	Sandburg
2881	180		Hersh Pathak, So	20:17.3	Naperville Central St. Charles East
3129	181		Francis Lo Cascio, Sr	20:17.7 20:18.0	St. Charles East
3119	182		Nicholas Junkas, Jr	20:18.0	St. Charles North
3177	183	106	Cole Christensen, Sr Paul Centorcelli, So	20:18.8	Riverside Brookfield
2948 2979	184 185	106	Ty Skalnik, So	20:20.3	Riverside Brookfield
2346	186	107	Alex Gruener, Jr	20:21.2	Batavia
3081	187	108	Sebastian Rivera, Sr	20:24.2	South Elgin
2503	188	109	Sebastian Segura, Sr	20:25.6	Huntley
2718	189	100	Quinn Tischler, Jr	20:27.1	Lyons
2852	190		Brian Godoy, So	20:27.3	Naperville Central
2903	191		Alex Trickey, Jr	20:29.5	Naperville Central
. 2833	192		Matthew Blanton, Jr	20:30.0	Naperville Central
2738	193		Henry Cella, Sr	20:34.7	Marmion Academy
3094	194		Adam Black, Sr	20:40.1	St. Charles East
2769	195		Tony Schafer, Sr	20:40.3	Marmion Academy
2340	196	110	Milan Dave, Jr	20:43.1	Batavia
2756	197	•	Drew Hengesbaugh, Jr	20:43.6	Marmion Academy
3087	198	111	Gianpiero Turso, Jr	20:44.0	South Elgin
2713	199	-	Justin Soltis, Sr	20:44.4	Lyons
3082	200		Alexis Roa, Jr	20:52.3	South Elgin
3147	201		Antonio Perez, Jr	20:53.3	St. Charles East
		٠.			

3140	202		Desmond Mulrooney, Sr	20:57.1	St. Charles East
3338	203		Erick Rios, Jr	20:57.5	Wheat Warrenville So
2332	204		Dip Patel, Sr	20:57.9	Addison Trail
2511	205	112	Mitchell Barrett, Sr	20:58.3	Jacobs
2651	206		Michael Halon, Jr	21:15.3	Lyons
3150	207		Brandon Rodriguez, Sr	21:15.5	St. Charles East
2817	208		Dhruv Ranjan, Jr	21:21.2	Metea Valley
2789	209		Carl Calarde, Sr	21:22.3	Metea Valley
3163	210		Michael Villagomez, Jr	21:28.0	St. Charles East
2373	211		Nathan Schulhof, Jr	21:32.2	Batavia
2644	212		Stephen Gallo, Jr	21:35.0	Lyons
2827	213		Harold Watson - Hill, Jr	21:37.4	Metea Valley
3033	214		Andrew Rohan, Jr	21:39.0	Sandburg
2957	215		A J Herrera, So	21:42.9	Riverside Brookfield
3306	216		Christopher Achammer, Jr	21:43.1	Wheat Warrenville So
2700	217		Jack Rademaker, Sr	21:48.6	Lyons
2913	218		Taylor Xia, Jr	21:50.1	Naperville Central
2877	219		Liam Mc Kenna, Jr	21:56.7	Naperville Central
2483	220	113	Tom Braaten, Jr	22:16.8	Huntley
2672	221		Matt Luxem, Jr	22:17.9	Lyons
3317	222		Mario Haro, Sr	22:26.6	Wheat Warrenville So
2777	223		Matthew Woodford, Jr	22:41.7	Marmion Academy
2986	224		Areeb Abubaker, Sr	22:43.0	Sandburg
2875	225		Yash Mazumdar, So	22:48.9	Naperville Central
2821	226		Caleb Satvedi, Jr	22:55.0	Metea Valley
2765	227		Charlie Okolita, Jr	23:08.4	Marmion Academy
3095	228		JoGabriel Borges Santos,	Sr	
				23:19.3	St. Charles East
3233	229		Hadi Ahmed, Sr	23:21.6	Waubonsie Valley
2944	230		Andrew Woenker, Jr	23:35.8	Prairie Ridge
2746	231		Charlie Drayer, Sr	23:40.8	Marmion Academy
2626	232		Mike De La Rosa, So	24:01.8	Lyons
2704	233		Andrew Rojos, Sr	24:12.5	Lyons
2566	234		Jacob Dunn, Jr	24:48.9	Jones College Prep
2554	235	114	Kyle Thurber, Sr	24:49.1	Jacobs
2724	236		Colin Walsh, Jr	25:03.0	Lyons
2322	237		Tommy Fuelts, Jr	25:21.5	Addison Trail
3265	238		Pedro Xochitecatl, Jr	25:50.7	Waubonsie Valley
2753	239		Matthew Haddad, Sr	49:54.6	Marmion Academy
					-



RUNNERS OF THE WEEK: Will Giblin, Ian McGrath, Alex Miller, TJ Cosler, Brock Rice, Cameron Weigel, Jonathon Vales, Ahmed Alhayek (again)

SWSC @ Lockport Campus

Saturday, Oct. 13, 2018

High 40's, calm, mostly sunny

COACH'S COMMENTS:

What a perfect way to conclude our regular season racing and begin our championship season racing all in one day. The weather set the scene for a beautiful cross country day and we came through winning all three races and feeling the support and enthusiasm of the entire team and families.

Entering the F/S SWSC championship, we knew that we had a rock star group. I really enjoy watching those seven guys compete. They never quit. They are super reliable. You always know you are going to get their best. That is fun to watch. We went right to the front to take control of the race. Michael Molloy was out hammering. The rest of the boys were in position. It didn't take long for Ismail Tineh and Griffin Lehnhardt to emerge to the front line and form a gap. I loved that they didn't just settle in together in the first two spots. Griff went ahead and took the lead. Then Ismail fought right back to regain the lead. It is exactly what we should be doing with each other—challenging one another. Meanwhile, Ahmed Alhayek was embroiled in a one-on-one slug fest with the kid from Lockport. Ahmed knew this was going to be a fight—we issued the challenge of the first two Lockport kids who beat him at Andrew two weeks ago. Yes, two weeks ago the 1-2 from Lockport beat Ahmed. But, as I've been saying for a year, he out-practices everyone and week-by-week he continues to pass people and by the end of his senior year, only a few people in the entire state will be left standing. Ahmed's race was truly inspiring. He had to drag this kid around the course for 3 miles, constantly fighting him off and going back and forth. As he rolled down the hill with 400 to go, Ahmed had a single step on him. I couldn't see the finish but I was betting on Ahmed. He simply cares more. When I jogged to the finish, that was the first question I asked—how did it shake out with Ahmed and the Lockport kid? To no surprise, I heard Ahmed won the battle to complete a 1-2-3 finish for us. Ismail Tineh joins some truly legendary company to become SWSC F/S Champion. Our first three finishers-- Tineh, Lehnhardt and Alhayek--ran varsity-caliber performances. Behind them, we had some tough guys racing hard. Tommy Sieczkowski, who has been a tremendous leader and example for our F/S crew this year, locked down the title with a 7th place finish, just fighting the whole way, including racing away from a near competitor in the final 200 meters. Tommy is someone who makes this team better in so many ways. Sean Marquardt did what he's been doing all year long and raced with the composure of a veteran. When I looked at the group of F/S guys prior to the race, I saw Indy Hauter and thought to myself: "That's a great team right there. When you got a guy like that in the thick of our pack who is always being bold and tough, then the group culture is bold and tough." If you just have that from a few front runners and you are constantly begging the others to be bold and tough, then the culture of the group is not strong. And when I looked at Indy, I saw the character of a championship group. I hope this group works together with that character over the next two years. Special things can happen if we go all in and develop that trust in one another that grows when you train year round in all sorts of conditions and go to battle together. Potential is nothing if there isn't follow through. Potential becomes disappointment without action. I am confident this group—and several other F/S guys from the open race—will go all in together and the next few years are going to be legendary.

In the varsity race, we definitely did not put together our best effort of the season. We were doing well in the first mile: I saw the four horsemen commit to competing with the three strong runners from the SWSC, I saw Connor Devlin go and run down our first four, I saw Ian McGrath having poise in this varsity race and commit to a big performance early on. After the mile, we had a mixed bag. Will Giblin was just so tough. The Giblins never quit. Ben Walter responded mid race and did some passing for us to get into scoring position. Ian McGrath was so tough in this race. He's had a great season and has fought his way onto the varsity lineup. The rest of our group kind of survived or floated backwards. We will need to be more stubborn in the coming weeks. I know we will be.

Finally, I have to say that the moment that got me emotional was watching the final 400 of the open race. The SWSC open race is one of my favorite races of the entire season. In that final 400, I saw guys taking flight. There was a moment when I saw Brock, then Kyle Mathas, both Pearsons, Declan Tunney, Oliver Durkin, and Sean Pittacora all rolling out---hammering by people and fighting with all they're worth to finish out the race. We were passing with purpose. I had this great visual of the wrap around finish of guys taking flight, whether it was the guys listed above in the final 150 or guys like Jackson Fornek, who had pushed the pace early or John Cunningham who had rallied from a rough opening to his senior year making the final 180 turn. It was the sight of a team that had purpose and passion. I just loved it. I saw the character of Jonathon Vales who was sick earlier in the week and had quite a scare at practice. Before he left, he asked, "I can still race Saturday, right?" And race he did, dropping a minute off his PR for the third consecutive race. I saw the character of Alex Miller who drove out to Senior Strides less than 24 hours after surgery, clearly in pain, to do what? Cheer on his senior teammates as they did their final strideouts. Love wins. I saw the character of Cameron Weigel, who has cut 8 minutes off his time from Reavis. He works his butt off every day, often going it solo. It's been truly inspiring to watch him on a daily basis for the past two months.

I encourage everyone to take a look at our Pre-SWSC times and our SWSC times. What amazing improvement. Remember that Pre-SWSC was a really nice day, so this was not just a matter of improved conditions. This is the result of commitment and determination. This is the lesson that this sport teaches us. We are growing every day. And our goal is not to become strong runners. It's to become strong people. The race results are a byproduct of this process. Thank you for inspiring me every day with your character. I asked you to return to where we began and express who you've become. You did that clearly: you are champions.

TIDBITS: >> Turn in gear today or Monday, Nov 5. >> Run Polar Bear, Join Track, Run CC Summer Camp!!! >> Craft Fair Help Sunday, Nov 25 at 3:45 in the Grill Area >> Come to the Regional, Sectional and State meets >> Cold weather gear required for the remainder of the season.

WHAT'S NEXT: IHSA Regional starts at 10:00 for girls, 11:00 for boys, Midlothian Meadows Forest Preserve 153rd and Pulaski. IHSA Sectional at Midlothian Meadows October 27. IHSA State Meet at Detweiller Park, Peoria Saturday Nov. 3 Race at 2:00. Keep in tune with @SandburgCC and our website. LET'S KEEP IT GOING! EVERYONE IS A PART OF THIS CHAMPIONSHIP RUN! OUR STRENGTH IS IN OUR ENTHUSIASM FOR EACH OTHER.

Sophomore:

1. Sandburg—23 2. Loc	kport—43	3. LWE74 4. HF102	5. Bolingbrook—128
		Pre-SWSC	•
1. Tineh 10:38—5:27	16:05	17:07	
2. Lehnhardt 10:43—5:36	16:19	16:45	
3. Alhayek 10:52—5:35	16:27	17:34	
7. Sieczkowski11:09—5:48	16:57	18:06	
10. Marquardt 11:26—6:04	17:30	18:43	*
13. Hauter 11:39—6:10	17:49	19:31	
15. Molloy 11:46—6:13	17:59	19:33	

Varsity:

1. Sandb	ourg—31 2. L	ockport49	3. LWE70	4. Bolingbrook88	5. HF—148
			Pre-SWSC	_	
2. W Giblin	10:105:16	15:26	16:13		
4. B Giblin	10:10—5:20	15:30	16:13		
6. Rodriguez	10:24—5:36	16:00	16:19		
8. Calderon	10:37—5:39	16:15	16:21		
11. Walter	10:425:40	16:22	17:18		
15. Devlin	10:43—5:45	16:28	17:00		
16. McGrath	10:53—5:36	16:29	17:54		

•				
Open:				
	7—5:34	16:41		18:14
	3-5:50	16:48		16:53
1 0	9—5:50	17:09		18:17
	9-6:06	17:35		18:53
	55:57	17:42		20:06
	2-5:54	17:46		19:19
	0-6:02	17:52		20:11
	1-6:06	17:57		20:45
	4—6:06	18:00		19:11
	3—6:08	18:01		10.22
15. Ch Pearson11:5		18:07		19:33
All the second s	6-6:12	18:28		20:36
	5—6:20	18:36		20:47
23. Cunningham 12				21:51
	1-6:21	18:42		20:57
	1—6:22	18:43		20:16
	3-6:42			22:02
	5—6:21	18:46		22:22
	5—6:37	18:52		20.21
32. Carlson		18:53		20:31
34. Carollo		18:58		21:12
	8—6:43	19:11		18:49
39. J Slack		19:11		21:19
45. Kirby		19:24		20.17
46. Claure		19:25		20:17
57. Kircher		19:40		22:39
70. Kenes		20:05		21:29
73. Karp		20:08		24:18
91. Kupczyk		20:42		22:30
95. Bhan		20:55		
96. Rohan		21:00		25.02
105. J Hladish		21:16		25:02
108. M Hladish		21:21		27:16 24:17
126. Carroll		21:43		26:22
128. Vales 132. Williams		21:47 21:59	-	20:48
				22:47
135. Burns		22:07 22:41		26:43
143. Abubaker 144. Haenke		22:41		29:58
144. Haenke 149. Smolenski		22:58		28:41
154. Rogers-Carney	7	23:22		20.41
154. Rogers-Carney	y	23:32	2	27:27
		25:32 26:44	70	21.21
172. Weigel		20:44		



Boys F/S

Blue Division.

		Top 5	Finishers						
Place	Team	Places	1	2	3	4	5	6*	7*
1	Sandburg	23	1	. 2	3	7	10	13	15
	Top 5 Times: 1:23:21.2								
2	Lockport Twp. High School	43	4	6	8	9	16	25	27
	Top 5 Times: 1:25:35.7								
3	Lincoln-Way East	74	5	12	17	19	21	22	24
	Top 5 Times: 1:29:00.4								
4	Homewood FLossmoor	102	11	14	18	29	30	32	33
	Top 5 Times: 1:33:55.3								
5	Bolingbrook High School	128	20	23	26	28	31		
	Top 5 Times: 1:37:22.9						•		

SWSC (Lockport)

October 13, 2018

Results @ www.raceresultsplus.com River City Race Management

Overall Finish List - Boys

Boys F/S

O'All Place	Adj Score	Bib No	Name	Team	Time	Pace	Year
1	1	690	Ismail Tineh	Sandburg	16:05.9	5:22/M	so
2	2	668	Griffin Lehnhardt	Sandburg	16:19.7	5:26/M	so
3	3	637	Ahmad Alhayek	Sandburg	16:27.5	5:29/M	so
4	4	621	Timothy Nielsen	Lockport Twp. High School	16:28.5	5:29/M	so
5	5	536	Nolan Rodgers	Lincoln-Way East	16:38.1	5:33/M	fr
6	6	619	Austin Molitor	Lockport Twp. High School	16:43.0	5:34/M	so
7	7	683	Tommy Sieczkowski	Sandburg	16:57.8	5:39/M	so
8	8	600	Devan Callahan	Lockport Twp. High School	17:05.7	5:42/M	so
9	· 9	771	Luke Snedden	Victor J. Andrew	17:16.6	5:45/M	so
10	10	633	John Szwab	Lockport Twp. High School	17:18.3	5:46/M	fr
11	11	669	Sean Marquardt	Sandburg	17:30.1	5:50/M	fr
12	12	439	lan Borrow	Homewood FLossmoor	17:34.4	5:51/M	so
13	13	496	Nolan Enright	Lincoln-Way East	17:41.0	5:54/M	so
14	14	659	Indiana Hauter	Sandburg	17:49.4	5:56/M	so
15	15	457	Andrew Flais	Lincoln-Way Central HS	17:53.3	5:58/M	fr
16	16	561	Jackson Cogan	Lincoln-Way West	17:53.8	5:58/M	fr
17	17	441	Jeron Burns	Homewood FLossmoor	17:54.1	5:58/M	so
18	18	673	Michael Molloy	Sandburg	17:59.3	6:00/M	so
19	19	605	Dylan Dizonno	Lockport Twp. High School	18:00.1	6:00/M	so
20	20	430	Matthew Anderson	Bradley	18:01.8	6:00/M	
21	21	494	Adam Drumheller	Lincoln-Way East	18:02.1	6:01/M	fr
22	22	571	Robert Macle	Lincoln-Way West	18:02.5	6:01/M	so
23	23	464	Kevin Martin	Lincoln-Way Central HS	18:03.4	6:01/M	so

24	24	577	Caden Pearl	Lincoln-Way West	18:08.3 6:03/M	fr
25	25	440	William Brooks	Homewood FLossmoor	18:10.2 6:03/M	fr
26	26	544	Hayden Stairs	Lincoln-Way East	18:12.9 6:04/M	fr
27	27	376	Gabe Duda	Amos Alonzo Stagg	18:15.3 6:05/M	SO
28	28	753	Collin Landers	Victor J. Andrew	18:15.3 6:05/M	SO
29	29	475	Jack Starklauf	Lincoln-Way Central HS	18:16.7 6:05/M	fr
30	30	459	Ryan Flais	Lincoln-Way Central HS	18:21.8 6:07/M	fr
31	31	401	Joshua Beechler	Bolingbrook High School	18:25.1 6:08/M	fr
32	32	528	Ryan O'Conner	Lincoln-Way East	18:26.1 6:09/M	so
33	33	428	Cal Mulder	Bradley	18:27.1 6:09/M	
34	34	741	Anthony Castillo	Victor J. Andrew	18:43.5 6:14/M	so
35	35	385	Luisse Iringan	Amos Alonzo Stagg	18:44.0 6:15/M	so
36	36	535	Steve Roberts	Lincoln-Way East	18:48.0 6:16/M	so
37	37	722	Jashawn Reed	Thornwood	18:53.6 6:18/M	so
38	38	410	Arturo Rodriguez	Bolingbrook High School	18:53.6 6:18/M	fr
39	39	758	Ryan Marynowski	Victor J. Andrew	18:54.6 6:18/M	fr
40	40	473	Sarthak Shah	Lincoln-Way Central HS	19:04.2 6:21/M	so
41	41	377	John Farley	Amos Alonzo Stagg	19:11.9 6:24/M	fr
42	42	565	Daniel Fish	Lincoln-Way West	19:12.0 6:24/M	so
43	43	723	Michael Somerville	Thornwood	19:13.3 6:24/M	so
44	44	568	Michael Korpitz	Lincoln-Way West	19:13.4 6:24/M	fr
45	45	502	Richard Flores	Lincoln-Way East	19:18.2 6:26/M	fr
46	46	607	Joel Gonzalez	Lockport Twp. High School	•	fr
47	47	408	Charles McIntyre	Bolingbrook High School	19:27.5 6:29/M	SO
48	48	435	Andrew Mann	Bradley	19:35.4 6:32/M	
49	49	748	Nathan Haynie	Victor J. Andrew	19:37.3 6:32/M	so
50	50	466	Marcus McCarty	Lincoln-Way Central HS	19:40.5 6:33/M	so
51	51	772	Josh Subang	Victor J. Andrew	19:40.8 6:33/M	so
52	52	582	John Scheer	Lincoln-Way West	19:49.2 6:36/M	so
53	53	367	Aidan Baker	Amos Alonzo Stagg	19:57.4 6:39/M	fr
54	54	613	John Kajmowicz	Lockport Twp. High School	·	fr
55	55	409	Patrick Mugg	Bolingbrook High School	20:06.0 6:42/M	fr
56 -	56	449	Umar Ryan	Homewood FLossmoor	20:06.5 6:42/M	r. fr
57	57	450	Michael Shelley	Homewood FLossmoor	20:09.9 6:43/M	r. fr
58	58	575	Clay Noland	Lincoln-Way West	20:14.9 6:45/M	fr
59	59	380	Connor Gedmin	Amos Alonzo Stagg	20:14.9 0:45/M	fr
						• •

60	60	402	Micah Booth	Bolingbrook High School	20:30.6 6:50/M	so
61	61	740	Aidan Bressanelli	Victor J. Andrew	20:32.1 6:51/M	so
62	62	387	Bart Kolosa	Amos Alonzo Stagg	20:56.9 6:59/M	so
63	63	434	Isaiah Swilley	Bradley	21:12.9 7:04/M	
64	64	393	Curtis Roberts	Amos Alonzo Stagg	21:21.4 7:07/M	fr
65	65	454	Nicholas Chesla	Lincoln-Way Central HS	21:29.9 7:10/M	so
66	66	446	Harrison Ogunbote	Homewood FLossmoor	22:18.2 7:26/M	so
67	67	724	Jermaine Johnson	Thornwood	22:51.1 7:37/M	fr
68	68	431	Chandler Cox	Bradley	22:52.5 7:37/M	
69	69	433	Kyle Lovell	Bradley	22:57.9 7:39/M	
70	(< 5)	702	Sean Easterling	Thornridge	23:08.8 7:43/M	fr
71	70	725	Mekhi Davis	Thornwood	24:29.7 8:10/M	fr
72	71	442	Antonio Chambers	Homewood FLossmoor	24:30.2 8:10/M	so
73	72	426	Carson Chisum	Bradley	24:36.1 8:12/M	
74	(< 5 ⁾	704	Deshawn Bolden	Thornridge	28:08.8 9:23/M	SO
75	73	727	Moussa Bocoum	Thornwood	28:29.3 9:30/M	fr

•

Boys Varsity

Blue Division

		Top 5		Finishers					
Place	Team	Places	1	2	3	4	5	6*	7*
1	Sandburg	. 31	2	4	6	8	11	15	16
	Top 5 Times: 1:19:34.8						•		
2	Lockport Twp. High School	49	5	9	10	12	13	14	20
	Top 5 Times: 1:21:07.0								
3	Lincoln-Way East	78	1	7	21	22	27	28	30
	Top 5 Times: 1:23:40.5								
4	Bolingbrook High School	100	3	19	24	25	29	35	
	Top 5 Times: 1:25:27.3		·						
5	Amos Alonzo Stagg	116	17	18	23	26	32	34	37
	Top 5 Times: 1:26:36.4								
6	Homewood FLossmoor	177	31	33	36	38	39		
	Top 5 Times: 1:35:33.7								

SWSC (Lockport)

October 13, 2018

Results @ www.raceresultsplus.com River City Race Management

Overall Finish List - Boys

Boys Varsity

				· ·				
O'All Place	Adj Score	Bib No	Name	Team	Time	Pace	Year	
1	1	503	Brett Gardner	Lincoln-Way East	14:57.6	4:59/M	jr	
2	2	462	Jared Kreis	Lincoln-Way Central HS	14:59.4	5:00/M	jr	
3	3	655	Will Giblin	Sandburg	15:26.9	5:09/M	jr	
4	4	405	Tyler Cushing	Bolingbrook High School	15:27.6	5:09/M	jr	
, 5	5	654	Ben Giblin	Sandburg	15:30.0	5:10/M	jr	
6	6	625	Donovan Paske	Lockport Twp. High School	15:45.3	5:15/M	sr	
7	7	456	Andrew Englert	Lincoln-Way Central HS	15:54.4	5:18/M	sr	
8	8	679	Sam Rodriguez	Sandburg	16:00.2	5:20/M	jr	
9	9	533	Aj Pulido	Lincoln-Way East	16:12.5	5:24/M	sr	
10	10	641	Nicolas Calderon	Sandburg	16:15.0	5:25/M	sr	
11	11	610	Jacob Hinchley	Lockport Twp. High School	16:15.0	5:25/M	jr	
12	12	624	Aidan Pajeau	Lockport Twp. High School	16:20.1	5:27/M	jr	
13	. 13	695	Benjamin Walter	Sandburg	16:22.5	5:27/M	sr	
14	14	615	Alexander Kistinger	Lockport Twp. High School	16:22.8	5:27/M	sr	
15	15	627	Marc Schelli	Lockport Twp. High School	16:23.6	5:28/M	sr	
16	16	604	Brenden Diamond	Lockport Twp. High School	16:24.3	5:28/M	jr	
17	17	422	Jacob Fritz	Bradley	16:25.4	5:28/M		
18	18	650	Connor Devlin	Sandburg	16:28.2	5:29/M	sr	
19	19	671	Ian McGrath	Sandburg	16:29.2	5:30/M	jr	
20 ·	20	583	Jon Stiglic	Lincoln-Way West	16:34.4	5:31/M	sr	
21	21	400	Grant Wright	Amos Alonzo Stagg	16:39.3	5:33/M	sr	
22	22	739	Jack Ballard	Victor J. Andrew	16:39.5	5:33/M	jr	

23	23	374	Brendan Conroy	Amos Alonzo Stagg	16:49.0 5:36/M	sr
24	24	453	Jackson Burriss	Lincoln-Way Central HS	16:49.5 5:36/M	sr
25	25	421	Grayson Gonski	Bradley	16:55.0 5:38/M	
26	26	574	William Motto	Lincoln-Way West	16:58.8 5:39/M	sr
27	27	429	Brendan Dalcanton	Bradley	16:59.1 5:40/M	
28	28	569	Nolan Krol	Lincoln-Way West	16:59.9 5:40/M	jr
29	29	755	Jacob Malinoff	Victor J. Andrew	17:00.1 5:40/M	jr
30	30	474	Caden Simone	Lincoln-Way Central HS	17:01.8 5:40/M	fr
31	31	412	Prue Thomas	Bolingbrook High School	17:02.4 5:41/M	sr
32	32	580	Bobby Ryan	Lincoln-Way West	17:02.4 5:41/M	SO .
33	33	770	Kyle Sadowski	Victor J. Andrew	17:02.9 5:41/M	sr
34	34	416	Kellen Saindon	Bradley	17:12.5 5:44/M	
35	35	455	Lucas Dion	Lincoln-Way Central HS	17:16.7 5:45/M	jr
36	36	628	Josh Scholl	Lockport Twp. High School	17:17.4 5:46/M	jr
37	37	511	Cam Kavanaugh	Lincoln-Way East	17:21.7 5:47/M	jr
38	38	423	Boston Brooks	Bradley	17:22.1 5:47/M	
39	39	510	Jake Heimlich	Lincoln-Way East	17:25.9 5:48/M	sr
40	40	420	Noah Kuxmann	Bradley	17:27.6 5:49/M	
41	. 41	389	Aidan O'Leary	Amos Alonzo Stagg	17:30.6 5:50/M	jr
42	42	413	Brett Wasick	Bolingbrook High School	17:32.9 5:51/M	fr
43	43	414	Connor Wasick	Bolingbrook High School	17:34.7 5:51/M	fr
44	44	382	Colin Hobart	Amos Alonzo Stagg	17:36.3 5:52/M	jr
45	45	578	Jack Quinn	Lincoln-Way West	17:37.2 5:52/M	sr
46	46	469	Jay Parker	Lincoln-Way Central HS	17:38.3 5:53/M	so
47	47	480	Tom Arndt	Lincoln-Way East	17:42.6 5:54/M	sr
48	48	461	Erik Johnson	Lincoln-Way Central HS	17:45.7 5:55/M	jr
49	49	554	Ben Zinsky	Lincoln-Way East	17:47.7 5:56/M	jr
50	50	403	Jakob Cozzi	Bolingbrook High School	17:49.5 5:56/M	jr
51	51	546	Cam Taylor	Lincoln-Way East	17:51.4 5:57/M	sr
52	52	444	Justin Garcia	Homewood FLossmoor	17:52.6 5:57/M	sr
53	53	579	Nicholas Reyes	Lincoln-Way West	17:52.7 5:57/M	SO
54	54	721	Andre Colbert	Thornton	17:53.5 5:58/M	
55	55	399	Nick Tsiones	Amos Alonzo Stagg	18:01.0 6:00/M	jr
56	56	443	Julian Garcia	Homewood FLossmoor	18:04.3 6:01/M	sr
57	57	555	Jack Auchstetter	Lincoln-Way West	18:07.0 6:02/M	so
58	58	379	Christian Gambotz	Amos Alonzo Stagg	18:07.1 6:02/M	jr

٠

•

59	59	411	Kendall Scott	Bolingbrook High School	18:11.3 6:04/M	sr
60	60	757	Moe Maro	Victor J. Andrew	18:15.3 6:05/M	sr
61	61	769	Mike Ryan	Victor J. Andrew	18:28.7 6:09/M	sr
62	62	728	Dominic Gamez	Thornwood	18:36.2 6:12/M	jr
63	63	766	Tyler Owsianiak	Victor J. Andrew	18:45.3 6:15/M	sr
64	64	745	Ethan Gaughan	Victor J. Andrew	18:48.6 6:16/M	sr
65	65	451	Wyatt Shipman	Homewood FLossmoor	18:48.9 6:16/M	sr
66	66	731	Demir Ruffin	Thornwood	19:14.2 6:25/M	jr
67	67	730	Dante Miller	Thornwood	19:29.1 6:30/M	jr
68	68	716	Yordi Perez	Thornton	19:55.4 6:38/M	
69	69	718	Shane Watkins	Thornton	20:01.4 6:40/M	
70	(< 5)	710	Xzavier Neal	Thornridge	20:07.2 6:42/M	JR
71	70	365	Moe Abuasab	Amos Alonzo Stagg	20:07.6 6:42/M	sr
72	71	448	Matt Piotrowski	Homewood FLossmoor	20:10.2 6:43/M	sr
73	72	720	Brian Jordan	Thornton	20:17.4 6:46/M	•
74	73	719	Steven Daniels	Thornton	20:22.4 6:47/M	
75	74	445	Adam Kramer	Homewood FLossmoor	20:37.6 6:52/M	so
76	75	732	Nicholas Trimuel	Thornwood	21:20.2 7:07/M	jr
77	76	734	Nicholas Rucker	Thornwood	22:07.4 7:22/M	sr
78	(< 5)	701	Taofik Afolabi	Thornridge	22:33.8 7:31/M	SR
79	77	418	Logan Harrington	Bradley	23:04.9 7:41/M	
80	78	733	Ahmad Johnson	Thornwood	24:04.3 8:01/M	jr
81	79	735	Chaz Manuel	Thornwood	24:04.9 8:01/M	sr
82	(< 5)	714	Thomas Willis	Thornridge	25:43.0 8:34/M	JR
83	(< 5)	711	Willie Ross	Thornridge	29:46.0 9:55/M	SR

٠.

Overall Finish List - Boys

Open

I'All Place	Adj Score	Bib No	Name	Team	Time	Pace	Year
1	1	648	Tj Cosler	Sandburg	16:41.6	5:34/M	jr
2	2	686	Ed Slack	Sandburg	16:48.5	5:36/M	sr
3	3	689	Jeffrey Spaargaren	Sandburg	17:09.6	5:43/M	sr
4	4	593	Michael Barber	Lockport Twp. High School	17:18.6	5:46/M	jr
5	5	660	Diego A. Hernandez	Sandburg	17:35.3	5:52/M	jr
6	6	678	Brock Rice	Sandburg	17:42.5	5:54/M	fr

7	7	670	Kyle Mathas	Sandburg	17:46.4 5:55/M	sr
8	8	529	Joe Pasyk	Lincoln-Way East	17:47.2 5:56/M	jr
9	9	675	Colin Pearson	Sandburg	17:52.6 5:57/M	so
10	10	592	Kaelum Alvarez	Lockport Twp. High School	17:57.1 5:59/M	jr
11	(> 7)	651	Oliver Durkin	Sandburg	17:57.3 5:59/M	fr
12	11	576	Kyle Pearce	Lincoln-Way West	17:57.5 5:59/M	sr
13	(> 7)	677	Sean Pittacora	Sandburg	18:00.8 6:00/M	sr
14	(> 7)	691	Declan Tunney	Sandburg	18:01.3 6:00/M	fr
15	(> 7)	674	Christopher Pearson	Sandburg	18:07.6 6:02/M	sr
16	12	557	Francis Balquin	Lincoln-Way West	18:13.4 6:04/M	jr
17	(> 7)	658	Owen Harty	Sandburg	18:28.7 6:09/M	fr
18	13	520	Matt McCauley	Lincoln-Way East	18:29.3 6:10/M	jr
19	14	504	Noah Gehl	Lincoln-Way East	18:32.2 6:11/M	jr
20	(> 7)	653	Jackson Fornek	Sandburg	18:36.6 6:12/M	fr
21	15	612	Thomas Jesse	Lockport Twp. High School	18:41.3 6:14/M	jr
22	16 .	538	Kyle Rodriguez	Lincoln-Way East	18:41.3 6:14/M	jr
23	(> 7)	649	John Cunningham	Sandburg	18:42.5 6:14/M	sr
24	(> 7)	652	John Durkin	Sandburg	18:42.8 6:14/M	fr
25	(> 7)	639	Carson Bruce	Sandburg	18:43.8 6:14/M	jr
26	17	514	Ethan Lewandowski	Lincoln-Way East	18:44.3 6:15/M	jr
27	(> 7)	696	Noah White	Sandburg	18:45.3 6:15/M	so
28	(> 7)	661	Cameron Hester	Sandburg	18:46.0 6:15/M	fr
29	18	617	Collin Lippe	Lockport Twp. High School	18:46.2 6:15/M	so
30	19	476	Daniel Warren	Lincoln-Way Central HS	18:49.8 6:16/M	sr
31	(> 7)	687	Justin Small	Sandburg	18:52.7 6:17/M	fr
32	(> 7)	642	Matthew Carlson	Sandburg	18:53.2 6:18/M	sr
33	20	383	Calen Howley	Amos Alonzo Stagg	18:55.3 6:18/M	jr
34	(> 7)	643	Andrew Carollo	Sandburg	18:58.4 6:19/M	sr
35	21	518	Jake Mandernach	Lincoln-Way East	19:03.0 6:21/M	jr
36	22	381	Peter Gordan	Amos Alonzo Stagg	19:05.4 6:22/M	jr
37	23	553	Ryan Zawacki	Lincoln-Way East	19:07.2 6:22/M	sr
38	(> 7)	682	Mathew Sak	Sandburg	19:11.1 6:24/M	sr
39	(> 7)	685	Jonathan Slack	Sandburg	19:11.1 6:24/M	jr
40	(> 7)	486	Blake Carlson	Lincoln-Way East	19:12.3 6:24/M	fr
41	(> 7)	500	Luke Fitzgerald	Lincoln-Way East	19:12.8 6:24/M	sr
42	24	630	Colin Stapleton	Lockport Twp. High School	19:16.7 6:25/M	jr
43	25	460	Charlie Gillund	Lincoln-Way Central HS	19:17.8 6:26/M	jr
44	(> 7)	534	Joel Ravetto	Lincoln-Way East	19:20.3 6:27/M	jr
45	(> 7)	665	Sean Kirby	Sandburg	19:24.6 6:28/M	so
				•		

46	(> 7)	646	Marcelo Claure	Sandburg	19:25.5 6:28/M	sr
47	26	368	Kyle Barbalic	Amos Alonzo Stagg	19:27.2 6:29/M	sr
48	(> 7)	512	Matt Ketchen	Lincoln-Way East	19:29.4 6:30/M	sr
49	27	458	Matthew Flais	Lincoln-Way Central HS	19:29.5 6:30/M	jr
50	(> 7)	482	Jukian Bendy	Lincoln-Way East	19:30.9 6:30/M	sr
51	28	629	Russell Simmons	Lockport Twp. High School	19:32.2 6:31/M	sr
52	(> 7)	551	Lucas Waszak	Lincoln-Way East	19:32.8 6:31/M	sr
53	(> 7)	488	Mike Clarken	Lincoln-Way East	19:35.6 6:32/M	jr
54	(> 7)	524	Ethan Mills	Lincoln-Way East	19:36.7 6:32/M	so
55	29	743	James Duffy	Victor J. Andrew	19:38.4 6:33/M	jr
56	30	471	Kyle Roecker	Lincoln-Way Central HS	19:39.1 6:33/M	sr
57	(> 7)	666	Tim Kircher	Sandburg	19:40.3 6:33/M	fr
58	31	626	Noah Peake	Lockport Twp. High School	19:41.3 6:34/M	fr
59	32	370	Ethan Buckley	Amos Alonzo Stagg	19:44.2 6:35/M	sr
60	(>7)	499	Jacob Fisher	Lincoln-Way East	19:45.6 6:35/M	so
61	33	566	Jake Gryga	Lincoln-Way West	19:46.3 6:35/M	fr
62	34	391	Manav Patel	Amos Alonzo Stagg	19:48.1 6:36/M	jr
63	35	590	Dylan Williams	Lincoln-Way West	19:51.6 6:37/M	sr
64	36	586	Ethan Trost	Lincoln-Way West	19:52.3 6:37/M	sr
65	(> 7)	537	Ben Rodriguez	Lincoln-Way East	19:56.0 6:39/M	jr
66	(< 5)	406	Angel Gonzalez	Bolingbrook High School	19:57.1 6:39/M	jr
67	37	567	Nathaniel Knutson	Lincoln-Way West	19:58.3 6:39/M	so
68	(> 7)	508	Rob Hahn	Lincoln-Way East	20:02.8 6:41/M	fr
69	(> 7)	530	Rishi Patel	Lincoln-Way East	20:05.1 6:42/M	jr
70	(> 7)	664	Eric Kenes	Sandburg	20:05.2 6:42/M	sr
71	38	750	Nick Jreisat	Victor J. Andrew	20:06.5 6:42/M	fr
72	(> 7)	487	Rohan Chaudhary	Lincoln-Way East	20:07.7 6:42/M	so
73	(> 7)	699	Jake Karp	Sandburg	20:08.9 6:43/M	sr
74	39	572	Joey Martin	Lincoln-Way West	20:14.8 6:45/M	fr
75 ·	40	394	Nick Schab	Amos Alonzo Stagg	20:14.9 6:45/M	jŗ
76	(>7)	507	Chris Hahn	Lincoln-Way East	20:15.1 6:45/M	jr
77	(> 7)	532	Luke Pomes	Lincoln-Way East	20:19.4 6:46/M	so
78	(> 7)	618	Matas Mikuckas	Lockport Twp. High School	20:20.8 6:47/M	fr
79	(> 7)	591	Ryan Willis	Lincoln-Way West	20:21.6 6:47/M	fr
80	41	751	Brian Karstensen	Victor J. Andrew	20:22.7 6:47/M	jr
81	(> 7)	519	Zach Martino	Lincoln-Way East	20:24.2 6:48/M	so
82	42	390	Eddie Oh	Amos Alonzo Stagg	20:26.8 6:49/M	sr
83	(> 7)	506	Max Gilmore	Lincoln-Way East	20:27.1 6:49/M	sr

•

.

. .

84	43	467	Tyler McMahon	Lincoln-Way Central HS	20:31.5 6:50/M sr
85	(> 7)·	588	Cade Vetor	Lincoln-Way West	20:33.8 6:51/M sr
86	(> 7)	597	Joshua Boyd	Lockport Twp. High School	20:34.0 6:51/M jr
87	44	470	Luke Pearson	Lincoln-Way Central HS	20:37.0 6:52/M sr
88	(> 7)	584	Ryan Stripeik	Lincoln-Way West	20:40.2 6:53/M so
89	45	742	Sean Cuba	Victor J. Andrew	20:41.0 6:54/M so
90	(> 7)	497	Andrew Ernst	Lincoln-Way East	20:42.3 6:54/M so
91	(> 7)	700	William Kupczyk	Sandburg	20:42.5 6:54/M fr
.92	(> 7)	550	Nathan Wall	Lincoln-Way East	20:48.0 6:56/M fr
93	(< 5)	404	Michael Crespo	Bolingbrook High School	20:51.6 6:57/M jr
. 94	46	754	Matt Makowski	Victor J. Andrew	20:54.1 6:58/M jr
95	<u>(</u> > 7)	698	Raghav Bhan	Sandburg	20:55.8 6:58/M jr
96	(> 7)	681	Andrew Rohan	Sandburg	21:00.6 7:00/M jr
97	47	763	Ben Morrey	Victor J. Andrew	21:02.3 7:01/M fr
98	(> 7)	492	Henry Dilger	Lincoln-Way East	21:02.7 7:01/M jr
99	48	762	Brady Moore	Victor J. Andrew	21:03.0 7:01/M jr
100	(> 7)	481	Ryan Ball	Lincoln-Way East	21:03.0 7:01/M fr
O'All Place	Adj Score	Bib No	Name	Team	Time Pace Year
101	(> 7)	759	Brandyn Maza	Victor J. Andrew	21:05.7 7:02/M sr
102	(> 7)	598	Isaac Bratt	Lockport Twp. High School	21:12.2 7:04/M so
103	(> 7)	761	Ethan Mikulec	Victor J. Andrew	21:13.2 7:04/M jr
104	(> 7)	747	Ronnie Hamad	Victor J. Andrew	21:13.5 7:04/M jr
105	(> 7)	662	Jonah Hladish	Sandburg	21:16.1 7:05/M fr
106	(> 7)	552	Mesfin Zabrocki	Lincoln-Way East	21:19.1 7:06/M fr
107	(> 7)	765	Connor Owsianiak	Victor J. Andrew	21:19.5 7:06/M fr
108	(> 7)	663	Micah Hladish	Sandburg	21:21.6 7:07/M fr
109	(> 7)	545	Jared Streans	Lincoln-Way East	21:22.1 7:07/M fr
110	(> 7)	483	Payton Blachard	Lincoln-Way East	21:22.8 7:07/M so
111	(> 7)	484	Ian Blankenburg	Lincoln-Way East	21:25.2 7:08/M so
112	(> 7)	501	Anthony Flores	Lincoln-Way East	21:27.9 7:09/M so
113	(> 7)	547	Manny Tsoukatos	Lincoln-Way East	21:28.7 7:09/M fr
114	(> 7)	491	Drew Dendekker	Lincoln-Way East	21:28.7 7:09/M sr
115	(> 7)	478	Lashae Adelakun	Lincoln-Way East	21:30.3 7:10/M fr
116	(> 7)	581	Jake Ryan	Lincoln-Way West	21:31.1 7:10/M fr
117	(> 7)	773	Michael Teneyuque	Victor J. Andrew	21:32.4 7:11/M fr
118	(> 7)	517	Moneeb Malik	Lincoln-Way East	21:34.5 7:11/M sr
119	(< 5)	438	Aygeon Abner	Homewood FLossmoor	21:37.1 7:12/M fr
120	(> 7)	540	Joe Rusinak	Lincoln-Way East	21:38.3 7:13/M fr
121	(> 7)	366	Dave Albano	Amos Alonzo Stagg	21:38.8 7:13/M sr

122	(> 7)	563	Nolan Dynia	Lincoln-Way West	21:39.3 7:13/M	fr
123	(> 7)	392	Armando Ramirez	Amos Alonzo Stagg	21:40.4 7:13/M	sr
124	(> 7)	509	Joe Hauser	Lincoln-Way East	21:42.0 7:14/M	so
125 ′	(> 7)	515	Matt Logan	Lincoln-Way East	21:42.4 7:14/M	sr
126	(> 7)	644	Daniel Carroll	Sandburg	21:43.2 7:14/M	fr
127	(> 7)	570	Andrew Kwak	Lincoln-Way West	21:45.4 7:15/M	sr
128	(> 7)	692	Jonathan Vales	Sandburg	21:47.4 7:16/M	fr
129	(> 7)	764	Anthony Mulder	Victor J. Andrew	21:52.6 7:17/M	jr
130	(> 7)	548	Dan Vamvaskas	Lincoln-Way East	21:53.4 7:18/M	sr
131	49	477	Christian Woerner	Lincoln-Way Central HS	21:55.4 7:18/M	fr
132	(> 7)	694	Benjamin Williams	Sandburg	21:59.1 7:20/M	sr
133	(> 7)	526	Noah Mize	Lincoln-Way East	22:00.1 7:20/M	so
134	(> 7)	398	Devin Thielmann	Amos Alonzo Stagg	22:00.4 7:20/M	so
135	(> 7)	640	Gavin Burns	Sandburg	22:07.6 7:22/M	jr
136	(< 5)	424	David Chen	Bradley	22:12.6 7:24/M	
137	(> 7)	746	Jack Greaney	Victor J. Andrew	22:13.6 7:24/M	fr
138	(> 7)	558	Joshua Boswell	Lincoln-Way West	22:22.2 7:27/M	fr
139	(> 7)	498	Ben Evanoff	Lincoln-Way East	22:28.4 7:29/M	jr
140	(> 7)	539	Sam Roh	Lincoln-Way East	22:30.0 7:30/M	sr
141	(> 7)	·505	Tyler Gill	Lincoln-Way East	22:38.4 7:33/M	jr
142	(> 7)	622	Colin O'Hare	Lockport Twp. High School	22:41.2 7:34/M	fr
143	(> 7)	636	Areeb Abubaker	Sandburg	22:41.3 7:34/M	sr
144	(> 7)	657	Bryan Haenke	Sandburg	22:41.9 7:34/M	fr
145	(> 7)	495	Sawyer Eaton	Lincoln-Way East	22:46.8 7:35/M	so
146	(> 7)	752	Dave Laird	Victor J. Andrew	22:52.7 7:37/M	jr
147	(> 7) ·	774	Emmanuel Villalobos	Victor J. Andrew	22:52.7 7:37/M	fr
148	(> 7)	594	Ryan Bennett	Lockport Twp. High School	22:56.7 7:39/M	so
149	(> 7)	688	Nick Smolenski	Sandburg	22:58.0 7:39/M	fr
150	(> 7)	549	Trevor Vuillame	Lincoln-Way East	23:05.2 7:42/M	so
151	(> 7)	395	Grant Schuntz	Amos Alonzo Stagg	23:12.5 7:44/M	so
152	(> 7)	386	Christian Jennings	Amos Alonzo Stagg	23:22.1 7:47/M	fr
153	(> 7)	479	Matt Akin	Lincoln-Way East	23:22.2 7:47/M	so
154	(> 7)	680	Omari Rogers-Carney	Sandburg	23:22.4 7:47/M	fr
155	(> 7)	556	Kyle Auchstetter	Lincoln-Way West	23:27.1 7:49/M	sr
156	(> 7)	693	John Weiss	Sandburg	23:32.2 7:51/M	fr
157	(> 7)	373	Aidan Conroy	Amos Alonzo Stagg	23:45.0 7:55/M	fr
158	(> 7)	384	Manny Ibarra	Amos Alonzo Stagg	23:54.4 7:58/M	jr
159	(> 7)	602	Noah Colon	Lockport Twp. High School	24:00.3 8:00/M	jr
160	(< 5)	737	George Marshbanks	Thornwood	24:04.0 8:01/M	jr
			•			٠

161	(> 7)	472	Nathan Schickel	Lincoln-Way Central HS	24:16.0 8:05/M	sr
162	(< 5)	736	Jeremiah Ball	Thornwood	24:19.3 8:06/M	jr
163	(> 7)	573	Myles McClelland	Lincoln-Way West	24:43.6 8:14/M	fr
164	(> 7)	542	Jacob Shalabi	Lincoln-Way East	24:51.2 8:17/M	so
165	(> 7)	543	Abed Shukair	Lincoln-Way East	24:52.8 8:17/M	so
166	(> 7)	371	Nick Buralli	Amos Alonzo Stagg	24:56.4 8:19/M	so
167	(< 5)	437	Ayden Schroeder	Bradley	25:25.8 8:28/M	
168	(> 7)	525	Derek Milosovic	Lincoln-Way East	25:28.4 8:29/M	sr
169	(> 7)	375	Devin Conroy	Amos Alonzo Stagg	25:33.0 8:31/M	fr
170	(> 7)	489	Mitch Dahlstrom	Lincoln-Way East	26:00.1 8:40/M	so
171	(> 7)	465	Chris Martinez	Lincoln-Way Central HS	26:09.5 8:43/M	sr
172	(> 7)	697	Cameron Wiegel	Sandburg	26:44.0 8:55/M	fr
173	(> 7)	468	Zack Oostema	Lincoln-Way Central HS	26:59.2 9:00/M	fr
174	(> 7)	485	Cole Butterfield	Lincoln-Way East	27:07.2 9:02/M	fr



NEWS AND NOTES

Runner of the Week: Griffin Lehnhardt, Tommy Sieczkowski

IHSA Regional @Midlothian Meadows
Saturday, Oct. 20, 2018
High 40s/low 50s, very windy, mostly sunny

COACH'S COMMENTS:

We entered the IHSA Regional with the desire to challenge ourselves. We are ever focused on improving and we always seek challenges. The key to our growth lies in challenging comfort. So we went with a group of excited guys who wanted to race and challenge themselves on Saturday. We were a little disjointed with our race plan and that is my fault. Despite the wind, from the outset, we were blitzing to the front, completely unafraid of the competition. We talked about the "2nd lap" and the "2nd to last lap" on Friday. We would see where our initial boldness would take us over the next mile. Ismail Tineh went with two great runners through the 1200 but then let them go over the following 800 meters. It was a great initial commitment. He just needed to see it through. Griffin Lehnhardt was racing strong, shadowing 3rd place through 2 miles. Ahmed Alhayek continued his strong racing, always so reliable and tough. He doesn't make a big deal about it—he just goes out at grinds. Ian McGrath was racing strong in the chase pack, avoiding the initially overly fast pace and worked his way through. I just love Ian's attitude. He's had such a strong season and his work ethic and positive mentality is evident in everything he does. That character was present in this race and he kept working and was ever engaged. He took advantage of the opportunity to race in Regionals and worked until he was in our 4th position. Our guys raced tough and with excitement for the opportunity. We went for the win and fell a little short, but I was really proud of their attitudes. We were simply excited to race. This is exactly what we saw on Friday afternoon with our guys time trialing. It was phenomenal energy. Griffin Lehnhardt viewed the pressure of the race as a privilege. Tommy Sieczkowski was simply inspiring with his aggressiveness. TJ Cosler once again displayed relentless determination. Our young guys were enthusiastic and competitive. It's really exciting energy in that young group. I hope that never changes. In the meantime, they brought us tremendous energy and enthusiasm as we started our IHSA season.

We had some really, really positive things happen on Friday and Saturday and we also had some failings of our pillars of "Leading with Love" and "Out Teaming" people. The positives were clear with the nergy and positive mindset of our racers on Friday and Saturday. We also needed more people to take ownership and leadership over what our team was trying to accomplish. The bottom line is this: decide how you want to define this team and this season through your actions over the next two weeks. We have an amazing opportunity ahead of ourselves and we will define who we are and what our purpose is over the next few weeks. Time to take ownership of that definition.

CROWD SUPPORT: Need to rally crowd support and organize!

TIDBITS: >> Buca Di Beppo on Friday, 6:00. \$15/person. >> ALL 14 GUYS NEED TO BE READY TO RACE NEXT SATURDAY. THAT MEANS LITTLE THINGS (BRING UNIFORM/SPIKES) AND BIG THINGS (MENTALLY READY TO RIP AND STEP IN).

WHAT'S NEXT: IHSA Sectional at Midlothian Meadows. 11:00 race time.

Results:

1. Plainfield South—33 2. Sandburg—57 3. Plainfield No—94 4. Plainfield Ctrl—124 5. Shepard-132

5. Tineh	2:23-2:40/5:03-2:48/7:51-2:49/5:37/10:40-2:45/13:25-2:28/5:13	15:53
7. Lehnhardt	2:26-2:39/5:05-2:42/7:47-2:49/5:31/10:36-2:48/13:24-2:33/5:19	15:57
11. Alhayek	2:27-2:41/5:08-2:46/7:54-2:51/5:37/10:45-2:46/13:36-2:31/5:22	16:07
16. McGrath	2:28-2:41/5:09-2:46/7:55-2:52/5:38/10:47-2:54/13:41-2:35/5:29	16:16
18. Devlin	2:27-2:42/5:09-2:46/7:55-2:55/5:41/10:50-2:55/13:45-2:29/5:29	16:19
26. Walter	2:26-2:42/5:08-2:47/7:55-3:02/5:49/10:57-3:00/13:57-2:46/5:46	16:43
49. Slack	2:29-2:47/5:16-2:54/8:10-3:12/6:06/11:22-3:04/14:26-3:13/6:17	17:39

Time Trial—Friday late afternoon—wind, chilly, overcast.

1. Cosler	16:21
2. Sieczkowski	16:22
3. Marquardt	17:09
4. Molloy	17:15
5. Rice	17:16
6. Sak	17:39
7. Tunney	17:58
8. Pearson	17:57
9. Hauter	17:58
10. Chaundry	17:58
11. Harty	17:59
12. Fornek	18:03

"I was giving up. I would have given up—if a voice hadn't made itself heard in my heart. The voice said, "I will not die. I refuse it. I will make it through this nightmare. I will beat the odds, as great as they are. I have survived so far, miraculously. Now I will turn miracle in routine. The amazing will be seen every day. I will put in all the hard work necessary...I discovered at that moment that I have a fierce will to live...Some of us give up on life with only a resigned sigh. Others fight a little, then lose hope. Still others—and I am one of those—never give up. We fight and fight. We fight no matter the cost of battle, the losses we take, the improbability of success. We fight to the very end. It's not a question of courage. It's something constitutional, an inability to let go…"

--Life of Pi, Yann Martel

The Week Ahead:

Monday— 70 minutes on trails

Tuesday—Goal Pace workout with various pace work.

Wednesday—morning run 30 mins.; 30 mins afternoon.

Thursday—20 mins. 10 x strides. 10 mins.

Friday—Pre-meet. Buca di beppo at 6:00.

Saturday—bus time 8:30. Race time is 11:00. Bus time may adjust once we get info from Marist for Sectionals.

Illinois High School Association 2018 IHSA Class 3A XC Regional (Sandburg) Midlothian Meadows, Midlothian, IL Saturday, October 20, 2018

Varsity Boys (3.00 Miles)

(6 teams + 5 individuals to advance; q = qualifier)

Partly cloudy, chilly, 50 degrees Flat course, varied terrain, many turns

Place	Team	Score	Score Individual Points							
1.	Plainfield (South)	33	1,	3,	 6,	9,	14,	21,	28	a a
2.	Orland Park (Sandburg)	57	5,	7,	11,	16,	18,	26,	49	q
3.	Plainfield (North)	94	10,	19,	20,	22,	23,	25,	47	ġ
4.	Plainfield (Central)	124	13,	15,	29,	31,	36,	37,	38	q
5.	Palos Heights (Shepard)	132	8,	27,	30,	32,	35,	44,	46	q
6.	Bolingbrook (High School)	142	2,	17,	34,	41,	48,	54,	56	q
7.	Plainfield (East)	185	4,	12,	52,	58,	59,	61,	62	•
8.	Romeoville (High School)	196	24,	39,	40,	43,	50,	55,	57	
9.	Blue Island (Eisenhower)	224	33,	42,	45,	51,	53,	60,	0	•

Place	Pts	Name	Yr	Bib	Team	Time	Pace/M
1.		Christian Knowlton	Sr	235	Plainfield (South)	15:10.06	5:03.4
2.		Tyler Cushing	Jr		Bolingbrook (High School)	15:20,16	5:06.7
3.		Timmy Wade	Sr		Plainfield (South)	15:43.29	5:14.4
4.		Emmanuel Angomas	Sr		Plainfield (East)	15:46.53	5:15.5 q
5.	_	Ismail Tineh	So		Orland Park (Sandburg)	15:53.41	5:17.8
6.		James Sottosanto	Sr		Plainfield (South)	15:56.36	5:18.8
7.		Griffin Lehnhardt	So		Orland Park (Sandburg)	15:57.21	5:19.1
8.		Evan Jamrozy	Jr		Palos Heights (Shepard)	16:00.17	5:20.1
9.		William Lathrop	Sr		Plainfield (South)	16:03.46	5:21.2
10.		Matthew Thomas	Jr		Plainfield (North)	16:04.49	5:21.5
11.		Ahmed Alhayek	So		Orland Park (Sandburg)	16:07.02	
12.		Eduardo Cintron	Sr		Plainfield (East)	16:09.32	5:23.1 q
13.		Javy Garcia	Sr		Plainfield (Central)	16:12.27	5:24.1
14.		Austin Ivec	Sr		Plainfield (South)	16:12.60	5:24.2
15.		Jonathan Goetsch	Sr		Plainfield (Central)	16:13.78	5:24.6
16.		Ian McGrath	Jr		Orland Park (Sandburg)	16:16.81	5:25.6
17.		Prue Thomas	Sr		Bolingbrook (High School)	16:18.72	5:26.2
18.		Connor Devlin	Sr		Orland Park (Sandburg)	16:19.09	5:26.4
19.		Nick Lowe	Sr		Plainfield (North)	16:19.99	5:26.7
20.		Ryan Maseman	So		Plainfield (North)	16:24.20	5:28.1
21.		Jake Schoo	Jr		Plainfield (South)	16:26.02	5:28.7
22.		Patrick McManaman	Sr		Plainfield (North)	16:27.70	5:29.2
23.		Sean Curran	Jr		Plainfield (North)	16:30.90	5:30.3
24.		Manuel Buendia	Sr		Romeoville (High School)	16:37.93	5:32.6 q
25.		Jack Anderson	Sr		Plainfield (North)	16:38.22	5:32.7
26.		Ben Walter	Sr		Orland Park (Sandburg)	16:43.60	5:34.5
27.		Jackson Sima	Jr		Palos Heights (Shepard)	16:48.46	5:36.2
28.		Cody Gleim	Jr		Plainfield (South)	16:48.76	5:36.3
29.		Austin_Emrath	Jr		Plainfield (Central)	16:54.89	5:38.3
30.		James Greene	Jr		Palos Heights (Shepard)	16:56.25	5:38.7
31.		Dean Eubanks	Jr		Plainfield (Central)	16:59.21	5:39.7
32.		Dalvin Humphrey	Sr		Palos Heights (Shepard)	17:00.25	5:40.1
33.		Josiah Sianez	So		Blue Island (Eisenhower)	17:00.83	5:40.3 q
34.		Brett Wasick	Fr		Bolingbrook (High School)	17:02.13	5:40.7
35.		Miguel Mora	So		Palos Heights (Shepard)	17:03.66	5:41.2
36.		Tommy Adelmann	So		Plainfield (Central)	17:10.22	5:43.4
37.		Aaron Wyckoff	Fr		Plainfield (Central)	17:12.34	5:44.1
38.	38	Ryan Bonomo	Jr	203	Plainfield (Central)	17:15.46	5:45.2

39.	39 Eduardo Fulgencio	Sr	671	Romeoville (High School)	17:16.44	5:45.5 q
40.	40 Leo Perez	Jr		Romeoville (High School)	17:22.77	5:47.6
41.	41 Jakob Cozzi	Jr		Bolingbrook (High School)	17:27.66	5:49.2
42.	42 Jonathan Jacobo	So		Blue Island (Eisenhower)	17:29.48	5:49.8
43.	43 David Krupa	Sr	673	Romeoville (High School)	17:34.01	5:51.3
44.	44 Josh Kingzette	Jr	175	Palos Heights (Shepard)	17:35.17	5:51.7
45.	45 Ivan Garcia	So	104	Blue Island (Eisenhower)	17:35.52	5:51.8
46.	46 Marcin Czaja	Jr	172	Palos Heights (Shepard)	17:37.22	5:52.4
47.	47 Ian Morrison	So	261	Plainfield (North)	17:37.58	5:52.5
48.	48 Connor Wasick	Fr	123	Bolingbrook (High School)	17:39.18	5:53.1
49.	49 Eddie Slack	Sr	154	Orland Park (Sandburg)	17:39.63	5:53.2
50.	50 Chase Pruett	So	668	Romeoville (High School)	17:47.34	5:55.8
51.	51 Elder Trujillo	So	107	Blue Island (Eisenhower)	17:49.43	5:56.5
52.	52 Ismael Alvarado	Sr	288	Plainfield (East)	17:51.91	5:57.3
53.	53 Angel Estrada	Jr	101	Blue Island (Eisenhower)	17:54.38	5:58.1
54.	54 Joshua Beechler	Fr	120	Bolingbrook (High School)	17:57.70	5:59.2
55.	55 Josh Kamuda	So	667	Romeoville (High School)	17:58.08	5:59.4
56.	56 Kendall Scott	Jr	126	Bolingbrook (High School)	18:01.03	6:00.3
57.	57 Kevin Swarts	Sr	674	Romeoville (High School)	18:03.58	6:01.2
58.	58 Brendan Mason	Jr		Plainfield (East)	18:07.66	6:02.6
59.	59 Cale Majchrowski	Fr		Plainfield (East)	18:08.09	6:02.7
60.	60 Juan Martinez	Sr	109	Blue Island (Eisenhower)	18:08.50	6:02.8
61.	61 Michael Wuethrich	So		Plainfield (East)	18:10.13	6:03.4
62.	62 Tyler Wason	Sr	292	Plainfield (East)	18:22.76	6:07.6

Copyright (c) 2018, John R. O'Hara, All Rights Reserved

No part of this publication may be reproduced, distributed, transmitted or modified in any form or by any means including photocopying, recording, or other electronic, mechanical or digital method, without the prior written permission of the publisher and copyright holder. Please respect the privacy rights of the athletes, coaches, and teams listed above.



IHSA Sectional @Midlothian Meadows Saturday, Oct. 27, 2018 Perfect. 50, calm, overcast

COACH'S COMMENTS:

The race was a microcosm of who we are and who we can be this season. At the mile mark, we were a trophy team, potentially state champs. Then "things started going wrong," was the phrase I heard from Nico and others. This is very revealing to our mentality. It's a negative interpretation of what is going on in a race. Things didn't start to go wrong. You were just in a race. It's called racing. Competing. We aren't running a workout together, we are racing. We just folded. Ismail actually thought he did great in the end of the race. He didn't. He just looked at his teammates who folded far more than he did. We had four guys in the top 10 at the mile and all we needed to do was go hurt for it at that point. Plainfield South and Hinsdale Central both knew they were fighting for the final spot to state with 800 to go. Plainfield South picked up 11 spots (and their #1 was in 2nd, so that means their 2-5 picked up 11 passes in the final 800). Hinsdale Central picked up 23 spots in the final 800! They knew what was at stake and they went and hurt for it. We had given up at that point. The Giblins, who surprisingly didn't finish the way I always expect them to finish, and were actually passed in the final 800, put on :08 on Tineh, :10 on Calderon, :08 on Lehnhardt, :16 on Walter and :23 on Rodriguez. In 800 meters!

The race next week will not happen exactly as you envision it. There are so many variables and uncontrollables that your ultimate goals never play out movie style. The great thing about that is there is relief in that: let go of trying to desperately cling to the way you imagine it and be okay with it being uncertain. Control the controllables. But I would like to ask you this: are we really bold, are we really willing to love our team so much that we fight for them? Are we really willing to rattle cages and upset the status quo? Or do we just like to make t-shirts? We'll certainly find out this Saturday. Losers are the ones ready to lose. Be decisive and expect positive outcomes.

TIDBITS: >> Buca Di Beppo on Friday, Fan bus tba.

WHAT'S NEXT: IHSA State Meet, Detweiller Park. Bus leaves at 8:00 sharp.

Results:

1.DGS—69 2. DGN—86 3. Lyons—88 4. Sandburg—105 5. Hinsdale Ctrl—117 6. Plainfield C-120

11. B Giblin	2:204:46(6)7:2210:01(10)12:40	15:04
13. W Giblin	2:204:46(5)7:2210:02(12)12:42	15:05
23. Tineh	2:244:57(17)7:2910:10(20)12:54	15:23
29. Calderon	2:224:51(9)7:3010:13(24)13:04	15:33
32. Lehnhardt	2:224:55(16)7:3510:20(28)13:08	15:35
44. Walter	2:244:57(18)7:3610:23(32)13:15	15:48
51. Rodriguez	2:214:51(10)7:3610:20(30)13:16	15:55

Race Positions:

	1	2.0	2.5	Finish
B Giblin	6	10	9	11
W Giblin	5	12	13	13
Tineh	17	20	21	23
Calderon	9	24	28	29
Lehnhardt	16	28	33	32
Walter	18	32	40	44

Illinois High School Association 2018 IHSA Class 3A XC Sectional (Marist) Midlothian Meadows, Midlothian, IL Saturday, October 27, 2018

Varsity Boys (3.00 Miles)

(5 teams + 7 individuals to advance; q = qualifier)

Partly cloudy, chilly, 50 degrees Flat course, varied terrain, many turns

Place	Team	Score	Individual P			Points				
1.	Downers Grove (South)	69	6,		14,	17,	24,	25,	33	 q
2.	Downers Grove (North)	86	4,	5,	19,	26,	32,	34,	38	q
3.	LaGrange (Lyons)	88	10,	15,	16,	18,	29,	30,	65	q
4.	Orland Park (Sandburg)	105	11,	13,	22,	28,	31,	43,	50	q
5.	Hinsdale (Central)	117	7,	12,	21,	35,	42,	51,	58	q
6.	Plainfield (South)	120	2,	20,	23,	36,	39,	44,	69	7
7.	Berwyn-Cicero (Morton)	212	3,	40,	41,	57,	71,	104,	116	
8.	Plainfield (North)	266	46,	47,	52,	59,	62,	64,	87	
9.	Plainfield (Central)	295	45,	49,	60,	63,	78,	79,	91	
10.	Chicago (Brother Rice)	303	27,	48,	73,	75,	80,	92,	105	
11.	Oak Park (Fenwick)	343	53,	55,	72,	81,	82,	99,	111	
12.	Bolingbrook (High School)	347	1,	56,	86,	97,	107,	113,	115	
13.	Palos Heights (Shepard)	363	37,	67,	68,	90,	101,	112,	117	
14.	Chicago (Marist)	365	9,	74,	83,	93,	106,	108,	109	
15.	Palos Hills (Stagg)	388	54,	66,	76,	94,	98,	118,	123	
16.	Burbank (Reavis)	423	70,	77,	85,	95,	96,	102,	122	
17.	Oak Lawn (Community)	463	61,	84,	89,	110,	119,	120,	121	
18.	Chicago (Lindblom)	529	88,	100,	103,	114,	124,	125,	126	
19.	Blue Island (Eisenhower)	0	0,	0,	0,	0,	0,	0,	0	
20.	Maywood (Proviso East)	0	0,	0,	0,	0,	0,	0,	0	
21.	Oak Lawn (Richards)	0	0,	0,	0,	0,	0,	0,	0	
22.	Plainfield (East)	0	0,	0,	0,	0,	0,	0,	0	
23.	Romeoville (High School)	0	0,	0,	0,	0,	0,	0,	0	
24.	Summit (Argo)	0	0,	0,	0,	0,	0,	0,	0	
25.	Chicago (Curie)	0	0,	0,	0,	0,	0,	0,	0	

Place	Pts	Name	Yr	Bib	Team	Time	Pace/M
1.	1	Tyler Cushing	Jr	40	Bolingbrook (High School)	14:30.02	4:50.0 a
2.	2	Christian Knowlton	Sr		Plainfield (South)	14:35.94	4:52.0 q
3.	3	Guillermo Ibarra	Jr		Berwyn-Cicero (Morton)	14:38.76	4:52.9 q
4.	4	Matt Moravec	Sr	93	Downers Grove (North)	14:39.97	4:53.3
5.	5	Jack Roberts	Sr	95	Downers Grove (North)	14:41.18	4:53.7
6.	6	Eddie Siuda	Sr	121	Downers Grove (South)	14:51.28	4:57.1
7.	7	Matt Kusak	Sr	146	Hinsdale (Central)	14:59.77	4:59.9
8.	8	John Heneghan	Jr	112	Downers Grove (South)	15:00.15	5:00.0
9.	9	Thomas Leonard	Jr	464	Chicago (Marist)	15:00.53	5:00.2 q
10.	10	Owen Hays	So	170	LaGrange (Lyons)	15:01.32	5:00.4
11.	11	Ben Giblin	Jr	259	Orland Park (Sandburg)	15:04.35	5:01.5
12.	12	Piyush Mekla	So	143	Hinsdale (Central)	15:04.74	5:01.6
13.	13	Will Giblin	Jr	260	Orland Park (Sandburg)	15:05.98	5:02.0
14.	14	John Norris	Jr	114	Downers Grove (South)	15:06.46	5:02.2
15.	15	Jocqael Thorpe	So	173	LaGrange (Lyons)	15:07.78	5:02.6
16.	16	Drew Dilcher	Sr	175	LaGrange (Lyons)	15:08.87	5:03.0
17.	17	James Weigel	Sr	122	Downers Grove (South)	15:10.14	5:03.4
18.		Emmanuel Angomas	Sr	406	Plainfield (East)	15:11.59	5:03.9 q
19.	18	Sawyer Madell	So	171	LaGrange (Lyons)	15:12.23	5:04.1
20.	19	Trevor Murphy	Sr		Downers Grove (North)	15:15.71	5:05.2
21.	20	Timmy Wade	Sr		Plainfield (South)	15:17.19	
22.	21	Carter McCarroll	Jr		Hinsdale (Central)	15:17.75	5:05.9

23.	22 Ismail Tineh	۲-	200 0m3-md Panta (car II)	
24.		So	(5:07.8
		Sr		5:08.6
25.	, ,	Jr	(=====,	5:08.9
26.	J	Sr	23.23.44	5:09.8
27.		So	13.52.12	5:10.7
28.	27 Dan Spellman	Sr	0 (5:10.9
29.		Sr		5:11.2
30.	29 Jessie Lussier	Sr		5:11.4
31.	30 Ryan Bonfiglio	Sr	474 1 6 4 4	5:11.8
32.	31 Griffin Lehnhardt	So	2000 2 1 2 1 4 2 2 2 2	5:12.0
33.	32 Phillip Tipton	So	04.5	5:12.1
34.		Sr	440 0	5:12.9
35.	34 Michael Conkright	Sr	00.0	
36.	35 Alec Hill	Sr	13.33.23	5:13.1
37.	36 Austin Ivec	Sr		:13.4
38.	37 Evan Jamrozy	Jr	200 D-1 11 1 1 1 4-1	:13.5
39.	38 Karan Shetty	Fr		:14.0
40.	39 Jake Schoo	Jr	755 51-1-51 71 75	:14.4
41.	40 Pedro Ocampo	Sr	25.45.05	:14.6
42.	41 Anthony Munoz		3.44.13	:14.7
43.	42 Will Ricker	Sr S-	447 111	:15.0
44.	43 Ben Walter	Sr	270 0 3	:15.2
45.	44 William Lathrop	Sr	767 67 16 17 17 17 17 17 17 17 17 17 17 17 17 17	:16.2
46.	45 Jonathan Goetsch	Sr	13.43.55	:16.5
47.		Sr	15.50.10	:16.7
	46 Matthew Thomas	Jr	15.51.09	:17.2
48.	47 Ryan Maseman	So	10,00,00	:17.8
49.	48 Eddie Burke	So	13.34.03	:18.0
50.	49 Javy Garcia	Sr	' (centrus) 13.54.40 5	:18.2
51.	50 Sam Rodriguez	Jr	13,33,13 3	:18.4
52.	51 Mike Ward	\$r	13,33,36 3	:18.5
53.	52 Nick Lowe	Sr	13.30.63	:18.7
54.	53 Joseph Wermes	Sr	· (• ····= • ·)	:19.3
55.	54 Grant Wright	Sr	314 Palos Hills (Stagg) 15:58.39 5	:19.5
56.	55 Eric Janc	Sr	13,38,73 3	:19.6
57.	56 Prue Thomas	Sr	42 Bolingbrook (High School) 15:59.04 5	:19.7
58.	57 Kenneth Sandoval	Sr	28 Berwyn-Cicero (Morton) 16:00.04 5	:20.0
59.	58 Colby Revord	Fr	138 Hinsdale (Central) 16:01.13 5	:20.4
60.	59 Patrick McManaman	Sr	392 Plainfield (North) 16:02.17 5	:20.7
61.	60 Austin Emrath	Jr	774 N7 1 C1 71 /	:22.1
62.	61 Jadon Pirkl	So	202 Oak Lawn (Community) 16:07.60 5	:22.5
63.	62 Jack Anderson	Sr	200 D1-4-64-14 (N. 11)	:23.4
64.	63 Ryan Bonomo	Jr	220 Disinficial (Company)	:23.9
65.	64 Sean Curran	Jr	201 D1 = 2 = C2 = 2 = 2 = 2 = 2 = 2	:24.0
66.	65 Sean McDermott	Sr	477 1-6	24.3
67.	Manuel Buendia	Sr	400 Domesia 33 - (11: 1 1 - 1)	25.0
68.	66 Brendan Conroy	Sr	717 0-1 1477 / >	25.2
69.	Jonathan Garcia	Jr	102 Manufact (Barrell Barrell	25.9
70.	67 Jackson Sima	Jr	202 0-1	26.4
71.	David Olmos	So	225 0-1: 1 /2: 1	26.5
72.	68 James Greene	Jr.	200 5-3	27.1
73.	Dorian Gradzki	Jr	417 C	27.6
74.	69 Cody Gleim	Jr	354 B1=4-51 31 45	27.9
75.	70 Brandon Armendarez	So	FO Developed (D. 1.)	28.1
76.	71 Jonathan Garcia	Sr	33 Demons Cines (in	28.3
77.	72 Owen Filbin	Sr	220 Oak Baul, /E + + +	28.8
78.	73 Jimmy Maguire	Jr	447 Chi (D. 11	28.9
79.	74 Lucas Pennix	Sr	471 Chi (M + 1)	29.0
80.	75 Tommy Gleeson	Sr	AEC Chicago (Booth	
81.	76 Aidan O'Leary	Jr	207 Dalos USII- (C+)	30.2
82.	77 Eduardo Garcia	So	62 Dumbanta (D. 1.)	30.7
83.	78 Tommy Adelmann	So	222 D1-4-C4-14 /c	31.9
84.	79 Aaron Wyckoff	Fr	220 01-4-64-14 /6	32.0
85.	80 Mike Corcoran	So	AEQ Chianna (Durit	32.2
86.	81 Jared Wermes	Sr	241 Oak Dawle (F. 11)	32.4
			241 Oak Park (Fenwick) 16:37.69 5:	32.6

q

88. 83 Colin Tracy	,	87.	92	Chaic Baady	7		Only Bartle (B. 1995)		
89. Josiah Sianez So 33 Blue Island (Eisenhower) 16:41.48 5:33.6 99. 84 Michael Majcherek Sr 206 Oak Lawn (Community) 16:41.99 5:34.6 91. 85 Josue Lara Sr 66 Burbank (Reavis) 16:42.94 5:34.6 92. 86 Brett Wasick Fr 37 Bolingbrook (High School) 16:43.25 5:34.4 93. Carmilo Medina So 193 Maywood (Proviso East) 16:44.84 5:34.7 94. 87 Ryan Walczak Sr 394 Plainfield (North) 16:44.84 5:34.7 95. 88 Czar Carson Sr 440 Chicago (Lindblom) 16:50.33 5:36.8 96. 89 Angel Reyes Jr 197 Oak Lawn (Community) 16:51.30 5:37.1 97. 90 Josh Kingzette Jr 290 Palos Heights (Shepard) 16:51.75 5:37.2 98. 91 Dean Eubanks Jr 322 Plainfield (Central) 16:55.69 5:38.4 190. 93 Andres Castillo Sr 469 Chicago (Brother Rice) 16:55.69 5:38.6 191. 94 Nick Tsiones Jr 390 Palos Hills (Stagg) 16:55.67 5:38.6 192. Leo Esparza Fr 412 Summit (Argo) 16:57.55 5:39.2 193. Scott Beveridge So 414 Summit (Argo) 17:09.51 5:40.2 194. 95 Isaac Lunar Jr 58 Burbank (Reavis) 17:01.95 5:40.7 195. 96 Miguel Aguinaga Jr 57 Burbank (Reavis) 17:01.95 5:40.7 196. 97 Jakob Cozzi Jr 39 Bolingbrook (High School) 17:03.23 5:41.1 197. 98 Colin Hobart Jr 305 Palos Hills (Stagg) 17:04.08 5:41.4 198. 99 Joey Schultz So 238 Oak Park (Fenwick) 17:04.08 5:42.5 199. 100 Trevon Buchanan Jr 435 Chicago (Lindblom) 17:06.90 5:42.3 112. Eduardo Fulgencio Sr 436 Chicago (Marist) 17:10.99 5:43.7 113. 103 Jonathan Garcia Sr 436 Chicago (Marist) 17:10.99 5:43.7 114. 104 Aaron Delgado Sr 21 Berwyn-Cicero (Morton) 17:11.96 5:44.0 115. 105 Caleb Davis Jr 462 Chicago (Marist) 17:20.28 5:36.8 117. Jack Weiland Fr 224 Oak Lawn (Community) 17:30.8 5:51.8 128. 119 Trinidad Arteaga Sr 203 Oak Lawn (Community) 17:30.8 5:53.1 129. 110 Trinidad									
99. 84 Michael Majcherek 91. 85 Josue Lara 92. 86 Brett Wasick 93. Carmilo Medina 94. 87 Yayn Walczak 95. 88 Czar Carson 96. 89 Angel Reyes 97. 99 Josh Kingzette 97. 99 Josh Kingzette 98. 91 Dean Eubanks 99. 92 Harrison Morg 99. 92 Harrison Morg 100. 93 Andres Castillo 101. 94 Nick Tsiones 102. Leo Esparza 102. Leo Esparza 103. Scott Beveridge 103. Scott Beveridge 104. 95 Jisac Lunar 105. 96 Miguel Aguinaga 107. 58 Burbank (Reavis) 107. 98 Josh Kingzette 107. 98 Palos Hills (Stagg) 107. 98 Josh Kingzette 108. 99 Palos Hills (Stagg) 109. 91 Andres Castillo 109. 93 Andres Castillo 109. 94 Arrison Morg 109. 95 Jisac Lunar 107. 58 Burbank (Reavis) 109. 95 Jisac Lunar 109. 96 Miguel Aguinaga 107. 58 Burbank (Reavis) 107. 98 Olin Hobart 108. 99 Joey Schultz 109. 90 Joey Schultz 109. 109 Trevon Buchanan 109. 109 Trevon Buchanan 109. 109 Trevon Buchanan 109. 109 Miguel Mora 109 Joey Schultz 109 Joey Schults 109 Joey Joey Joey Joey Joey Joey Joey Joey									
91. 85 Josue Lara	•								
92. 86 Brett Wasick Fr 37 Bolingbrook (High School) 16:43.25 5:34.4 93. Carmilo Medina 5.193 Maywood (Proviso East) 16:44.84 5:34.9 94. 87 Ryan Walczak 5r 394 Plainfield (North) 16:54.68 5:34.4 95. 88 Czar Carson 5r 440 Chicago (Lindblom) 16:59.33 5:36.8 96. 89 Angel Reyes Jr 197 Oak Lawn (Community) 16:51.75 5:37.2 98. 91 Dean Eubanks Jr 332 Plainfield (Central) 16:51.65 5:37.2 99. 92 Harrison Morg. Jr 446 Chicago (Brother Rice) 16:55.69 5:38.4 100. 93 Andres Castillo 5r 469 Chicago (Marist) 16:55.67 5:38.6 101. 94 Nick Tsiones Jr 309 Palos Hills (Stagg) 16:56.63 5:38.9 102. Leo Esparza Fr 412 Summit (Argo) 17:00.57.55 5:39.2 103. Scott Beverldge 50 414 Summit (Argo) 17:00.57.55 5:39.2 104. 95 Isaac Lunar Jr 58 Burbank (Reavis) 17:00.57.55 5:40.2 105. 96 Miguel Aguinaga Jr 57 Burbank (Reavis) 17:00.53 5:41.1 106. 97 Jakob Cozzi Jr 309 Bolingbrook (High School) 17:03.61 5:41.5 109. 109 Trevon Buchanan Jr 435 Chicago (Lindblom) 17:04.08 5:41.5 109. 109 Trevon Buchanan Jr 435 Chicago (Lindblom) 17:06.90 5:42.5 111. 102 Alejandro Zambrano 17. 68 Burbank (Reavis) 17:07.61 5:42.5 111. 102 Alejandro Zambrano 17. 68 Burbank (Reavis) 17:09.79 5:43.2 111. 102 Alejandro Zambrano 17. 68 Burbank (Reavis) 17:09.79 5:43.2 111. 102 Alejandro Zambrano 17. 68 Burbank (Reavis) 17:09.79 5:43.2 111. 102 Alejandro Zambrano 17. 446 Chicago (Lindblom) 17:11.55 5:43.8 114. 108 Brendan Garcia 17. 446 Chicago (Marist) 17:11.99 5:44. 68 114. 109 Luke Hortsman 17. 462 Chicago (Marist) 17:11.62 8:45.4 117. 128 Deluke Hortsman 17. 463 Chicago (Marist) 17:11.62 8:45.4 117. 128 Deluke Hortsman 17. 463 Chicago (Marist) 17:11.62 8:45.4 117. 128 Chicago (Marist) 17:11.62 8:45.4 117. 128 Deluke Hortsman 17. 463 Chicago (Marist) 17:11.62 8:45.4 117. 128 Chicago (Marist) 17:11.62 8:45.4 117. 128 Deluke Hortsman 17. 463 Chicago (Marist) 17:11.62 8:45.4 117. 129. 118 Tennan Taylor 5. 429 Chicago (Lindblom) 17:11.62 8:53. 118 119 Josh Riband 18. 197 Connor Wasick 18. 19. 19. 19. 19. 19. 19. 19. 19. 19. 19								16:41.90	5:34.0
93. Carmilo Medina 94. 87 Ryan Walczak 95. 88 Czar Carson 96. 89 Angel Reyes 97. 99 Josh Kingzette 98. 91 Dean Eubanks 99. 92 Harrison Morg 99. 92 Harrison Morg 90. 93 Andres Castillo 910. 94 Nick Tsiones 910. 94 Nick Tsiones 910. 94 Nick Tsiones 910. 95 Nick Tsiones 910. 95 Nick Tsiones 910. 96 Niguel Aguinaga 910. 96 Niguel Aguinaga 910. 97 Niguel Aguinaga 910. 97 Niguel Aguinaga 910. 97 Niguel Aguinaga 910. 98 Ocyta Beveridge 910. 98 Niguel Aguinaga 910. 98 Niguel Aguinaga 910. 98 Niguel Aguinaga 910. 98 Colin Hobart 910. 98 Colin Hobart 910. 99 Niguel Aguinaga 910. 99 Niguel Aguinaga 910. 98 Niguel Aguinaga 910. 98 Niguel Aguinaga 910. 98 Colin Hobart 910. 98 Colin Hobart 910. 99 Niguel Aguinaga 910. 90 Niguel Ag								16:42.54	5:34.2
94. 87 Ryan Walczak 95. 88 Czar Carson 96. 89 Angel Reyes 96. 89 Angel Reyes 97. 99 Josh Kingzette 97. 99 Josh Kingzette 99. 92 Harrison Morg 99. 92 Harrison Morg 102 Harrison Morg 103 Andres Castillo 104 Nick Tsiones 105 Jana Scott Beveridge 106 So Miguel Aguinaga 107 The Start Lunar 107 So Miguel Aguinaga 108 Josh Cozzi 107 Jakob Cozzi 107 Josh Castillo 107 So Burbank (Reavis) 108 So So Halls 109 Josh Kingzette 107 So Burbank (Reavis) 108 Jana Scott Beveridge 108 So Halls (Stagg) 109 Sisaac Lunar 109 So Miguel Aguinaga 109 So Halls (Reavis) 109 Josh Kingzette 109 Josh Kingzette 109 Palos Heights (Shepard) 16:51.75 16:55.67 16:55.69 16:55.67 16:55.67 17:88.66 18:38.6 18:39 Cart Beveridge 180 Cart Beveridge 190 Mick Tsiones 191 Fo Miguel Aguinaga 192 So Halls (Argo) 193 Scott Beveridge 191 Josh Kingzette 192 Leo Esparza 193 Scott Beveridge 192 Mick Tsiones 194 Staac Lunar 195 So Miguel Aguinaga 195 Fo Burbank (Reavis) 17:09.55 17:09.55 17:09.55 17:09.55 17:09.55 17:09.55 17:09.55 17:09.55 17:09.55 17:09.55 17:09.55 17:09.76 17:09.76 17:09.76 17:09.76 17:09.76 17:09.76 17:09.76 17:09.77 17:09.77 17:09.77 17:09.78 17:09.78 17:09.78 17:09.78 17:09.78 17:09.78 17:09.78 17:09.78 17:09.78 17:09.78 17:09.78 17:09.78 17:09.78 17:09.78 17:09.78 17:09.78 17:09.78 17:09.78 17:09.78 17:09.78 17:09.78 17:09.78 17:09.78 17:09.78 17:09.78 17:09.78 17:09.78 17:09.78 17:09.78 17:09.78 17:09.78 17:09.78 17:09.78 17:09.78 17:09.78 17:09.78 17:09.78 17:09.78 17:09.78 17:09.78 17:09.78 17:09.78 17:09.78 17:09.78 17:09.78 17:09.78 17:09.78 17:09.78 17:09.78 17:09.78 17:09.78 17:09.78 17:09.78 17:09.78 17:09.78 17:09.78 17:09.78 17:09.78 17:09.78 17:09.78 17:09.78 17:09.78 17:09.78 17:09.78 17:09.78 17:09.78 17:09.78 17:09.78 17:09.78 17:09.78 17:09.78 17:09.78 17:09.78 17:09.78 17:09.78 17:09.78 17:09.78 17:09.78 17:09.78 17:09.78 17:09.78 17:09.78 17:09.78 17:09.78 17:09.78 17:09.78 17:09.78 17:09.78 17:09.78 17:09.78 17:09.78 17:09.78 17:09.78 17:09.78 17:09.78 17:09.78 17:09.78 17:09.78 17:09.78 17:09.78 17:09.78 17:09.78 17:09.7			86			37	Bolingbrook (High School)		
95. 88 Czar Carson								16:44.04	5:34.7
96. 89 Angel Reyes Jr 197 Oak Lawn (Community) 16:51.38 5:37.2 97. 99 Josh Kingzette Jr 290 Palos Heights (Shepard) 16:51.75 5:37.2 98. 91 Dean Eubanks Jr 332 Plainfield (Central) 16:54.68 5:38.2 190. 93 Andres Castillo 5r 469 Chicago (Brother Rice) 16:55.09 5:38.6 190. 94 Nick Tsiones Jr 309 Palos Hills (Stagg) 16:55.67 5:38.6 191. 94 Nick Tsiones Jr 309 Palos Hills (Stagg) 16:55.63 5:38.9 192. Leo Esparza Fr 412 Summit (Argo) 16:57.55 5:39.2 193. Scott Beveridge So 414 Summit (Argo) 17:90.51 5:40.2 194. 95 Isaac Lunar Jr 58 Burbank (Reavis) 17:90.51 5:40.2 195. 96 Miguel Aguinaga Jr 57 Burbank (Reavis) 17:90.51 5:40.2 196. 97 Jakob Cozzi Jr 39 Bolingbrook (High School) 17:03.61 5:41.2 197. 98 Colin Hobart Jr 305 Palos Hills (Stagg) 17:04.45 5:41.5 199. 100 Trevon Buchanan Jr 435 Chicago (Lindblom) 17:06.59 5:42.3 110. 191 Miguel Mora So 295 Palos Heights (Shepard) 112. Eduardo Fulgencio Sr 410 Romeoville (High School) 113. 103 Jonathan Garcia Sr 443 Chicago (Lindblom) 17:11.95 5:43.2 114. 194 Aaron Delgado Sr 21 Berwyn-Cicero (Morton) 17:11.96 5:44.8 115. 105 Alex MacFarlane Jr 446 Chicago (Marist) 17:10.99 5:43.1 118. 107 Connor Wasick Fr 244 Oak Lawn (Richards) 17:20.99 5:46.8 119. 108 Brendan Geary Fr 459 Chicago (Marist) 17:20.95 5:46.8 119. 108 Brendan Geary Fr 459 Chicago (Marist) 17:27.65 5:49.0 122. 111 Matthew Zuber Jr 235 Oak Park (Fenwick) 17:38.93 5:53.1 17:48.96 5:53.1 17:49.96 5:54.8 123. 112 Santana Garcia Fr 224 Oak Lawn (Richards) 17:27.65 5:49.0 125. 114 Brennan Taylor So 439 Chicago (Lindblom) 17:36.88 5:52.3 126. 117 Matt Pierce Sr 297 Palos Heights (Shepard) 17:38.94 5:53.6 127. 115 Kendall Scott Jr 41 Bolingbrook (High School) 17:44.69 5:54.8 129. 117 Matt Pierce Sr 297 Palos Heights (Shepard) 17:44.69 5:55.8 130. 118 Christian Gambotz Jr 480 Oak Lawn (Community) 17:45.96 5:55.8 131. 119 Jose Rios Jr 198 Oak Lawn (Community) 17:47.51 5:55.8 131. 119 Jose Rios Jr 198 Oak Lawn (Community) 17:47.51 5:55.8 133. 120 Gavin Hampton So 199 Oak Lawn (Community) 18:64.64 6:61.5				-				16:44.84	5:34.9
97. 90 Josh Kingzette Jr 290 Palos Heights (Shepard) 16:51.75 5:37.2 98. 91 Dean Eubanks Jr 332 Plainfield (Central) 16:54.68 5:38.2 100. 93 Andres Castillo Sr 469 Chicago (Marist) 16:55.09 5:38.4 101. 94 Nick Tsiones Jr 309 Palos Hills (Stagg) 16:55.67 5:38.4 101. 94 Nick Tsiones Jr 309 Palos Hills (Stagg) 16:55.65 5:38.9 102. Leo Esparza Fr 412 Summit (Argo) 16:57.55 5:39.2 103. Scott Beveridge So 414 Summit (Argo) 17:00.51 5:40.7 104. 95 Isaac Lunar Jr 58 Burbank (Reavis) 17:01.95 5:40.7 105. 96 Miguel Aguinaga Jr 57 Burbank (Reavis) 17:03.23 5:41.1 106. 97 Jakob Cozzi Jr 30 Bolingbrook (High School) 17:04.08 5:41.4 108. 99 Joey Schultz 109. 100 Trevon Buchanan Jr 435 Chicago (Lindblom) 17:04.45 5:41.5 109. 100 Trevon Buchanan Jr 435 Chicago (Lindblom) 17:07.61 5:42.5 111. 102 Alejandro Zambrano Sr 68 Burbank (Reavis) 17:09.70 5:43.2 112. Eduardo Fulgencio Sr 410 Romeoville (High School) 17:11.99 5:43.7 113. 103 Jonathan Garcia Sr 443 Chicago (Lindblom) 17:11.55 5:43.8 114. 104 Aaron Delgado Sr 21 Berwyn-Cicero (Morton) 17:11.55 5:44.6 115. 105 Alex MacFarlane Jr 462 Chicago (Marist) 17:20.29 5:46.8 119. 108 Brendan Geary Fr 499 Chicago (Marist) 17:20.29 5:46.8 119. 108 Brendan Geary Fr 499 Chicago (Marist) 17:20.29 5:46.8 119. 108 Brendan Geary Fr 499 Chicago (Marist) 17:20.29 5:46.8 110. 111 Trinidad Arteaga Sr 203 Oak Lawn (Richards) 17:35.35 5:51.8 125. 114 Brennan Taylor So 499 Chicago (Marist) 17:36.88 5:52.3 126. 117 Matt Pierce Sr 297 Palos Heights (Shepard) 17:44.59 5:54.8 17:44.69 5:54.8 17:44.69 5:54.7 17:44.69 5:54.8 17:44.69 5:55.7 17:45.96 5:55.3 131. 119 Jose Rios Jr 198 Oak Lawn (Community) 17:45.96 5:55.3 131. 119 Jose Rios Jr 198 Oak Lawn (Community) 17:47.51 5:55.8 132. 120 Gavin Hampton So 199 Oak Lawn (Community) 18:64.64 6:81.5								16:50.33	5:36.8
98. 91 Dean Eubanks Jr 332 Plainfield (Central) 16:54.68 5:38.2 99 92 Harrison Morg Jr 448 Chicago (Brother Rice) 16:55.67 5:38.6 100. 93 Andres Castillo Sr 469 Chicago (Marist) 16:55.67 5:38.6 101. 94 Nick Tsiones Jr 309 Palos Hills (Stagg) 16:56.63 5:38.9 102. Leo Esparza Fr 412 Summit (Argo) 16:57.55 5:39.2 103. Scott Beveridge So 414 Summit (Argo) 17:00.51 5:40.2 104. 95 Isaac Lunar Jr 58 Burbank (Reavis) 17:01.95 5:40.2 105. 96 Miguel Aguinaga Jr 57 Burbank (Reavis) 17:03.23 5:41.1 106. 97 Jakob Cozzi Jr 30 Bolingbrook (High School) 17:03.61 5:41.2 107. 98 Colin Hobart Jr 305 Palos Hills (Stagg) 17:04.08 5:41.5 107. 98 Colin Hobart Jr 305 Palos Hills (Stagg) 17:04.08 5:41.5 107. 98 Colin Hobart Jr 305 Palos Hills (Stagg) 17:04.08 5:41.5 11.1 102 Alejandro Zambrano Sr 68 Burbank (Reavis) 17:07.61. 95:42.3 111. 102 Alejandro Zambrano Sr 68 Burbank (Reavis) 17:09.70 5:43.7 111. 102 Alejandro Zambrano Sr 68 Burbank (Reavis) 17:09.70 5:43.7 112. Eduardo Fulgencio Sr 440 Romeoville (High School) 17:11.96 5:44.6 113. 103 Jonathan Garcia Sr 443 Chicago (Lindblom) 17:11.95 5:44.8 114. 104 Aaron Delgado Sr 21 Berwyn-Cicero (Morton) 17:11.96 5:44.8 116. 106 Caleb Davis Jr 462 Chicago (Marist) 17:16.28 5:44.8 117. Jack Weiland Fr 224 Oak Lawn (Richards) 17:20.29 5:46.5 117. Jack Weiland Fr 224 Oak Lawn (Richards) 17:24.66 5:48.0 119. 108 Brendan Geary Fr 459 Chicago (Marist) 17:24.65 5:48.0 119. 108 Brendan Geary Fr 459 Chicago (Marist) 17:24.66 5:48.0 119. 108 Brendan Geary Fr 459 Chicago (Marist) 17:24.66 5:54.0 122. 111 Matthew Zuber Jr 235 Oak Park (Fenwick) 17:33.35 5:51.8 125. 114 Brennan Taylor So 439 Chicago (Lindblom) 17:33.35 5:51.8 125. 114 Brennan Taylor So 439 Chicago (Lindblom) 17:44.09 5:54.7 128. 115 Kendall Scott Jr 41 Bolingbrook (High School) 17:44.09 5:54.7 128. 115 Kendall Scott Jr 41 Bolingbrook (High School) 17:44.09 5:54.7 128. 115 Kendall Scott Jr 41 Bolingbrook (High School) 17:45.06 5:55.0 130. 118 Christian Gambotz Jr 309 Palos Heights (Shepard) 17:45.06 5:55.0 130. 118 Christian Gambotz Jr				•				16:51.30	5:37.1
99. 92 Harrison Morg 100. 93 Andres Castillo 101. 94 Nick Tsiones 102. Leo Esparza 103. Scott Beveridge 104. 95 Isaac Lunar 105. 96 Miguel Aguinaga 107. 58 Burbank (Reavis) 108. 99 Joey Schultz 109. 109 Trevon Buchanan 109. 101 Miguel Mora 110. 101 Miguel Mora 111. 102 Alejandro Zambrano 112. Eduardo Fulgencio 113. 103 Jonathan Garcia 114. 104 Aaron Delgado 115. 105 Alex MacFarlane 116. 106 Caleb Davis 117. Jack Weiland 117. Jack Weiland 118. 107 Connor Wasick 119. 108 Brendan Geary 120. 120 Little Brendan Geary 121. 110 Trinidad Arteaga 122. 111 Matthew Zuber 123. 125 Chicago (Lindblom) 17: 30. 544. 8 17: 435 Chicago (Marist) 17: 445 Chicago (Marist) 17: 446 Chicago (Marist) 17: 448 Si-44. 8 17: 449 Chicago (Marist) 17: 440 Chicago (Marist) 17: 440 Chicago (Marist) 17: 448 Si-44. 8 148. 107 Connor Wasick 179. 104 Chicago (Marist) 179. 105 Chicago (Marist) 179. 106 Caleb Davis 179. 107 Chicago (Marist) 179. 108 Chicago (Marist) 179. 109. 109. 179. 179. 179. 179. 179. 179. 179. 17								16:51.75	5:37.2
100. 93 Andres Castillo 101. 94 Nick Tsiones 102. Leo Esparza 103. Scott Beveridge 104. 95 Isaac Lunar 105. 96 Miguel Aguinaga 106. 97 Jakob Cozzi 107. 98 Colin Hobart 108. 99 Joey Schultz 109. 109 Trevon Buchanan 109. 109 Teyon Buchanan 109. 101 Miguel Mora 110. 101 Miguel Mora 111. 102 Alejandro Zambrano 112. Eduardo Fulgencio 113. 103 Jonathan Garcia 114. 104 Aaron Delgado 115. 105 Alex MacFarlane 116. 106 Caleb Davis 117. Jack Weiland 117. Jack Weiland 118. 107 Connor Wasick 119. 109 Luke Hortsman 121. 110 Trinidad Arteaga 122. 111 Matthew Zuber 123. 112 Santana Garcia 124. 113 Joshua Beechler 125. 114 Brennan Taylor 126. 127 Mat Pierce 137. 128 Chicago (Lindblom) 17: 30. 28 Si-45. 4 107. 128 Chicago (Marist) 17: 463 Chicago (Marist) 17: 465 Chicago (Marist) 17: 466 Si-48. 2 17: 467 Chicago (Marist) 17: 468 Burbank (Reavis) 17: 467 Chicago (Marist) 17: 468 Chicago (Marist) 17: 469 Chicago (Marist) 17: 469 Chicago (Marist) 17: 469 Chicago (Marist) 17: 469 Chicago (Marist) 17: 460 Chicago (Marist) 17: 460 Chicago (Marist) 17: 463 Chicago (Marist) 17: 47: 47: 486 Si-48. 2 120. 109 Luke Hortsman 107. 463 Chicago (Marist) 17: 47: 486 Si-48. 2 120. 109 Luke Hortsman 108 Brendan Geary 109 Luke Hortsman 109 Capha Park (Fenwick) 17: 36. 28 Si-49. 4 120 Chicago (Marist) 17: 463 Chicago (Marist) 17: 463 Chicago (Marist) 17: 47: 465 Chicago (Marist) 17: 47: 466 Si-48. 2 120 Chicago (Marist) 17: 47: 465 Chicago (Marist) 17: 47: 466 Chicago (Marist) 17: 47: 467 Chicago (Marist) 17: 47: 468 Chicago (Marist) 17: 47: 469 Chicago (Maris								16:54.68	5:38.2
101. 94 Nick Tsiones						448	Chicago (Brother Rice)	16:55.09	5:38.4
102. Leo Esparza								16:55.67	5:38.6
103. Scott Beveridge So 414 Summit (Argo) 17:00.51 5:40.2 104. 95 Isaac Lunar Jr 58 Burbank (Reavis) 17:01.95 5:40.7 105. 96 Miguel Aguinaga Jr 57 Burbank (Reavis) 17:03.23 5:41.1 106. 97 Jakob Cozzi Jr 39 Bolingbrook (High School) 17:03.61 5:41.2 107. 98 Colin Hobart Jr 305 Palos Hills (Stagg) 17:04.08 5:41.4 108. 99 Joey Schultz So 238 Oak Park (Fenwick) 17:04.08 5:41.5 109. 100 Trevon Buchanan Jr 435 Chicago (Lindblom) 17:06.90 5:42.5 110. 101 Miguel Mora So 295 Palos Heights (Shepard) 17:07.61 5:42.5 111. 102 Alejandro Zambrano Sr 68 Burbank (Reavis) 17:09.70 5:43.2 112. Eduardo Fulgencio Sr 410 Romeoville (High School) 17:10.99 5:43.2 113. 103 Jonathan Garcia Sr 443 Chicago (Lindblom) 17:11.55 5:43.8 114. 104 Aaron Delgado Sr 21 Berwyn-Cicero (Morton) 17:11.96 5:44.0 115. 105 Alex MacFarlane Jr 446 Chicago (Brother Rice) 17:14.48 5:44.8 116. 106 Caleb Davis Jr 462 Chicago (Marist) 17:20.29 5:46.8 117. 108 Brendan Geary Fr 224 Oak Lawn (Richards) 17:20.29 5:46.8 119. 108 Brendan Geary Fr 459 Chicago (Marist) 17:24.63 5:48.0 120. 109 Luke Hortsman Jr 463 Chicago (Marist) 17:24.63 5:48.0 121. 110 Trinidad Arteaga Sr 203 Oak Lawn (Community) 17:30.28 5:50.1 122. 111 Matthew Zuber Jr 235 Oak Park (Fenwick) 17:38.94 5:53.1 123. 112 Santana Garcia Fr 285 Palos Heights (Shepard) 17:38.94 5:53.1 124. 113 Joshua Beechler Fr 35 Bolingbrook (High School) 17:38.94 5:53.1 125. 114 Brennan Taylor So 439 Chicago (Lindblom) 17:38.94 5:53.1 126. Anthony Cisneros Sr 425 Chicago (Curie) 17:44.06 5:53.4 127. 115 Kendall Scott Jr 41 Bolingbrook (High School) 17:44.09 5:54.7 128. 116 Veymer Ramos Sr 27 Berwyn-Cicero (Morton) 17:44.50 5:55.8 130. 118 Christian Gambotz Jr 303 Palos Hills (Stagg) 17:45.96 5:55.3 131. 119 Jose Rios Jr 198 Oak Lawn (Community) 17:47.51 5:55.8 131. 119 Jose Rios Jr 198 Oak Lawn (Community) 17:47.51 5:55.8 133. 120 Gavin Hampton So 199 Oak Lawn (Community) 17:47.51 5:55.8					Jr			16:56.63	5:38.9
104. 95 Isaac Lunar Jr 58 Burbank (Reavis) 17:01.95 5:40.7 105. 96 Miguel Aguinaga Jr 57 Burbank (Reavis) 17:03.23 5:41.1 106. 97 Jakob Cozzi Jr 39 Bolingbrook (High School) 17:03.61 5:41.2 107. 98 Colin Hobart Jr 305 Palos Hills (Stagg) 17:04.08 5:41.5 109. 100 Trevon Buchanan Jr 435 Chicago (Lindblom) 17:06.90 5:42.3 110. 101 Miguel Mora So 295 Palos Heights (Shepard) 17:07.61 5:42.5 111. 102 Alejandro Zambrano Sr 68 Burbank (Reavis) 17:09.70 5:43.2 112. Eduardo Fulgencio Sr 410 Romeoville (High School) 17:10.99 5:43.7 113. 103 Jonathan Garcia Sr 443 Chicago (Lindblom) 17:11.96 5:44.0 115. 105 Alex MacFarlane Jr 446 Chicago (Brother Rice) 17:14.48 5:44.8 116. 106 Caleb Davis Jr 462 Chicago (Marist) 17:20.29 5:46.8 118. 107 Connor Wasick Fr 38 Burbank (Reavis) 17:03.23 17:04.05 5:41.1 17:04.45 5:41.5 17:04.95 5:40.0 17:04.45 5:41.5 17:05.90 5:42.3 17:04.95 5:41.5 17:04.95 5:41.5 17:04.95 5:41.5 17:04.95 5:41.5 17:04.95 5:41.5 17:04.95 5:41.5 17:04.95 5:41.5 17:04.95 5:41.5 17:04.95 5:41.5 17:04.95 5:41.5 17:04.95 5:41.5 17:04.95 5:41.5 17:04.95 5:41.5 17:04.95 5:41.5 17:04.95 5:42.5 17:04.95 5:42.5 17:04.95 5:42.5 17:04.95 5:42.5 17:04.95 5:42.5 17:04.95 5:42.5 17:06.90 5:42.3 17:07.61 5:42.5 17:06.90 5:42.3 17:07.61 5:42.5 17:06.90 5:42.3 17:07.61 5:42.5 17:06.90 5:42.3 17:07.61 5:42.5 17:06.90 5:42.3 17:06.90 5:42.3 17:07.61 5:42.5 17:06.90 5:42.3 17:07.61 5:42.5 17:06.90 5:42.3 17:07.61 5:42.5 17:06.90 5:42.3 17:07.61 5:42.5 17:06.90 5:42.3 17:07.61 5:42.5 17:06.90 5:42.3 17:07.61 5:42.5 17:06.90 5:42.3 17:07.61 5:42.5 17:06.90 5:42.3 17:07.61 5:42.5 17:06.90 5:42.3 17:07.61 5:42.5 17:06.90 5:42.3 17:07.61 9:42.5 17:06.90 5:42.3 17:06.90 5:42.3 17:06.90 5:42.3 17:06.90 5:42.3 17:06.90 5:42.3 17:06.90 5:42.3 17:06.90 5:42.3 17:06.90 5:42.3 17:06.90 5:42.3 17:06.90 5:42.3 17:06.90 5:42.3 17:06.90 5:42.3 17:06.90 5:42.3 17:06.90 5:42.3 17:06.90 5:42.3 17:06.90 5:42.3 17:06.90 5:42.3 17:06.90 5:42.3 17:06				•	Fr	412	Summit (Argo)	16:57.55	5:39.2
105. 96 Miguel Aguinaga 106. 97 Jakob Cozzi 107					So			17:00.51	5:40.2
106. 97 Jakob Cozzi Jr 39 Bolingbrook (High School) 17:03.61 5:41.2 107. 98 Colin Hobart Jr 305 Palos Hills (Stagg) 17:04.08 5:41.4 108. 99 Joey Schultz So 238 Oak Park (Fenwick) 17:04.08 5:41.4 109. 100 Trevon Buchanan Jr 435 Chicago (Lindblom) 17:06.09 5:42.3 110. 101 Miguel Mora So 295 Palos Heights (Shepard) 17:07.61 5:42.5 111. 102 Alejandro Zambrano Sr 68 Burbank (Reavis) 17:09.70 5:43.2 112. Eduardo Fulgencio Sr 410 Romeoville (High School) 17:10.99 5:43.2 113. 103 Jonathan Garcia Sr 441 Chicago (Lindblom) 17:11.96 5:44.0 115. 105 Alex MacFarlane Jr 446 Chicago (Brother Rice) 17:11.96 5:44.0 115. 105 Alex MacFarlane Jr 446 Chicago (Brother Rice) 17:14.48 5:44.8 116. 106 Caleb Davis Jr 462 Chicago (Marist) 17:20.29 5:44.0 117. Jack Weiland Fr 240 k Lawn (Jr	58	Burbank (Reavis)	17:01.95	5:40.7
106. 97 Jakob Cozzi Jr 39 Bolingbrook (High School) 17:03.61 5:41.2 107. 98 Colin Hobart Jr 305 Palos Hills (Stagg) 17:04.08 5:41.2 108. 99 Joey Schultz So 238 Oak Park (Fenwick) 17:04.45 5:41.5 109. 100 Trevon Buchanan Jr 435 Chicago (Lindblom) 17:06.99 5:42.3 110. 101 Miguel Mora So 295 Palos Heights (Shepard) 17:07.61 5:42.5 111. 102 Alejandro Zambrano Sr 68 Burbank (Reavis) 17:09.70 5:43.2 112. Eduardo Fulgencio Sr 410 Romeoville (High School) 17:10.99 5:43.2 113. 103 Jonathan Garcia Sr 441 Chicago (Lindblom) 17:11.96 5:44.0 114. 104 Aaron Delgado Sr 21 Berwyn-Cicero (Morton) 17:11.96 5:44.0 115. 105 Alex MacFarlane Jr 446 Chicago (Brother Rice) 17:14.48 5:44.8 116. 106 Caleb Davis Jr 462 Chicago (Marist) 17:20.29 5:44.8 117. Jack Weiland Fr 224 Oak Lawn (R					Jr	57	Burbank (Reavis)	17:03.23	5:41.1
107. 98 Colin Hobart Jr 305 Palos Hills (Stagg) 17:04.08 5:41.4 108. 99 Joey Schultz So 238 Oak Park (Fenwick) 17:04.45 5:41.5 109. 100 Trevon Buchanan Jr 435 Chicago (Lindblom) 17:06.99 5:42.3 110. 101 Miguel Mora So 295 Palos Heights (Shepard) 17:07.61 5:42.5 111. 102 Alejandro Zambrano Sr 68 Burbank (Reavis) 17:09.70 5:43.2 112. Eduardo Fulgencio Sr 410 Romeoville (High School) 17:10.99 5:43.7 113. 103 Jonathan Garcia Sr 443 Chicago (Lindblom) 17:11.55 5:43.8 114. 104 Aaron Delgado Sr 21 Berwyn-Cicero (Morton) 17:11.96 5:44.0 115. 105 Alex MacFarlane Jr 446 Chicago (Brother Rice) 17:14.48 5:44.8 116. 106 Caleb Davis Jr 462 Chicago (Marist) 17:16.28 5:45.4 117. Jack Weiland Fr 224 Oak Lawn (Richards) 17:20.29 5:46.8 118. 107 Connor Wasick Fr 38 Bolingbrook (High School) 17:24.66 5:48.0 119. 108 Brendan Geary Fr 459 Chicago (Marist) 17:24.63 5:49.0 120. 109 Luke Hortsman Jr 463 Chicago (Marist) 17:30.28 5:50.1		106.	97	Jakob Cozzi	Jr	39	Bolingbrook (High School)		
108. 99 Joey Schultz So 238 Oak Park (Fenwick) 17:04.45 5:41.5 109. 100 Trevon Buchanan Jr 435 Chicago (Lindblom) 17:06.90 5:42.3 110. 101 Miguel Mora So 295 Palos Heights (Shepard) 17:07.61 5:42.3 111. 102 Alejandro Zambrano Sr 68 Burbank (Reavis) 17:09.70 5:43.2 112. Eduardo Fulgencio Sr 410 Romeoville (High School) 17:10.99 5:43.2 113. 103 Jonathan Garcia Sr 443 Chicago (Lindblom) 17:11.55 5:43.8 114. 104 Aaron Delgado Sr 21 Berwyn-Cicero (Morton) 17:11.96 5:44.0 115. 105 Alex MacFarlane Jr 446 Chicago (Brother Rice) 17:14.48 5:44.0 117. Jack Weiland Fr 224 Oak Lawn (Richards) 17:20.29 5:46.8 118. 107 Connor Wasick Fr 38 Bolingbrook (High School) 17:24.66 5:48.0 119. 108 Brendan Geary Fr 459 Chicago (Marist) 17:24.63 5:48.0 120. 109 Luke Hortsman Jr 463 Chicago (Marist) 17:30.28 5:59.1 121. 110 Trinidad Arteaga Sr 203 Oak Lawn (Community) 17:35.35 5:55.1 122. 111 Matthew Zuber Jr 235 Oak Park (Fenwick) 17:36.88 5:52.3		107.	98	Colin Hobart	Jr				
110. 101 Miguel Mora 111. 102 Alejandro Zambrano 112. Eduardo Fulgencio 113. 103 Jonathan Garcia 114. 104 Aaron Delgado 115. 105 Alex MacFarlane 116. 106 Caleb Davis 117. Jack Weiland 117. Jack Weiland 119. 108 Brendan Geary 119. 108 Brendan Geary 110. 109 Luke Hortsman 111. 109 Trinidad Arteaga 112. 110 Trinidad Arteaga 112. 111 Matthew Zuber 112. 112 Santana Garcia 113. 103 Jonathan Garcia 114. 104 Aaron Delgado 115. 105 Alex MacFarlane 116. 106 Caleb Davis 117. Jack Weiland 118. 107 Connor Wasick 119. 108 Brendan Geary 110. 109 Luke Hortsman 111. 100 Fr. 224 Oak Lawn (Richards) 111. 110 Trinidad Arteaga 112. 110 Trinidad Arteaga 113. 105 Cake Weiland 114. 105 Chicago (Marist) 115. 105 Alex MacFarlane 117. 463 Chicago (Marist) 117. 24. 66 5:48. 6 119. 108 Brendan Geary 110 Lind Brendan Geary 111. 100 Fr. 235 Oak Park (Fenwick) 111. 112. 113 Joshua Beechler 112. 114 Brennan Taylor 115 Sepalos Heights (Shepard) 117: 36. 88 5: 52. 3 118 Joshua Beechler 119. 36 Shingbrook (High School) 117: 38. 94 5: 53. 6 127. 115 Kendall Scott 119. 116 Veymer Ramos 110 Sr 443 Chicago (Lurie) 110 Ade Chicago (Marist) 111. 110 Trinidad Arteaga 111. 110 Trinidad Arteaga 112. 111 Brennan Taylor 113. 114 Bolingbrook (High School) 115. 115 Kendall Scott 119. 119 Jose Rios 119. 119 Oak Lawn (Community) 110 Trinidad Arteaga 111. 111 Soe Rios 112. 112 Gavin Hampton 112. 123 Oak Lawn (Community) 113. 130 Gavin Hampton 114. 124. 131 Joshua Beerler 115. 125. 124 Brennan Taylor 126. 127. 128. 126 Gavin Hampton 127. 128. 128. 128. 128. 128. 128. 128. 128					So	238	Oak Park (Fenwick)	17:04.45	
110. 101 Miguel Mora So 295 Palos Heights (Shepard) 17:07.61 5:42.5 111. 102 Alejandro Zambrano Sr 68 Burbank (Reavis) 17:09.70 5:43.2 112. Eduardo Fulgencio Sr 410 Romeoville (High School) 17:10.99 5:43.2 113. 103 Jonathan Garcia Sr 443 Chicago (Lindblom) 17:11.96 5:44.0 114. 104 Aaron Delgado Sr 21 Berwyn-Cicero (Morton) 17:11.96 5:44.0 115. 105 Alex MacFarlane Jr 446 Chicago (Brother Rice) 17:14.48 5:44.8 116. 106 Caleb Davis Jr 462 Chicago (Marist) 17:20.29 5:46.8 117. Jack Weiland Fr 224 Oak Lawn (Richards) 17:20.29 5:46.8 118. 107 Connor Wasick Fr 38 Bolingbrook (High School) 17:24.06 5:48.0 119. 108 Brendan Geary Fr 459 Chicago (Marist) 17:24.05 5:48.0 120. 109 Luke Hortsman Jr 463 Chicago (Marist) 17:24.05 5:49.0 121. 110 Trinidad Arteaga Sr 203 Oak Lawn (Community) 17:30.28 5:50.1 122. 111 Matthew Zuber Jr 235 Oak Park (Fenwick)		109.	100	Trevon Buchanan	Jr			17:06.90	
111. 102 Alejandro Zambrano Sr 68 Burbank (Reavis) 17:09.70 5:43.2 112. Eduardo Fulgencio Sr 410 Romeoville (High School) 17:10.99 5:43.7 113. 103 Jonathan Garcia Sr 443 Chicago (Lindblom) 17:11.55 5:43.8 114. 104 Aaron Delgado Sr 21 Berwyn-Cicero (Morton) 17:11.96 5:44.0 115. 105 Alex MacFarlane Jr 446 Chicago (Brother Rice) 17:14.48 5:44.8 116. 106 Caleb Davis Jr 462 Chicago (Marist) 17:16.28 5:45.4 117. Jack Weiland Fr 224 Oak Lawn (Richards) 17:20.29 5:46.8 118. 107 Connor Wasick Fr 38 Bolingbrook (High School) 17:24.06 5:48.0 119. 108 Brendan Geary Fr 459 Chicago (Marist) 17:27.05 5:49.0 120. 109 Luke Hortsman Jr 463 Chicago (Marist) 17:27.05 5:49.0 121. 110 Trinidad Arteaga Sr 203 Oak Lawn (Community) 17:35.35 5:51.8 122. 111 Matthew Zuber Jr 235 Oak Park (Fenwick) 17:35.35 5:51.8 123. 112 Santana Garcia Fr 285 Palos Heights (Shepard) 17:36.88 5:52.3 124. 113 Joshua Beechler Fr 35 Bolingbrook (High School) 17:38.94 5:53.0 125. 114 Brennan Taylor So 439 Chicago (Curie) 17:40.06 5:53.4 126. Anthony Cisneros Sr 425 Chicag		110.	101	Miguel Mora	So				
112. Eduardo Fulgencio Sr 410 Romeoville (High School) 17:10.99 5:3.7 113. 103 Jonathan Garcia Sr 443 Chicago (Lindblom) 17:11.55 5:43.8 114. 104 Aaron Delgado Sr 21 Berwyn-Cicero (Morton) 17:11.96 5:44.0 115. 105 Alex MacFarlane Jr 446 Chicago (Brother Rice) 17:14.48 5:44.8 116. 106 Caleb Davis Jr 462 Chicago (Marist) 17:20.29 5:46.8 117. Jack Weiland Fr 224 Oak Lawn (Richards) 17:20.29 5:46.8 118. 107 Connor Wasick Fr 38 Bolingbrook (High School) 17:24.06 5:48.0 119. 108 Brendan Geary Fr 459 Chicago (Marist) 17:24.63 5:48.2 120. 109 Luke Hortsman Jr 463 Chicago (Marist) 17:27.05 5:49.0 121. 110 Trinidad Arteaga Sr 203 Oak Lawn (Community) 17:30.28 5:50.1 122. 111 Matthew Zuber Jr 235 Oak Park (Fenwick) 17:35.35 5:51.8 123. 112 Santana Garcia Fr 285 Palos Heights (Shepard) 17:38.94 5:53.0 125. 114 Brennan Taylor So 439 Chicago (Lindblom) 17:39.36 5:53.1 126. Anthony Cisneros Sr 425 Chicago (Curie) 17:40.06 5:53.4		111.	102	Alejandro Zambrano	Sr				
113. 103 Jonathan Garcia Sr 443 Chicago (Lindblom) 17:11.55 5:43.8 114. 104 Aaron Delgado Sr 21 Berwyn-Cicero (Morton) 17:11.96 5:44.0 115. 105 Alex MacFarlane Jr 446 Chicago (Brother Rice) 17:14.48 5:44.8 116. 106 Caleb Davis Jr 462 Chicago (Marist) 17:16.28 5:45.4 117. Jack Weiland Fr 224 Oak Lawn (Richards) 17:20.29 5:46.8 118. 107 Connor Wasick Fr 38 Bolingbrook (High School) 17:24.06 5:48.0 119. 108 Brendan Geary Fr 459 Chicago (Marist) 17:27.05 5:49.0 120. 109 Luke Hortsman Jr 463 Chicago (Marist) 17:27.05 5:49.0 121. 110 Trinidad Arteaga Sr 203 Oak Lawn (Community) 17:30.28 5:50.1 122. 111 Matthew Zuber Jr 235 Oak Park (Fenwick) 17:35.35 5:51.8 123. 112 Santana Garcia Fr 285 Palos Heights (Shepard) 17:36.88 5:52.3 124. 113 Joshua Beechler Fr 35 Bolingbrook (High School) 17:38.94 5:53.0 125. 114 Brennan Taylor So 439 Chicago (Lindblom) 17:39.36 5:53.1 126. Anthony Cisneros Sr 425 Chicago (Curie) 17:40.06 5:53.4 127. 115 Kendall Scott Jr 41 Bolingbrook (High School) 17:44.09 5:54.7 128. 116 Veymer Ramos Sr 27 Berwyn-Cicero (Morton) 17:44.50 5:55.8 130. 118 Christian Gambotz Jr 303 Palos Heights (Shepard) 17:45.05 5:55.0 130. 118 Christian Gambotz Jr 303 Palos Heights (Shepard) 17:45.05 5:55.3 131. 119 Jose Rios Jr 198 Oak Lawn (Community) 17:47.51 5:55.8 132. Louie Leahy Fr 223 Oak Lawn (Richards) 17:57.30 5:59.1 133. 120 Gavin Hampton So 199 Oak Lawn (Community) 18:04.64 6:01.5					Sr				
114. 104 Aaron Delgado Sr 21 Berwyn-Cicero (Morton) 17:11.96 5:44.0 115. 105 Alex MacFarlane Jr 446 Chicago (Brother Rice) 17:14.48 5:44.8 116. 106 Caleb Davis Jr 462 Chicago (Marist) 17:16.28 5:45.4 117. Jack Weiland Fr 224 Oak Lawn (Richards) 17:20.29 5:46.8 118. 107 Connor Wasick Fr 38 Bolingbrook (High School) 17:24.66 5:48.0 119. 108 Brendan Geary Fr 459 Chicago (Marist) 17:24.66 5:48.0 120. 109 Luke Hortsman Jr 463 Chicago (Marist) 17:27.05 5:49.0 121. 110 Trinidad Arteaga Sr 203 Oak Lawn (Community) 17:30.28 5:50.1 122. 111 Matthew Zuber Jr 235 Oak Park (Fenwick) 17:35.35 5:51.8 123. 112 Santana Garcia Fr 285 Palos Heights (Shepard) 17:36.88 5:52.3 124. 113 Joshua Beechler Fr 35 Bolingbrook (High School) 17:38.94 5:53.0 125. 114 Brennan Taylor So 439 Chicago (Curie) 17:40.06 5:53.1 126. Anthony Cisneros Sr 425 Chicago (Curie) <		113.			Sr				
115. 105 Alex MacFarlane Jr 446 Chicago (Brother Rice) 17:14.48 5:44.8 116. 106 Caleb Davis Jr 462 Chicago (Marist) 17:16.28 5:45.4 117. Jack Weiland Fr 224 Oak Lawn (Richards) 17:20.29 5:46.8 118. 107 Connor Wasick Fr 38 Bolingbrook (High School) 17:24.06 5:48.0 119. 108 Brendan Geary Fr 459 Chicago (Marist) 17:24.63 5:48.2 120. 109 Luke Hortsman Jr 463 Chicago (Marist) 17:27.05 5:49.0 121. 110 Trinidad Arteaga Sr 203 Oak Lawn (Community) 17:30.28 5:50.1 122. 111 Matthew Zuber Jr 235 Oak Park (Fenwick) 17:35.35 5:51.8 123. 112 Santana Garcia Fr 285 Palos Heights (Shepard) 17:36.88 5:52.3 124. 113 Joshua Beechler Fr 35 Bolingbrook (High School) 17:38.94 5:53.0 125. 114 Brennan Taylor So 439 Chicago (Lindblom) 17:39.36 5:53.1 126. Anthony Cisneros Sr 425 Chicago (Curie) 17:40.06 5:53.1 127. 115 Kendall Scott Jr 41 Bolingbrook (High School) 17:44.09 5:54.7 128. 116 Veymer Ramos Sr 27 Berwyn-Cicero (Morton) 17:45.05 5:55.0 130. 118 Christian Gambotz Jr 303 Palos Hills (Stagg) 17:45.05 5:55.3 131. 119 Jose Rios Jr 198 Oak Lawn (114.	104	Aaron Delgado	Sr				
116. 106 Caleb Davis Jr 462 Chicago (Marist) 17:16.28 5:45.4 117. Jack Weiland Fr 224 Oak Lawn (Richards) 17:20.29 5:46.8 118. 107 Connor Wasick Fr 38 Bolingbrook (High School) 17:24.06 5:48.0 119. 108 Brendan Geary Fr 459 Chicago (Marist) 17:24.63 5:48.2 120. 109 Luke Hortsman Jr 463 Chicago (Marist) 17:27.05 5:49.0 121. 110 Trinidad Arteaga Sr 203 Oak Lawn (Community) 17:30.28 5:50.1 122. 111 Matthew Zuber Jr 235 Oak Park (Fenwick) 17:35.35 5:51.8 123. 112 Santana Garcia Fr 285 Palos Heights (Shepard) 17:36.88 5:52.3 124. 113 Joshua Beechler Fr 35 Bolingbrook (High School) 17:38.94 5:53.0 125. 114 Brennan Taylor So 439 Chicago (Lindblom) 17:39.36 5:53.1 126. Anthony Cisneros Sr 425 Chicago (Curie) 17:40.06 5:53.4 127. 115 Kendall Scott Jr 41 Bolingbrook (High School) 17:44.09 5:54.7 128. 116 Veymer Ramos Sr 27 Berwyn-Cicero (Morton) 17:45.05 5:55.0 130. 118 Christian Gambotz Jr 303 Palos Hills (Stagg) 17:45.96 5:55.3 131. 119 Jose Rios Jr 198 Oak Lawn (Community) 17:47.51 5:55.8 132. Louie Leahy Fr 223 Oak Lawn (Richards)<					Jr				
117. Jack Weiland Fr 224 Oak Lawn (Richards) 17:20.29 5:46.8 118. 107 Connor Wasick Fr 38 Bolingbrook (High School) 17:24.06 5:48.0 119. 108 Brendan Geary Fr 459 Chicago (Marist) 17:24.63 5:48.2 120. 109 Luke Hortsman Jr 463 Chicago (Marist) 17:27.05 5:49.0 121. 110 Trinidad Arteaga Sr 203 Oak Lawn (Community) 17:30.28 5:50.1 122. 111 Matthew Zuber Jr 235 Oak Park (Fenwick) 17:35.35 5:51.8 123. 112 Santana Garcia Fr 285 Palos Heights (Shepard) 17:36.88 5:52.3 124. 113 Joshua Beechler Fr 35 Bolingbrook (High School) 17:38.94 5:53.0 125. 114 Brennan Taylor So 439 Chicago (Curie) 17:39.36 5:53.1 126. Anthony Cisneros Sr 425 Chicago (Curie) 17:40.06 5:53.4 127. 115 Kendall Scott Jr 41 Bolingbrook (High School) 17:44.99 5:54.7 128. 116 Veymer Ramos Sr 27 Berwyn-Cice		116.	106	Caleb Davis	Jr				
118. 107 Connor Wasick Fr 38 Bolingbrook (High School) 17:24.06 5:48.0 119. 108 Brendan Geary Fr 459 Chicago (Marist) 17:24.63 5:48.2 120. 109 Luke Hortsman Jr 463 Chicago (Marist) 17:27.05 5:49.0 121. 110 Trinidad Arteaga Sr 203 Oak Lawn (Community) 17:30.28 5:50.1 122. 111 Matthew Zuber Jr 235 Oak Park (Fenwick) 17:35.35 5:51.8 123. 112 Santana Garcia Fr 285 Palos Heights (Shepard) 17:36.88 5:52.3 124. 113 Joshua Beechler Fr 35 Bolingbrook (High School) 17:38.94 5:53.0 125. 114 Brennan Taylor So 439 Chicago (Lindblom) 17:39.36 5:53.1 126. Anthony Cisneros Sr 425 Chicago (Curie) 17:40.06 5:53.4 127. 115 Kendall Scott Jr 41 Bolingbrook (High School) 17:44.09 5:54.7 128. 116 Veymer Ramos Sr 27 Berwyn-Cicero (Morton) 17:45.05 5:55.0 130. 118 Christian Gambotz Jr 303 Palos Hills (Stagg) 17:45.96 5:55.3 131. 119 Jose Rios Jr 198 Oak Lawn (Community)		117.		Jack Weiland	Fr		- '		
119. 108 Brendan Geary Fr 459 Chicago (Marist) 17:24.63 5:48.2 120. 109 Luke Hortsman Jr 463 Chicago (Marist) 17:27.05 5:49.0 121. 110 Trinidad Arteaga Sr 203 Oak Lawn (Community) 17:30.28 5:50.1 122. 111 Matthew Zuber Jr 235 Oak Park (Fenwick) 17:35.35 5:51.8 123. 112 Santana Garcia Fr 285 Palos Heights (Shepard) 17:36.88 5:52.3 124. 113 Joshua Beechler Fr 35 Bolingbrook (High School) 17:38.94 5:53.0 125. 114 Brennan Taylor So 439 Chicago (Lindblom) 17:39.36 5:53.1 126. Anthony Cisneros Sr 425 Chicago (Curie) 17:40.06 5:53.4 127. 115 Kendall Scott Jr 41 Bolingbrook (High School) 17:44.09 5:54.7 128. 116 Veymer Ramos Sr 27 Berwyn-Cicero (Morton) 17:44.50 5:54.8 129. 117 Matt Pierce Sr 297 Palos Heights (Shepard) 17:45.05 5:55.0 130. 118 Christian Gambotz Jr 303 Palos Hills (Stagg) 17:45.96 5:55.3 131. 119 Jose Rios Jr 198 Oak Lawn (Community) 17:47.51 5:55.8 132. Louie Leahy Fr 223 Oak Lawn (Richards) 17:57.30 5:59.1 133. 120 Gavin Hampton So 199 Oak Lawn (Community) 18:04.64 6:01.5		118.	107	Connor Wasick					
120. 109 Luke Hortsman Jr 463 Chicago (Marist) 17:27.05 5:49.0 121. 110 Trinidad Arteaga Sr 203 Oak Lawn (Community) 17:30.28 5:50.1 122. 111 Matthew Zuber Jr 235 Oak Park (Fenwick) 17:35.35 5:51.8 123. 112 Santana Garcia Fr 285 Palos Heights (Shepard) 17:36.88 5:52.3 124. 113 Joshua Beechler Fr 35 Bolingbrook (High School) 17:38.94 5:53.0 125. 114 Brennan Taylor So 439 Chicago (Lindblom) 17:39.36 5:53.1 126. Anthony Cisneros Sr 425 Chicago (Curie) 17:40.06 5:53.4 127. 115 Kendall Scott Jr 41 Bolingbrook (High School) 17:44.09 5:54.7 128. 116 Veymer Ramos Sr 27 Berwyn-Cicero (Morton) 17:44.50 5:54.8 129. 117 Matt Pierce Sr 297 Palos Heights (Shepard) 17:45.05 5:55.0 130. 118 Christian Gambotz Jr 303 Palos Hills (Stagg) 17:45.96 5:55.3 131. 119 Jose Rios Jr 198 Oak Lawn (Community) 17:47.51 5:55.8 132. Louie Leahy Fr 223 Oak Lawn (Richards) 17:57.30 5:59.1 133. 120 Gavin Hampton So 199 Oak Lawn (Community) 18:04.64 6:01.5		119.	108	Brendan Geary	Fr				
121. 110 Trinidad Arteaga Sr 203 Oak Lawn (Community) 17:30.28 5:50.1 122. 111 Matthew Zuber Jr 235 Oak Park (Fenwick) 17:35.35 5:51.8 123. 112 Santana Garcia Fr 285 Palos Heights (Shepard) 17:36.88 5:52.3 124. 113 Joshua Beechler Fr 35 Bolingbrook (High School) 17:38.94 5:53.0 125. 114 Brennan Taylor So 439 Chicago (Lindblom) 17:39.36 5:53.1 126. Anthony Cisneros Sr 425 Chicago (Curie) 17:40.06 5:53.4 127. 115 Kendall Scott Jr 41 Bolingbrook (High School) 17:44.09 5:54.7 128. 116 Veymer Ramos Sr 27 Berwyn-Cicero (Morton) 17:44.50 5:54.8 129. 117 Matt Pierce Sr 297 Palos Heights (Shepard) 17:45.05 5:55.0 130. 118 Christian Gambotz Jr 303 Palos Hills (Stagg) 17:45.96 5:55.3 131. 119 Jose Rios Jr 198 Oak Lawn (Community) 17:47.51 5:55.8 132. Louie Leahy Fr 223 Oak Lawn (Richards) 17:57.30 5:59.1 133. 120 Gavin Hampton So 199 Oak Lawn (Community) 18:04.64 6:01.5									
122. 111 Matthew Zuber Jr 235 Oak Park (Fenwick) 17:35.35 5:51.8 123. 112 Santana Garcia Fr 285 Palos Heights (Shepard) 17:36.88 5:52.3 124. 113 Joshua Beechler Fr 35 Bolingbrook (High School) 17:38.94 5:53.0 125. 114 Brennan Taylor So 439 Chicago (Lindblom) 17:39.36 5:53.1 126. Anthony Cisneros Sr 425 Chicago (Curie) 17:40.06 5:53.4 127. 115 Kendall Scott Jr 41 Bolingbrook (High School) 17:44.09 5:54.7 128. 116 Veymer Ramos Sr 27 Berwyn-Cicero (Morton) 17:44.50 5:54.8 129. 117 Matt Pierce Sr 297 Palos Heights (Shepard) 17:45.05 5:55.0 130. 118 Christian Gambotz Jr 303 Palos Hills (Stagg) 17:45.96 5:55.3 131. 119 Jose Rios Jr 198 Oak Lawn (Community) 17:47.51 5:55.8 132. Louie Leahy Fr 223 Oak Lawn (Richards) 17:57.30 5:59.1 133. 120 Gavin Hampton So 199 Oak Lawn (Community) 18:04.64 6:01.5									
123. 112 Santana Garcia Fr 285 Palos Heights (Shepard) 17:36.88 5:52.3 124. 113 Joshua Beechler Fr 35 Bolingbrook (High School) 17:38.94 5:53.0 125. 114 Brennan Taylor So 439 Chicago (Lindblom) 17:39.36 5:53.1 126. Anthony Cisneros Sr 425 Chicago (Curie) 17:40.06 5:53.4 127. 115 Kendall Scott Jr 41 Bolingbrook (High School) 17:44.09 5:54.7 128. 116 Veymer Ramos Sr 27 Berwyn-Cicero (Morton) 17:44.50 5:54.8 129. 117 Matt Pierce Sr 297 Palos Heights (Shepard) 17:45.05 5:55.0 130. 118 Christian Gambotz Jr 303 Palos Hills (Stagg) 17:45.96 5:55.3 131. 119 Jose Rios Jr 198 Oak Lawn (Community) 17:47.51 5:55.8 132. Louie Leahy Fr 223 Oak Lawn (Richards) 17:57.30 5:59.1 133. 120 Gavin Hampton So 199 Oak Lawn (Community) 18:04.64 6:01.5					Jr				
124. 113 Joshua Beechler Fr 35 Bolingbrook (High School) 17:38.94 5:53.0 125. 114 Brennan Taylor So 439 Chicago (Lindblom) 17:39.36 5:53.1 126. Anthony Cisneros Sr 425 Chicago (Curie) 17:40.06 5:53.4 127. 115 Kendall Scott Jr 41 Bolingbrook (High School) 17:44.09 5:54.7 128. 116 Veymer Ramos Sr 27 Berwyn-Cicero (Morton) 17:44.50 5:54.8 129. 117 Matt Pierce Sr 297 Palos Heights (Shepard) 17:45.05 5:55.0 130. 118 Christian Gambotz Jr 303 Palos Hills (Stagg) 17:45.96 5:55.3 131. 119 Jose Rios Jr 198 Oak Lawn (Community) 17:47.51 5:55.8 132. Louie Leahy Fr 223 Oak Lawn (Richards) 17:57.30 5:59.1 133. 120 Gavin Hampton So 199 Oak Lawn (Community) 18:04.64 6:01.5									
125. 114 Brennan Taylor So 439 Chicago (Lindblom) 17:39.36 5:53.1 126. Anthony Cisneros Sr 425 Chicago (Curie) 17:40.06 5:53.4 127. 115 Kendall Scott Jr 41 Bolingbrook (High School) 17:44.09 5:54.7 128. 116 Veymer Ramos Sr 27 Berwyn-Cicero (Morton) 17:44.50 5:54.8 129. 117 Matt Pierce Sr 297 Palos Heights (Shepard) 17:45.05 5:55.0 130. 118 Christian Gambotz Jr 303 Palos Hills (Stagg) 17:45.96 5:55.3 131. 119 Jose Rios Jr 198 Oak Lawn (Community) 17:47.51 5:55.8 132. Louie Leahy Fr 223 Oak Lawn (Richards) 17:57.30 5:59.1 133. 120 Gavin Hampton So 199 Oak Lawn (Community) 18:04.64 6:01.5					Fr				
126. Anthony Cisneros Sr 425 Chicago (Curie) 17:40.06 5:53.4 127. 115 Kendall Scott Jr 41 Bolingbrook (High School) 17:44.09 5:54.7 128. 116 Veymer Ramos Sr 27 Berwyn-Cicero (Morton) 17:44.50 5:54.8 129. 117 Matt Pierce Sr 297 Palos Heights (Shepard) 17:45.05 5:55.0 130. 118 Christian Gambotz Jr 303 Palos Hills (Stagg) 17:45.96 5:55.3 131. 119 Jose Rios Jr 198 Oak Lawn (Community) 17:47.51 5:55.8 132. Louie Leahy Fr 223 Oak Lawn (Richards) 17:57.30 5:59.1 133. 120 Gavin Hampton So 199 Oak Lawn (Community) 18:04.64 6:01.5									
127. 115 Kendall Scott Jr 41 Bolingbrook (High School) 17:44.09 5:54.7 128. 116 Veymer Ramos Sr 27 Berwyn-Cicero (Morton) 17:44.50 5:54.8 129. 117 Matt Pierce Sr 297 Palos Heights (Shepard) 17:45.05 5:55.0 130. 118 Christian Gambotz Jr 303 Palos Hills (Stagg) 17:45.96 5:55.3 131. 119 Jose Rios Jr 198 Oak Lawn (Community) 17:47.51 5:55.8 132. Louie Leahy Fr 223 Oak Lawn (Richards) 17:57.30 5:59.1 133. 120 Gavin Hampton So 199 Oak Lawn (Community) 18:04.64 6:01.5					Sr				
128. 116 Veymer Ramos Sr 27 Berwyn-Cicero (Morton) 17:44.50 5:54.8 129. 117 Matt Pierce Sr 297 Palos Heights (Shepard) 17:45.05 5:55.0 130. 118 Christian Gambotz Jr 303 Palos Hills (Stagg) 17:45.96 5:55.3 131. 119 Jose Rios Jr 198 Oak Lawn (Community) 17:47.51 5:55.8 132. Louie Leahy Fr 223 Oak Lawn (Richards) 17:57.30 5:59.1 133. 120 Gavin Hampton So 199 Oak Lawn (Community) 18:04.64 6:01.5		127.	115	Kendall Scott					
129. 117 Matt Pierce Sr 297 Palos Heights (Shepard) 17:45.05 5:55.0 130. 118 Christian Gambotz Jr 303 Palos Hills (Stagg) 17:45.96 5:55.3 131. 119 Jose Rios Jr 198 Oak Lawn (Community) 17:47.51 5:55.8 132. Louie Leahy Fr 223 Oak Lawn (Richards) 17:57.30 5:59.1 133. 120 Gavin Hampton So 199 Oak Lawn (Community) 18:04.64 6:01.5									
130. 118 Christian Gambotz Jr 303 Palos Hills (Stagg) 17:45.96 5:55.3 131. 119 Jose Rios Jr 198 Oak Lawn (Community) 17:47.51 5:55.8 132. Louie Leahy Fr 223 Oak Lawn (Richards) 17:57.30 5:59.1 133. 120 Gavin Hampton So 199 Oak Lawn (Community) 18:04.64 6:01.5									
131. 119 Jose Rios Jr 198 Oak Lawn (Community) 17:47.51 5:55.8 132. Louie Leahy Fr 223 Oak Lawn (Richards) 17:57.30 5:59.1 133. 120 Gavin Hampton So 199 Oak Lawn (Community) 18:04.64 6:01.5									
132. Louie Leahy Fr 223 Oak Lawn (Richards) 17:57.30 5:59.1 133. 120 Gavin Hampton So 199 Oak Lawn (Community) 18:04.64 6:01.5									
133. 120 Gavin Hampton So 199 Oak Lawn (Community) 18:04.64 6:01.5									
135. 122 Brian Medina So 64 Burbank (Reavis) 18:00 12 6:02 0		135.	122	Brian Medina					
136. 123 Luisse Iringan So 311 Palos Hills (Stagg) 18:09.48 6:03.2		136.	123	Luisse Iringan					
137. Cesar Ruiz Sr 426 Chicago (Curie) 18:40.49 6:13.5		137.		Cesar Ruiz					
138. 124 Robert Chapman Sr 441 Chicago (Lindblom) 19:44.54 6:34.8					Sr	441	Chicago (Lindhlom)	10.40.43	
139. 125 Josh Roberts So 438 Chicago (Lindblom) 19.44.34 6:34.8		139.	125	Josh Roberts	So.	438	Chicago (Lindhlom)	20.44.24	
140. 126 Makhi Carr So 437 Chicago (Lindblom) 20:08.60 6:42.9		140.	126	Makhi Carr	So	437	Chicago (Lindhlom)	70.07.30	
139. 125 Josh Roberts So 438 Chicago (Lindblom) 20:07.98 6:42.7 140. 126 Makhi Carr So 437 Chicago (Lindblom) 20:08.60 6:42.9									. 2.,,

Copyright (c) 2018, John R. O'Hara, All Rights Reserved

No part of this publication may be reproduced, distributed, transmitted or modified in any form or by any means including photocopying, recording, or other electronic, mechanical or digital method, without the prior written permission of the publisher and copyright holder. Please respect the privacy rights of the athletes, coaches, and teams listed above.



NEWS AND NOTES


IHSA State Meet Saturday, Nov 3, 2018 54 degrees, partly sunny, calm

Well, we definitely did not have a good day at state this year. We placed further back than we have in the last 10 years. It was the most disappointing state meet since we had such high goals this season and I really thought we had a good chance to achieve those goals. Yes, had we run: 10 faster than PCI, we would have taken 2nd place. We made some mistakes for sure. The obvious one was our opening. I've never been to a state meet before and felt like the race was over in the first :45 seconds. That happened in this one. You can run from behind if you are prepared for it, but mostly I saw that we had a race plan and we were literally running the opposite of the race plan. That just indicated to me that we weren't ready to go. We talked about monitoring the field and making sure we were in the top 35-50 for our opening. Instead, we opened in dead last place. At the 800, we didn't have a single guy in the top 100 and had about 500 team points at that point. You can't place in the top 3 in these positions with that opening. The problem wasn't just the opening 800, but it was also what we did from 800 to mile. The pace slowed considerably and we were already behind, so I am a little confused by that response. We really didn't move up. This same thing occurred in 2014 when we were caught on the inside on the turn. We didn't have a guy in the top 100 at the 800, but they hammered from 800 to 1.5 and had taken over the lead with our first guy in 20th and a :10 split at that point. We didn't quite have that response this year. At the mile mark, we were in 23th place with 467 points. From the mile to the 2 mile, we did some moving. We moved up 93 places from the mile to the 2 mile. Then we stopped moving. Ismail kept moving at this point and Will Giblin ran down five more people, but the rest of us lost positions. Even with Ismail and Will, we ended up losing five team points from the 2 mile to the 3 mile. Had we kept progressing we would have found our way to the top 8. I am guessing at this point we saw bad 2 mile splits and then stopped really fighting for positions. Regardless, I am at fault here. You were not prepared to run the race we hoped for and that is my fault. When you do everything I ask of you and it doesn't work out then I am to blame. As I said on Saturday, I will work my butt off to make sure that never happens again. There are some things to learn from this experience. 1. We can't be passive and expect our goals to come to us. We were passive from the first step of the race. It doesn't mean next year we go out in 2:00. It does mean that we need to be aggressive racers. 2. We don't have to build up state bigger than it is. All we had to do was be ourselves. So many teams ran poorly, even the state champs ran below average. All we had to do was be ourselves and be ready for a big effort. 3. It is really important to be adaptable. Our goals never work out exactly as we expect. We need to be ready to adapt to various situations. GPS. Part of the risk in trying is that you can fall short. That is something we all embrace from the start of practice in June. That's the beauty of it: it's an uncertainty. But we are far better off for having tried. We learn about ourselves, we challenge ourselves, we test our limits and we grow together as people. Thank you for this journey. You've inspired me so much. Now let's take that character and express it when we go compete at NXR. I want to see fearless hunger! TIDBITS: >>Turn in gear to Coach McGuire's room. >>Awards Nights: Tuesday, Nov. 20th , 6:00PAC WHAT'S NEXT: Awards Night. Craft Fair. Sunday, Nov 18th at 3:45 in the Grill Area. Polar Bear! A lot of work! Results: 1. WWS—116 2. Hersey—156 3. Neuqua Valley—159 4. York—185 5. SCE—187 6. GW—217 7. O'Fallon—264 8. DGN-315 16. Sandburg-379

69. W Giblin 2:17(119)—2:34/4:51(104)—7:22—2:36/5:10/10:01(74)—12:36—2:35/5:10	15:11
79. B Giblin 2:17(120)—2:34/4:51(103)—7:22—2:35/5:09/10:00 (71)—12:362:38/5:14	
91. Tineh 2:20 (150)—2:38/4:58 (152)—7:31—2:38/5:10/10:09(115)—12:45—2:33/5	:09 15:18
105. Rodriguez2:15(100)—2:35/4:50 (97)—7:24—2:40/5:14/10:04(85)—12:42—2:41/5:19	15:23
145. Walter 2:20 (150)—2:35/4:55 (144)—7:31—2:43/5:19/10:14(138)—12:59—1:42/5	:27 15:41
161. Lehnhardt 2:22(168)—2:36/4:58(158)—7:36—2:45/5:23/10:21(160)?—5:28	15:49
188. Calderon 2:22(168)—2:37/4:59(163)—7:35—2:48/5:24/10:23(165)—2:49/13:12—2:5	52/5:41 16:04

Boys Cross Country Class 3A State Final Results — 2018-19

* Last updated at 2:32 pm on Saturday, November 3, 2018



Team Results

1	Wheaton (W. Warrenville S	116	6	10	11 .	44	45	53	118
2	Arlington Heights (Hersey	156	1	15	22	42	76	149	163
3	Naperville (Neuqua Valley	159	14	16	20	40	69	87	135
4	Elmhurst (York)	185	7	21	32	47	78	134	150
5	St. Charles (East)	187	17	18	29	50	73	74	89
6	Glen Ellyn (Glenbard West	217	4	5	52	62	94	112	130
7	O'Fallon (H.S.)	264	30	34	49	63	88	115	152
8	Downers Grove (North)	315	3	43	55	95	119	129	156
9	Barrington	318	37	39	68	75	99	101	136
10	Oswego (East)	319	31	58	59	79	92	98	160
11	Hinsdale (Central)	325	23	38	57	90	117	138	154
12	Winnetka (New Trier)	347	46	48	83	84	86	103	104
13	Park Ridge (Maine South)	361	2	33	77	124	125	139	148
14	Downers Grove (South)	369	19	60	91	97	102	131	145
15	Naperville (North)	374	24	41	51	116	142	144	167
16	Orland Park (Sandburg)	379	54	61	70	81	113	128	153
17	Huntley	391	12	28	66	123	162	166	173
18	Rolling Meadows	395	8	56	107	110	114	141	159
19	Mundelein (H.S.)	409	9	67	105	108	120	127	151
20	Edwardsville (H.S.)	418	13	25	100	122	158	161	168
21	LaGrange (Lyons)	424	27	80	82	109	126	146	175
22	Minooka	439	64	71	72	111	121	143	155
23	Lake Zurich	457	26	35	85	140	171	172	174
24	Lockport (Twp.)	463	36	65	93	132	137	157	165
25	Normal (University)	646	96	106	133	147	164	169	170

Individual Results

•						
1 .	1	2117	Josh Methner	Arlington Heights (Hersey	14:11.50 4:44/M JR	
2	2	2392	Tommy Brady	Park Ridge (Maine South)	14:17.36 4:46/M SR	
3		2501	Sam Rivera	Chicago (Whitney Young)	14:24.86 4:48/M SR	
4	3	2146	Jack Roberts	Downers Grove (North)	14:29.88 4:50/M SR	
5	4	2194	Rory Cavan	Glen Ellyn (Glenbard West	14:29.98 4:50/M SR	
6	5	2203	Stephen Moody	Glen Ellyn (Glenbard West	14:30.47 4:50/M SR	
7		2513	Charlie Wetzel	Normal (Community West)	14:30.81 4:50/M JR	
8	6	2435	William Hauenstein	Wheaton (W. Warrenville S	14:30.83 4:50/M JR	
9	7	2185	Ethan Kern	Elmhurst (York)	14:32.46 4:51/M JR	
10		2494	Tyler Cushing	Bolingbrook	14:34.82 4:51/M JR	
11	8	2408	Eddie Lennon	Rolling Meadows	14:38.27 4:53/M SR	
12	9	2293	Dillon Blake	Mundelein (H.S.)	14:38.49 4:53/M JR	
13	10	2439	Scott Maison	Wheaton (W. Warrenville S	14:40.53 4:53/M SR	
14		2503	Brett Gardner	Frankfort (Lincoln-Way Ea	14:42.34 4:54/M JR	
15	11	2436	Jacob Kluckhohn	Wheaton (W. Warrenville S	14:43.81 4:54/M JR	
16		2516	Christian Knowlton	Plainfield (South)	14:44.49 4:55/M SR	
17	12	2224	Ian Geisler	Huntley	14:44.80 4:55/M JR	
18	13	2170	Max Hartmann	Edwardsville (H.S.)	14:45.25 4:55/M SR	
19	14	2315	Michael Madiol	Naperville (Neuqua Valley	14:45.86 4:55/M SR	
20	15	2122	Max Svienty	Arlington Heights (Hersey	14:46.09 4:55/M JR	
21	16	2313	Chris Keeley	Naperville (Neuqua Valley	14:47.83 4:56/M SR	
22		2506	Ryan Kredell	Geneva	14:48.33 4:56/M SR	
23		2514	Richard Jacobo	Palatine (H.S.)	14:49.28 4:56/M JR	
24	17 ,	2424	Bennett Melone	St. Charles (East)	14:50.33 4:57/M SR	
25		2493	Guillermo Ibarra	Berwyn-Cicero (Morton)	14:50.48 4:57/M JR	
26	18	2421	Aidan King	St. Charles (East)	14:50.57 4:57/M JR	

	4.4			Dayman Carry (Carry)	44.50 73	4.57 /M CD
27	19	2161	Eddie Siuda	Downers Grove (South)		4:57/M SR
28	20	2307	Nicolas Dovalovsky	Naperville (Neuqua Valley		
29		2500	Charlie Nevins	Chicago (Whitney Young)	14:51.92	4:57/M SR
30	21	2184	Colin Hill	Elmhurst (York)	14:53.62	4:58/M SO
31		2518	Timmy Wade	Plainfield (South)	14:54.94	4:58/M SR
32	22	2111	Ryan Buch ·	Arlington Heights (Hersey	14:55.78	4:58/M SR
33	23	2210	Matt Kusak	Hinsdale (Central)		4:58/M SR
34	24	2320	Jake Allen	Naperville (North)		4:59/M JR
35		2502	Max Peterson	Evanston (Twp.)		4:59/M JR
36	25	2176	Roland Prenzler	Edwardsville (H.S.)		4:59/M SR
37	26	2254	Jack Gilboy	Lake Zurich		4:59/M SO
38	27	2239	Jack Glibby Jack Ehlert			•
				LaGrange (Lyons)		4:59/M JR
39	28	2223	Jadon Conroy	Huntley		4:59/M SR
40	29 .	2429	Micah Wilson	St. Charles (East)		5:00/M FR
41	30	2360	Will VanAlstine	O'Fallon (H.S.)		5:00/M SR
42	31	2385	Luke Wentz	Oswego (East)	14:59.51	5:00/M JR
43	32	2186	Daniel Klysh	Elmhurst (York)		5:00/M JR
44	33	2401	Joey Kasch	Park Ridge (Maine South)	14:59.80	5:00/M JR
45	34	2358	William Ray	O'Fallon (H.S.)	14:59.91	5:00/M JR
46	35	2259	Jake Myers	Lake Zurich	15:00.29	5:00/M SO
47	36 ·	2276	Marc Schelli	Lockport (Twp.)		5:00/M SR
48	37	2128	Patrick Furlong	Barrington		5:00/M JR
49	38	2214	Piyush Mekla	Hinsdale (Central)		5:00/M SO
50	39	2137	Greg VanHollen	Barrington		5:00/M SR
51	40	2316	Michael O'Connor	Naperville (Neuqua Valley		
52		2504	Ben Calusinski	Geneva (Neudua Valley		
53	41	2332				5:01/M SO
	42		Nick Trattner	Naperville (North)		5:01/M SR
54	•	2120	Colin Safford	Arlington Heights (Hersey		
55 56	42	2496	Julian Higueros	Chicago (Lane)		5:02/M SR
56	43	2144	Matt Moravec	Downers Grove (North)		5:02/M SR
57		2511	Andrew Englert	New Lenox (Lincoln-Way Ce		
58	44	2440	Sean Maison	Wheaton (W. Warrenville S		
59	45	2441	Jared Peaslee	Wheaton (W. Warrenville S	15:08.45	5:03/M JR
60	46	2448	Ford Baker	Winnetka (New Trier)	15:08.98	5:03/M SR
61	47	2188	Brian Pratt	Elmhurst (York)	15:09.02	5:03/M JR.
62	48	2451	Andrew Flynn	Winnetka (New Trier)	15:09.92	5:03/M SO
63	49	2348	Nick Edwards	O'Fallon (H.S.)		5:03/M SO
64	50	2422	Bob Liking	St. Charles (East)		5:03/M JR
65	51	2326	McLean Griffin	Naperville (North)		5:03/M SR
66	52	2204	Will O'Brien	Glen Ellyn (Glenbard West		
67	53	2444	Ethan Seng	Wheaton (W. Warrenville S		
68		2510	Thomas Shilgalis	Naperville (Central)		5:04/M SR
69	54	2367	Will Giblin	Orland Park (Sandburg)		5:04/M JR
70	55	2145	Trevor Murphy	Downers Grove (North)		
71	56	2404	Stephen Barretto	Rolling Meadows		5:04/M SR
7 <u>2</u>	57	2209	Alec Hill			5:04/M SO
73	58 ·			Hinsdale (Central)		5:04/M SR
73 74	56	2376 2520	Herbie Alvarez	Oswego (East)		5:04/M JR
			Ryan Arnold	St. Charles (North)		5:04/M JR
75 76		2521	Connor Zydek	Wheaton (North)		5:04/M SR
76	59	2386	Brad Wiggins	Oswego (East)		5:04/M JR
77	60	2155	John Heneghan	Downers Grove (South)		5:04/M JR
78		2509	Will Gordon	Libertyville		5:04/M JR
79	61	2366	Ben Giblin	Orland Park (Sandburg)	15:14.11	5:05/M JR
80		2491	Jesus Nava	Aurora (East)		5:05/M SR
81	62	2195	Pierce Cousins	Glen Ellyn (Glenbard West	15:15.41	5:05/M SO
82	63	2352	Brenden Krell	O'Fallon (H.S.)		5:05/M SR
83	. 64	2284	Jordan Freese	Minooka		5:05/M SR
84	65	2275	Donovan Paske	Lockport (Twp.)		5:05/M SR
85	66	2230	Jeremy Roe	Huntley		5:05/M SR
86		2492	Wes Beitler			5:05/M JR
87	67	2304	Robert St. Clair	Mundelein (H.S.)		5:06/M SR
88	68	2127	Joey Furlong	Barrington		5:06/M FR
89	,	2508	Jay Dworak	Joliet (Central)		
90	69	2312	Matt Jett		15.17.07	5:06/M SO
91	7 0			Naperville (Neuqua Valley		
aΤ	70	2374	Ismail Tineh	Orland Park (Sandburg)	15:18.09	5:06/M_SO

,				more boys oros	a country class on clate I mai Nesults	
	92	71	2291	Vincent Van Eck	Minooka	15:18.36 5:06/M SO
	93	72	2285	Jason Hoffman	Minooka	15:18.64 5:06/M JR
	94	73	2425	Charles Murphy	St. Charles (East)	15:18.98 5:06/M SR
	95		2505	Kellen Cesarone	Geneva	15:19.29 5:06/M SR
	96	74	2423	Zack Loomis	St. Charles (East)	15:20.31 5:07/M SO
	97	75	2125	Ben Deweerdt	Barrington	15:20.56 5:07/M SO
	98		2497	Thomas Leonard	Chicago (Marist)	15:20.62 5:07/M JR
	99	76	2116	Thomas McCarthy	Arlington Heights (Hersey	
	100	77	2402	Ian Spears	Park Ridge (Maine South)	15:20.83 5:07/M SR
	101	78	2187	Michael Moriarty	Elmhurst (York)	15:21.72 5:07/M JR
	102	79	2377	Nick Bozarth	Oswego (East)	15:22.04 5:07/M JR
	103		2495	Maxum Caesar	Cary (CGrove)	15:22.06 5:07/M JR
	104	80	2241	Owen Hays	LaGrange (Lyons)	15:22.66 5:07/M SO
	105	81	2371	Sam Rodriguez	Orland Park (Sandburg)	15:23.91 5:08/M JR
	106	82	2243	Sawyer Madell	LaGrange (Lyons)	15:24.04 5:08/M SO
	107		2498	Jacob Flynn	Chicago (St. Ignatius Col	
	108	83	2453	Joey Galindo	Winnetka (New Trier)	15:24.88 5:08/M SR
	109	84	2453 2458	Charlie Siebert	Winnetka (New Trier)	15:25.23 5:08/M SO
	110		2436 2489		Algonquin (Jacobs)	15:25.95 5:08/M SR
	111	85	2252	Zachary Albrecht Adam Cupples	Lake Zurich	15:26.48 5:09/M JR
	112			Charlie Forbes		15:27.02 5:09/M SR
		86	2452		Winnetka (New Trier)	
	113	87	2308	Nicholas Drechsler	Naperville (Neuqua Valley	
	114	88	2357	Jacob Ramirez	O'Fallon (H.S.)	15:27.59 5:09/M SR
	115	89		Luke Schildmeyer	St. Charles (East)	15:27.86 5:09/M SO
	116	90	2213	Carter McCarroll	Hinsdale (Central)	15:28.11 5:09/M JR
	117	91	2163	Canyon Stage	Downers Grove (South)	15:28.50 5:09/M JR
	118	92	2382	Maverick Lange	Oswego (East)	15:28.75 5:09/M JR
	119	93	2269	Jacob Hinchley	Lockport (Twp.)	15:29.20 5:10/M JR
	120	94	2205	Ian Repking	Glen Ellyn (Glenbard West	
	121	95	2140	Evan Cummins	Downers Grove (North)	15:30.70 5:10/M SO
	122		2523	Ivan Wescott	Yorkville (H.S.)	15:31.16 5:10/M SO
	123		2512	Jared Kreis	New Lenox (Lincoln-Way Ce	
	124		2519	Fiker Rosen	Quincy (Sr.)	15:31.76 5:10/M FR
	125	96	2347	Cooper Wilken	Normal (University)	15:32.74 5:11/M SR
	126	97	2157	John Norris	Downers Grove (South)	15:32.78 5:11/M JR
	127	98	2380	Nick Henz	Oswego (East)	15:33.02 5:11/M SO
	128	99	2132	Michael Hendrickson		15:33.38 5:11/M SR
	129	100	2179	Zach Walters	Edwardsville (H.S.)	15:33.59 5:11/M JR
	130	101	2135	James Lyon	Barrington	15:33.88 5:11/M SR
	131	102	2165	George Willer	Downers Grove (South)	15:34.53 5:11/M SR
	132	103	2449	Nick Falk	Winnetka (New Trier)	15:34.90 5:11/M FR
	133	104	2450	Jackson Flick	Winnetka (New Trier)	15:34.95 5:11/M JR
	134	105	2295	Dario Carrillo	Mundelein (H.S.)	15:36.06 5:12/M SR
	135		2522	Tyler Polak	Wheeling	15:36.50 5:12/M SR
	136	106	2342	Jackson McClure	Normal (University)	15:36.69 5:12/M SR
	137		2499	John Walls	Chicago (St. Ignatius Col	
	138	107	2414	Matt Schoessling	Rolling Meadows	15:38.59 5:13/M SR
	139	108	2292	Aidan Afonso	Mundelein (H.S.)	15:38.68 5:13/M SR
	140	109	2238	Drew Dilcher	LaGrange (Lyons)	15:38.87 5:13/M SR
	141	110	2409	Jack Martin	Rolling Meadows	15:39.57 5:13/M JR
	142		2490	Mark Lemke	Algonquin (Jacobs)	15:39.98 5:13/M SR
	143	111	2288	Dan Schalk	Minooka	15:40.05 5:13/M FR
	144	112	2198	William Hohe	Glen Ellyn (Glenbard West	15:40.41 5:13/M SO
	145	113	2375	Ben Walter	Orland Park (Sandburg)	15:41.23 5:14/M SR
	146	114	2411	Nate Orlyk	Rolling Meadows	15:45.14 5:15/M SR
	147	115	2361	Christopher Wichlac		15:45.50 5:15/M JR
	148	116	2330	Gabe Ryan	Naperville (North)	15:45.69 5:15/M FR
	149	117	2208		Hinsdale (Central)	15:46.02 5:15/M SR
	150		2517	James Sottosanto	Plainfield (South)	15:46.06 5:15/M SR
	151	118	2445	David Zeller	Wheaton (W. Warrenville S	
	152	119	2139	Michael Conkright	Downers Grove (North)	15:46.56 5:15/M SR
	153	120	2300	Matt Olorvida	Mundelein (H.S.)	15:46.95 5:15/M SR
	154	121	2282	Mark Dames	Minooka	15:47.01 5:16/M SR
	155	122	2174	Jack Pifer	Edwardsville (H.S.)	15:47.39 5:16/M JR
	156	123	2232	Chris Simek	Huntley	15:47.87 5:16/M SR

1/13/2018			· IHSA Boys Cros	ss Country Class 3A State Final Results	
157	124	2403	Austin Tauber	Park Ridge (Maine South)	15:48.21 5:16/M SR
158	125	2394	Adam Christopher	Park Ridge (Maine South)	15:48.61 5:16/M JR
159	126	2242	Jessie Lussier	LaGrange (Lyons)	15:48.64 5:16/M SR
160	127	2303	Carter Schorr	Mundelein (H.S.)	15:48.89 5:16/M JR
161	128	2368	Griffin Lehnhardt	Orland Park (Sandburg)	15:49.15 5:16/M SO
162	129	2148	Karan Shetty	Downers Grove (North)	15:49.35 5:16/M FR
163	130	2196	Bennett Fate	Glen Ellyn (Glenbard West	15:49.59 5:16/M SR
164	131	2153	Nick Dziedzic	Downers Grove (South)	15:50.65 5:17/M SR
165	132	2267	Ross Cronhom	Lockport (Twp.)	15:50.77 5:17/M JR
166		2507	Jason Polydoris	Highland Park	15:50.97 5:17/M SO
167	133	2334	Dane Alexander	Normal (University)	15:51.53 5:17/M SR
168	134	2180	Sam Ayers	Elmhurst (York)	15:52.14 5:17/M SO
169	135	2319	Spencer Teske	Naperville (Neuqua Valley	15:52.25 5:17/M SR
170	136	2124	Aayush Agarwal	Barrington	15:52.88 5:17/M SR
171	137	2271	Alexander Kistinger	Lockport (Twp.)	15:53.15 5:18/M SR
172		2515	Emmanuel Angomas	Plainfield (East)	15:55.11 5:18/M SR
173	138	2216	Will Ricker	Hinsdale (Central)	15:55.28 5:18/M SR
174	139	2398	Walter Glockner	Park Ridge (Maine South)	15:55.44 5:18/M JR
175	140	2251	Danny Burns	Lake Zurich	15:56.20 5:19/M FR
176	141	2410	CJ Miller	Rolling Meadows	15:56.25 5:19/M SR
177	142	2323	Chase Burrell	Naperville (North)	15:56.27 5:19/M SO
178	143	2287	Hunter Phillips	Minooka	15:57.26 5:19/M JR
179	144	2325	Ignacio Gamboa	Naperville (North)	15:57.26 5:19/M SR
180	145	2164	James Weigel	Downers Grove (South)	15:57.41 5:19/M SR
181	146	2237	Ryan Bonfiglio	LaGrange (Lyons)	15:57.56 5:19/M SR
182	147	2338	Alex Hess	Normal (University)	15:57.92 5:19/M JR
183	148	2393	Luke Burkum	Park Ridge (Maine South)	15:57.97 5:19/M JR
184	149	2123	Luis Vazquez	Arlington Heights (Hersey	15:58.40 5:19/M SO
185	150	2193	Will Yasdick	Elmhurst (York)	15:58.89 5:19/M JR
186	151	2305	Trevor Werner	Mundelein (H.S.)	16:03.26 5:21/M JR
187	152	2359	David Tady	O'Fallon (H.S.)	16:03.39 5:21/M JR
188	153	2363	Nico Calderon	Orland Park (Sandburg)	16:04.76 5:21/M SR
189	154	2221	Mike Ward	Hinsdale (Central)	16:05.10 5:22/M SR
190	155	2286	Seth Joder	Minooka	16:05.35 5:22/M SR
191	156	2151	Phillip Tipton	Downers Grove (North)	16:05.78 5:22/M SO
192	157	2268	Brendan Diamond	Lockport (Twp.)	16:07.53 5:22/M JR
193	158	2166	Todd Baxter	Edwardsville (H.S.)	16:09.00 5:23/M SR
194 195	159 160	2412 2387	Royce Piscitello	Rolling Meadows	16:15.27 5:25/M SR
	160		Lukas Wolf	Oswego (East)	16:15.87 5:25/M SR
196 197	161 163	2169	Henry Gruben	Edwardsville (H.S.)	16:15.92 5:25/M JR
198	162	2225	Shaaf Iqbal	Huntley	16:16.25 5:25/M SR
199	163 164	2114	Josh Harden	Arlington Heights (Hersey	16:17.71 5:26/M SR
200	165	2344 2274	Josh Nepomuceno	Normal (University)	16:19.64 5:26/M SR
201	166	2274 2228	Aidan Pajeau Jimmy Ozzauto	Lockport (Twp.)	16:19.66 5:26/M JR
202	167	2329	Tommy Paltzer	Huntley	16:20.08 5:27/M JR
203	168	2178	Xander Valdez	Naperville (North)	16:23.23 5:28/M SO
204	169	2340	Andy Kehias	Edwardsville (H.S.) Normal (University)	16:32.99 5:31/M JR
205	170	2346	Sean Supan	Normal (University)	16:50.93 5:37/M SO 16:56.14 5:39/M SR
206	171	2255	Sam Guinta	Lake Zurich	17:03.47 5:41/M SR
207	172	2263	Lukas Troutman	Lake Zurich	17:05.06 5:42/M SR
208	173	2226	Brice Klepfer	Huntley	17:14.86 5:45/M JR
209	174	2253	Caleb Engelmann	Lake Zurich	17:20.00 5:47/M JR
210	175	2248	Jocqael Thorpe	LaGrange (Lyons)	18:01.83 6:00/M SO
				ange (Lyons)	10.01.03 0.00/N 30